

Contents

02	Corporate Profile
03	Corporate Structure and Corporate Information
04	Mission Statement
05	Chairman's Statement
06	Board of Directors
10	Senior Management
11	Operating and Financial Review
14	Financial Summary
16	Significant Events of 2022

Financial Report

- **17** Directors' Statement Independent Auditor's Report 19 Consolidated Statement of Financial Position 24 25 Statement of Financial Position 26 Consolidated Income Statement Consolidated Statement of Comprehensive Income 27 28 Statements of Changes in Equity 29 Consolidated Statement of Cash Flows Notes to the Financial Statements 30
- Supplementary Information in Compliance With SGX-ST
 Corporate Governance Report
 Sustainability Report
 Statistics of Shareholdings
 Notice of Annual General Meeting
 Disclosure of Information on Directors Seeking Re-Election
 Proxy Form

Corporate Profile

LHT Holdings Limited has been in the timber industry for over 40 years. Since establishment in 1977, LHT has grown into one of the largest manufacturers of high quality wooden pallets, boxes and crates in Singapore, with facilities occupying 46,275 sqm of land in Singapore. LHT was listed on the Main Board of the Singapore Exchange Securities Trading Limited ("SGX-ST") on 26 July 1999. LHT's staff strength now stands at 107 employees in Singapore and a total of 245 employees in the Group as at end February 2023.

With its commitment to improving the environment and highly automated machinery, LHT was selected by the Ministry of the Environment as a participant for its "Clean and Green Week" annually. This gave LHT a tremendous opportunity to showcase its advanced techniques, product applications, as well as its Technical Wood®, wooden pallet and case and wood waste recycling plant to a diverse range of stakeholders, including the staff of the statutory board, potential business partners and the public at large.

ISO Certifications

1997 Awarded ISO 9001 certification on the quality management system

Awarded ISO 14001 certification on its
environmental management system highlighting
LHT's commitment towards environmental
excellence

LHT's commitment to excellence and a greener environment has been recognised with the receipt of many important awards and certifications. LHT has been presented with the SEC-Senoko Power Green Innovation Award (2005), Sustainability Award by the Singapore Business Federation in 2012, 3R Packaging Award 2013 co-hosted by Singapore Packaging Agreement and National Environment Agency, SMF Business Model Innovation Award by the Singapore Manufacturing Federation and SSWG Merit Award by the Singapore Police Force in 2014 and the Company's Technical Wood® and Greenflo® products have also been granted Green Label Scheme by the Singapore Environment Council.

The Company has been a multiple recipient of the Enterprise 50 Award (1995 and 1996) and received the 27th International Trophy for Quality by the Trade Leader's Club based in Madrid, Spain (1998). In 2002, LHT has also received the 21st Century, Global Triumphant Product Golden Rim Award from the Medium Business Development Association of China in recognition of its contribution to the industry.

More recently, the Company has been awarded the Business Eminence Awards by Dun & Bradstreet in 2022 and Asia's Best Sustainability Awards – SME category – Bronze by CSR works.

As part of LHT's commitment to protecting the Earth's precious timber resources and reducing waste, LHT established Singapore's first wood waste recycling plant equipped with a highly automated German system to produce a series of Technical Wood® products. The advanced technology allows products to be made with greater consistency in colour and texture and to a higher density. These products undergo a strict process of treatment and drying to prevent wood cracking, mould and insect attacks and are ideally suited to furniture, flooring, building material and heavy-duty industrial applications.



Corporate Structure and Corporate Information

BOARD OF DIRECTORS

Yap Mui Kee Managing Director Tan Kim Sing - Executive Director Billy Neo Kian Wee - Executive Director

Tan Kok Hiang Non-Executive Lead Independent Director Low Peng Kit Non-Executive Independent Director Wu Chiaw Ching Non-Executive Independent Director Li Suet Man Non-Executive Independent Director Sally Yap Mei Yen - Alternate Director to Yap Mui Kee and Corporate Secretary

COMPANY SECRETARY

Sally Yap Mei Yen, FCS; FCG; FCCA; FCA (Singapore); CPA (Australia); ACMA; CGMA; MBA

AUDIT AND RISK COMMITTEE

Tan Kok Hiang - Chairman Low Peng Kit Wu Chiaw Ching Li Suet Man

NOMINATING COMMITTEE

Low Peng Kit - Chairman Tan Kok Hiang Wu Chiaw Ching Li Suet Man

REMUNERATION COMMITTEE

Tan Kok Hiang – Chairman Low Peng Kit Wu Chiaw Ching Li Suet Man

REGISTERED OFFICE

27 Sungei Kadut Street 1 Singapore 729335

Tel: (65) 6269 7890 | Fax: (65) 6367 4907

EMAILS

enquiry@lht.com.sg ir@lht.com.sg (for investor relations matters) sr@lht.com.sg (for sustainability report matters)

STOCK DATA

SGX Code: BEI

WEBSITES

http://www.technicalwood.com.sg http://www.ecrpallet.com http://www.ippcpallet.com http://www.greenflo.com http://www.gpac.com.sg http://www.woodybiofuel.com

SHARE REGISTRAR

http://www.lht.com.sg

B.A.C.S. Private Limited 77 Robinson Road #06-03 Robinson 77 Singapore 068896

Tel: (65) 6593 4848 | Fax: (65) 6593 4847

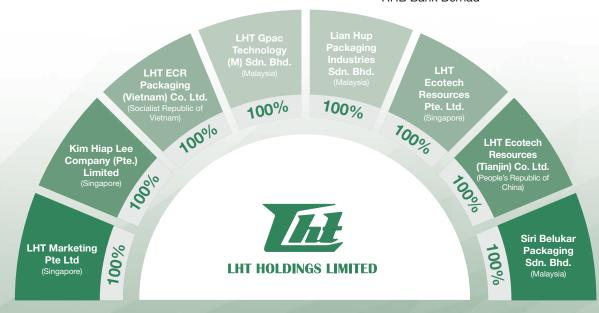
AUDITORS

BDO LLP

Public Accountants and **Chartered Accountants** 600 North Bridge Road #23-01 Parkview Square Singapore 188788 Partner: Mr Aw Vern Chun Philip (Appointed from the financial year ended 31 December 2021)

PRINCIPAL BANKERS

Bank of China CIMB Bank Berhad DBS Bank Ltd Malayan Banking Berhad United Overseas Bank Ltd Bank of Investment and Development of Vietnam RHB Bank Berhad



Mission Statement

We aspire to lead in the management of total packaging support to our customers in every aspect of their supply chains across their regional operations with the state-of-the-art technology, excellent services, and competitive pricing.

WE ACHIEVE OUR MISSION THROUGH:

Leading-edge Technology

We constantly search and acquire, whenever financially and operationally expedient, the latest technology in packaging.

Innovative Products

We build and sustain an in-house research and development capability in developing innovative products that meet the changing needs and preferences of customers for packaging.

Advance Process Management

We strive for excellence in managing all internal processes for increased productivity and all external processes for customer satisfaction with advanced process management techniques and methodologies.

Harmonious Environment with Good Network Building

We create and sustain a conducive working environment for our people while responding to the global call for environmentally friendly packaging products. We also continue building extensive marketing and distribution channels.

People Power

We unite and look to our people as a driving force for the company's growth.



Chairman's Statement



"The Group will continue to enhance its competitiveness and innovation by maintaining product quality, prompt delivery, cost control measures and improvements in productivity."

Dear Shareholders,

On behalf of the Board of Directors, I am pleased to present the Annual Report and audited Financial Statements of LHT Group for Financial Year 2022.

REVIEW OF PERFORMANCE

For the Financial Year 2022 ("FY2022"), the Group registered revenue of \$35.53 million, a 1.3% decrease from \$35.99 million in FY2021. Revenue from pallet and packaging products decreased by 4.4% to \$27.29 million (FY2021: \$28.56 million), mainly due to increased competition from overseas suppliers as movement controls eased after the pandemic. Revenue from trading in timber-related products decreased by 43.2% to \$0.83 million (FY2021: \$1.46 million) due to lower demand in timber in the year. Revenue from Technical Wood® and related products increased by 125.0% to \$2.25 million (FY2021: \$1.00 million) mainly due to increase in woodchips demand. Revenue from pallet rental services increased by 3.6% to \$5.16 million (FY2021: \$4.98 million) due to increase in demand in the logistics market.

Notwithstanding the lower revenue, the Group managed to achieve a higher gross profit of \$14.15 million, a 2.5% increase from \$13.80 million in FY2021 due to better product mix. Correspondingly, the Group's net profit after tax increased 27.2% to \$5.60 million in FY2022 from \$4.40 million in FY2021.

The Group's achievements depend largely on its core business of manufacturing and sale of pallets and packaging cases. The ability to increase market share while maintaining profit margin is key to the business.

The Board recommends a first and final one-tier exempt dividend of \$0.05 (five cents) per ordinary share with respect to the Financial Year ended 31 December 2022.

OUTLOOK

Economic conditions remain uncertain as it grapples with high inflation, high interest rates and supply chain disruptions even as we gradually recover from the Covid-19 pandemic. Under such challenging conditions and uncertain business environment, the Group will remain vigilant and prudent and continue to focus on its core business as well as cost management.

Apart from intensifying its marketing efforts, it will review and further streamline its production processes and operations, and continue to keep up its marketing efforts. The Group will also continue to keep enhancing its competitiveness by maintaining product quality, prompt delivery, cost controls and improvements in productivity. The Group is confident that these efforts will enable it to stay competitive.

ACKNOWLEDGEMENT

On behalf of the Board of Directors, I would like to thank all our customers, shareholders, bankers and business associates for their continuous support as well as the management and staff for their dedication over the years.



Ms Yap Mui Kee
Managing Director
Age: 61

Ms Yap Mui Kee has been the Executive Director of the Company since 2 January 1988. She was appointed as the Acting Managing Director on 26 February 2016 and re-designated as the Chairman, Managing Director, and CEO on 10 February 2017. She oversees the sales and marketing functions of the Group for more than 35 years and is responsible for exploring new markets for the Company and aligning the Company's research and development efforts for new products based on the market needs. Ms Yap plays an active role in the Group's ECR (Efficient Consumer Response) pallet rental business in Singapore and Malaysia; and oversees the development of the Group's RFID (Radio Frequency Identification) ECR Pallet Tracking System. She holds a Diploma in Sales and Marketing from the Marketing Institute of Singapore. She was awarded the certificate for the Operation Management Innovation (OMNI) Programme conducted by A*Star in 2011. She is a member of the Singapore Institute of Directors; an executive committee member of the Waste Management Recycling Association of Singapore and the Council member and Chairperson (2022 to 2024) of the sub-committee, the Packaging Council of Singapore Manufacturer Federation. She is also the 22nd term President of the Singapore Timber Association.



Mr Tan Kim Sing is one of the founders of the Company and has been the Executive Director since 29 August 1980. Mr Tan has more than 30 years of experience in the timber industry and is well-versed in the production of wooden crates and pallets, as well as in the procurement of timber. He is responsible for the Company's production operations and the direct purchase of raw materials. He holds a Diploma in Business Administration from the Productivity and Standards Board in Singapore.

Mr Tan Kim Sing
Executive Director
Age: 74

DINGS LIMITED ANNUAL REPORT 2022



Mr Billy Neo Kian Wee
Executive Director
Age: 49

Mr Billy Neo Kian Wee was appointed as the Executive Director on 24 February 2017. He joined the company in June 1996 and had worked in several departments of the company such as Logistics, Sales and Marketing of pallet packaging products and services, Development, Sales and Certifications of Technical Wood® products. Mr Neo was appointed the General Manager of LHT Ecotech Resources (Tianjin) Co., Ltd, a wholly owned subsidiary of the Company in China in January 2012 where he was responsible for all the operations. Mr Neo holds a Bachelor of Business (Management) from Royal Melbourne Institute of Technologies, and a Diploma in Management Studies from Singapore Institute of Management.



Mr Tan Kok Hiang Non-Executive Lead Independent Director Age: 72

Mr Tan Kok Hiang joined the Company as an Independent Director on 1 July 1999. He is experienced in capital markets functions, corporate finance, asset management, financial investments, accounting, and corporate administration. Mr Tan currently sits on the board of a few other public listed companies as an Independent Director. He graduated from the University of Singapore with a Bachelor of Accountancy (Honours) Degree and is a member of the Singapore Institute of Directors.



Mr Low Peng Kit, BBM(L) Non-Executive Independent Director Age: 74

Mr Low Peng Kit has been an Independent Director of the Company since 1 July 1999.

Mr Low brought with him a wealth of experience. He has been on the Board of Directors of various companies in the Food & Beverage, Education & Training, Healthcare, as well as Construction sectors. Currently, he is the Managing Director of Little Red Dot Bakery Pte Ltd and FMC Education Centre; Director of One 69 Pte Ltd, First Medical Centre Pte Ltd, First Medical Centre (Yishun) Pte Ltd, FMC Contract Services Pte Ltd, and Shang Teng Construction Pte Ltd.

Mr Low is also a passionate and active community leader. In his 40 over years of community services, he served various committees such as Reach Supervisory Panel (MCI), School Advisory Committees in Ministry of Education, PAP Community Foundation Branch Exco Committee, Singapore Chinese Calligraphy Society, Singapore Clan Association, Community Development Council (CDC), Community Club Management Committee (CCMC), Resident's Committee (RC), Management Corporation Strata Title Council (MCST) and member of NACLI Adjunct Faculty.

He currently serves the grassroots organisations as the Honorary Chairman of the Yew Tee Citizens' Consultative Committee. He is also a Committee Member of the Yew Tee CCC Community Development and Welfare Fund, the Yew Tee CC Building Fund Committee. In addition to his community work, Mr Low also holds leadership positions in various organisations. He is currently the President of the Canchan Athletic Association and the Agarwood Association (Singapore); the Vice Chairman of Chinese Development Assistance Council @ Yew Tee Management Committee, and the Treasurer of the International Institute of Mediators (Singapore). With a heart to help others, Mr Low is licensed to solemnise marriage in Singapore since July 1996.

Mr Low holds a Diploma in Management Studies. He serves actively as Master Mediator with the Community Mediation Centre (CMC). Being a pioneer mediator in Singapore with over 25 years of experience, he was appointed as a Senior Life Member of the International Institute of Mediators (Singapore). He is also a mediation instructor, coach, assessor and mentor. He has vast intercultural experience through his mediations conducted with several Singapore's mediation organisations.

Mr Low is also a member of the Singapore Institute of Directors.



Dr Wu Chiaw Ching Non-Executive Independent Director Age: 66

Dr Wu Chiaw Ching joined the Company as an Independent Director on 12 March 2007. He is presently the Lead Independent Director of GDS Global Limited and the Independent Director of Goodland Group Limited. He is also a Partner of Wu Chiaw Ching & Company and a fellow member of the Institute of Singapore Chartered Accountants, the Association of Chartered Certified Accountants, United Kingdom and Certified Practising Accountants, Australia, and a member of the Singapore Institute of Directors.



Mr Li Suet Man Non-Executive Independent Director Age: 62

Mr. Li Suet Man joined the Company as an Independent Director on 1 November 2019. He began his early career in London working for an international finance house. Eight years later in 1996, he moved on to pursue opportunities in Singapore and has since established an extensive business network here. Holding a master's degree in Finance (GPA 3.94/4.00) awarded by the City University of New York, and an executive MSc in Finance from Zicklin School of Business, he was selected for lifetime membership in Beta Gamma Sigma, the international honour society for collegiate schools of business. Since 2015, he has been frequently invited to teach International Finance and Business Management in the two local universities.

Until recently, Mr. Li had been the Chairman of the Energy and Chemicals Industry Group in Singapore Manufacturing Federation, a position he had held for more than 13 years. In that capacity, he had chaired the Taskforce for Energy Supply and Transmission under the auspices of the Singapore Standards Council. In 2013, he delivered the keynote speech during the Singapore International Energy Week, entitled "Singapore - Asia's Energy Hub", which garnered significant media recognition. He was also the Chairman of SME Centre and China Business Committee, and thus sat on the Singapore-Shandong Business Council for 9 years.

Over the past decade, Mr. Li has been successively appointed by the China-ASEAN Business Council as Executive Chairman of four different China-ASEAN Industry Collaboration Committees, namely, Chemical, Biomedical, High-tech and Construction. For his contribution, he was named the "2017 Outstanding Figure for Promoting ASEAN-China Enterprise Cooperation" by all ten ASEAN Ambassadors to China. Concurrently, he serves as the Economic Advisor to both Shandong and Nanning International Chambers of Commerce as well as the Rizhao International Maritime City. In 2021, Mr. Li was elected Vice President of the Singapore China Business Association.



Ms Sally Yap Mei Yen Alternate Director to Yap Mui Kee and Corporate Secretary Age: 58

Ms Sally Yap Mei Yen has been an Alternate Director to Ms Yap Mui Kee since 20 July 1998. She has held the role of Corporate Secretary of the Company since 29 March 2001, making her responsible for corporate secretarial and corporate affairs of the Company. With a background in audit, accounting and corporate secretarial functions, Ms Yap is also the Corporate Secretary of the Company's Singapore subsidiaries and the Supervisor of the Company's Chinese subsidiary. She holds a Master of Business Administration degree in finance from Manchester Business School, The University of Manchester and a Practitioner Certificate in Personal Data Protection (Singapore) 2020 from the Personal Data Protection Commission Singapore. She is a Fellow of the Association of Chartered Certified Accountants (United Kingdom) and the Chartered Secretaries Institute of Singapore and is a Fellow Chartered Governance Professional of the Chartered Governance Institute (United Kingdom). She is also a non-practising Fellow member of the Institute of Singapore Chartered Accountants (ISCA), Certified Practising Accountants, Australia, Chartered Institute of Management Accountants (United Kingdom), Chartered Global Management Accountants, and a member of the Singapore Institute of Directors.

Senior Management

Mr Vincent Tan Khar Kheng

Administration and Financial Controller Age: 54

Mr Vincent Tan Khar Kheng joined the Company on 19 March 2015 as the Administration and Financial Controller. His responsibility is to oversee the overall Group's accounting and financial management, Human Resource and other administrative functions. Prior to joining the Company, Mr Tan has had over 20 years of Finance experience in management positions at multinational companies in Singapore and Indonesia. He graduated from the Nanyang Technological University with a Bachelor of Accountancy (Honours) degree. He also holds a Master of Business Administration degree from The Heriot-Watt University (United Kingdom). Mr Tan is a non-practising member of the Institute of Singapore Chartered Accountants (ISCA).

Mr Derek Neo Kah Seng

Recycling Plant Manager Age: 59

Mr Derek Neo Kah Seng joined the Company in July 1989, and has since held the role of Plant Manager, and is in-charge of all recycle plant operations. With over a decade's experience in the export sales of pallets and timber-related materials, Mr Neo is a veteran in the import and export operations. He has held the roles of Shipping Officer, Export Sales Assistant Manager and Recycle Plant Assistant Manager. Prior to joining the Company, he worked with Miniscribe Peripherals (Pte) Ltd and Fujitec Singapore Corporation Ltd. He holds a Bachelor of Science in Computer with Economics degree from The Open University in UK, a Diploma in Economics from The Open University in UK, and a Diploma in Electrical Engineering from Singapore Polytechnic.

Mr William Yap Yew Weng

Senior Sales Manager Age: 63

Mr William Yap Yew Weng is Senior Sales Manager, and is in-charge of the sales of pallet packaging and all timber-related products in the Company. He joined the Company in June 1985 and has over 20 years of experience in sales and marketing of pallet packaging products and services, with many established long-term customer relationships. Mr Yap holds a Diploma in Sales and Marketing from the Marketing Institute of Singapore.



Operating and Financial Review



OPERATING REVIEW

Pallet and Packaging Products

The pallet and packaging business registered revenue of \$27.29 million (FY2021: \$28.56 million), a decrease of 4.4% from last year, mainly due to increased competition from overseas competitors as movement controls eased after the Covid-19 pandemic, while segmental result achieved net profit of \$4.06 million, as compared to a net profit of \$2.77 million last year.

The Group expects this sector to remain the main source of income as the Group aims to promote its range of IPPC pallets, Technical Wood® pallets and pest-free pallets in new markets while continuously driving demand in existing ones.

Timber-Related Products

Revenue for timber-related products decreased by about 43.2% to \$0.83 million (FY2021: \$1.46 million) as a result of lower in demand in timber for the year. The segmental result registered net profit of \$0.26 million compared to net profit of \$0.31 million last year. Trading activities do not follow any seasonal patterns.

Technical Wood[®] Products and Woodchip Supply

The revenue of Technical Wood® products and woodchip supply increased by 125.0% to \$2.25 million (FY2021: \$1.00 million) mainly due to increase in demand for woodchips. This has resulted in the segmental result registering a net profit of \$2.11 million as compared to a net profit of \$0.84 million in FY2021.

Pallet Rental and Others

The revenue for pallet rental has increased by 3.6% to \$5.16 million (FY2021: \$4.98 million) due to increase in demand in the logistics market. Accordingly, the segmental result registered an increase in profit of \$3.16 million (FY2021: \$2.72 million). As the region is expected to grow, although at a lower pace, the Group is confident that pallet rental demand will continue to be strong in the near to mid term.



Operating and Financial Review

Other Subsidiary Companies

Kim Hiap Lee Company (Pte) Limited, which deals mainly with pallet rentals, registered revenue of \$2.66 million and an operating profit of \$1.85 million, after tax.

Lian Hup Packaging Industries Sdn Bhd, which specialises in the sales of wooden products, pallet rental, timber and packaging, registered revenue of \$2.69 million and operating profit of \$0.78 million, after tax.

Siri Belukar Packaging Sdn Bhd, which serves primarily as the manufacturing base which supplies pallets for LHT Holdings Limited, registered revenue of \$1.13 million and operating profit of \$0.25 million, after tax.

LHT Marketing Pte Ltd, which is the trading arm for LHT Group, registered revenue of \$1.55 million with an operating profit of \$0.44 million, after tax.

LHT Ecotech Resources Pte Ltd, an integrated solutions provider for all types of wood waste recycling and woodchips supply businesses, registered revenue of \$2.81 million with operating profit of \$1.80 million, after tax.

LHT Gpac Technology (M) Sdn Bhd was incorporated for the manufacturing of pest-free pallets, IPPC and LVL pallets, wood waste recycling management and industrial packaging. It registered revenue of \$9.12 million with operating profit of \$0.46 million, after tax.

LHT Ecotech Resources (Tianjin) Co., Ltd was established in 2015 to engage in environmental wood product manufacturing, wholesale, retail, import & export and RFID pallet rental business. As mentioned in prior years, due to difficulties brought about by the Covid-19 pandemic, the company has been scaled down to dormant in FY2020, and have remained dormant since.

LHT ECR Packaging (Vietnam) Company Limited was incorporated on 3 August 2017 to explore the pallets and packaging business in Vietnam. It registered revenue of \$0.07 million with an operating profit of \$0.01 million, after

Potential Business Factors and Risks

Economic conditions remain uncertain as the economy grapples with high inflation, high interest rates and supply chain disruptions even as the economy gradually recovers from the Covid-19 pandemic. Under such challenging conditions and uncertain business environment, the Group will remain vigilant and prudent and continue to focus on its core business as well as cost management.

In the meantime, the Group expects to be affected by higher operating costs and foreign exchange fluctuations, accompanied by higher raw material prices and



Operating and Financial Review



distribution costs. To maintain its competitive edge, the Group will continue to maintain the following strategies:

- (1) To use its Malaysian subsidiaries as its main manufacturing base to tap on more competitive labour costs:
- (2) To source for high-quality sawn timber from overseas suppliers, like New Zealand and Australia, thereby keeping process wastages to a minimum;
- (3) To maintain inventory at a reasonable level so as to minimise inventory holding cost;
- (4) To raise productivity and exploring Government's grants in innovation of technology and encourage its employees to upgrade through training and on-the-job innovation; and
- (5) To intensify its marketing efforts while continuously reviewing and streamlining its operations and productions processes.

The wider acceptance and recognition of environmentalfriendly Technical Wood® products, pest-free pallets, IPPC pallets and pallets rental services in the local and overseas markets will help boost the Group's core businesses.

Human Resource, Quality Management

As at the end of February 2023, the Group has a workforce of 107 employees in Singapore. Together with its subsidiaries in other countries, the Group now has a total of 245 employees.

The Group continues to conduct training courses for staff to fulfil the requirements of ISO accreditation. Ongoing continuous improvement training programmes are held to upgrade employees' skills and productivity. Courses such as fire and safety programmes and on-the-job training are in place to help new employees adapt to their new working environment. The Group remains an impartial and fair employer, ensuring all employees are equally treated and, encouraging employees to participate in continuous learning and on the job training.

The Group recognises and appreciates the dedication and contributions of all its employees towards the Group's achievements and successes. As of today, 76 employees have been acknowledged with long services awards.

The Group's ISO committees will continue to review and improve its quality management systems to enhance productivity and competitiveness.

FINANCIAL REVIEW

Cash Flows and Liquidity

For the year ended 31 December 2022, The Group's net cash generated from operating activities increased to \$8.38 million (FY2021: \$6.53 million) while net cash and cash equivalents decreased to \$12.63 million (FY2021: \$22.30 million). The net increase in inflow was mainly due to increase in profit before income tax while the decrease in cash and cash equivalents was mainly due to the cash being transferred into fixed deposits.

The Group's current ratio decreased from 13.6 in FY2021 to 12.2 in FY2022, while the guick ratio also decreased from 12.0 to 10.7 respectively, mainly due to increases in payables and accruals. Net asset value per share increased from 106.16 cents to 112.20 cents as at 31 December 2022. The shareholder's equity for the Group increased to \$59.74 million (FY2021: \$56.53 million), while total assets increased to \$70.21 million (FY2021: \$66.79 million).

Funding, Borrowings and Risk Management

The Group funds its investments and operations through a mixture of shareholders' funds and bank borrowings. The Group's total borrowings, which comprises wholly of lease liability of \$5.78 million has reduced as compared to last year amount of \$6.29 million due to repayment of lease liabilities. This has also resulted in long-term borrowings decreasing to \$4.98 million (FY2021: \$5.56 million).

Details of the Group's borrowings, interest rate and financial and capital risk management policies are disclosed in Note 27 and Note 28 to the Financial Statements.

Capital Expenditure

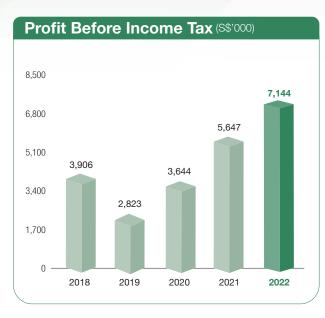
The Group's total capital expenditure incurred for the year was lower at \$0.83 million (FY2021: \$1.79 million). This consists mainly of new rental pallets of \$0.60 million to facilitate the Group's objective in increasing its market share in the pallets rental segment.

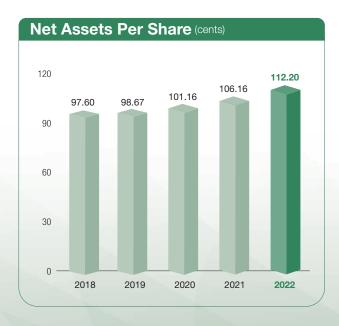
Financial Summary

For the Financial Year Ended 31 December

Net asset value per share increased from 106.16 cents to 112.20 cents as at 31 December 2022, due to an increase in net assets for the year









Financial Summary For the Financial Year Ended 31 December

Result of Operations					
\$'000	2018	2019	2020	2021	2022
Revenue	42,836	38,120	33,625	35,993	35,531
Other income	3,303	4,162	3,263	2,439	3,084
Profit before income tax	3,906	2,823	3,644	5,647	7,144
Income tax expense	(483)	(614)	(739)	(1,251)	(1,579)
Profit after income tax attributable to:					
Owners of the Company	3,423	2,209	2,905	4,396	5,565
Earnings per share					
Basic and diluted (cents)	6.43	4.15	5.46	8.26	10.45
	0.10	1.10	0.10	0.20	10.10
Financial Position					
\$'000	2018	2019	2020	2021	2022
Non-current assets	12,315	13,916	18,355	17,895	15,600
Current assets	48,575	47,918	47,109	48,899	54,607
Current liabilities	(7,853)	(6,035)	(4,382)	(3,589)	(4,485)
Net current assets	40,722	41,883	42,727	45,310	50,122
Non-current liabilities	(1,071)	(3,262)	(7,222)	(6,680)	(5,981)
	51,966	52,537	53,860	56,525	59,741
Equity					
Equity attributable to owners of the Company	51,966	52,537	53,860	56,525	59,741
Net assets per share (cents)	97.60	98.67	101.16	106.16	112.20

As there were no outstanding potentially dilutive ordinary shares, the diluted earnings per ordinary share were accordingly the same as the earnings per ordinary share for the respective financial year.

Significant Events of 2022

FY2022 is a reflection of yet another fruitful and successful year of progress for LHT Holdings Ltd as we continued to reap the rewards of our hard work. During the year, our talented teams have helped us garner a number of awards. We are extremely proud of all the awards and recognition we

Here are some of our new wins and milestones for the fiscal year:

17 **JANUARY** 2022

Won the "Award by Brand for Good awards 2021-2022 under the Spotlights on Ethics and Sustainability's Technology for Good (Honouree) category. The award ceremony was held at JW Marriot Hotel at South Beach Road on 17 January 2022 and was graced by Minister for Culture, Community and Youth and Second Minister for Law, Mr. Edwin Tong SC.

06 **APRIL** 2022

LHT was proudly awarded with the "Asia's Best Sustainability Report (SME) Silver Category 2022 award by ASRA-Asia Sustainability Report Awards. The ASRA event is an excellent once-in-a-year opportunity for enterprises to showcase their sustainability initiatives, as well as build trust and awareness amongst stakeholders. Not only do winners get the opportunity to be featured in its annual publication "Learn from Asia's Best" as case studies, winners are also invited to speak at the next Asia Sustainability Reporting Summit which provides them with opportunities to establish international reputation and recognition.

29 **APRIL** 2022

Held Company's Annual General Meeting by electronic means.

30 **JUNE** 2022

Our local leading pallet pooling subsidiary, Kim Hiap Lee Co Pte Ltd was announced by the Singapore Business review as the winner of the SBR National Business Awards 2022. Launched in 2016, the SBR National Business Awards not only honours but also recognises exceptional homegrown Singaporean companies for outstanding projects, services, and innovative internal practices or strategies that contribute greatly to Singapore's fast-growing economy.

21-23 **SEPTEMBER** 2022

LHT Holdings Ltd is honoured to be the bronze sponsor for ISWA 2022 World Congress, a global meeting which allows waste management professionals, government officials, industry leaders, policy makers, scientists and young professionals to meet and exchange their views and opinions on advance scientific and technical knowledge for sustainable solid waste management. Held at Suntec City, the event "Don't Waste Our Future" was graced by both Minister Grace Fu, for Sustainability and the Environment since 2020 and Minister Amy Khor, Senior Minister of State for Sustainability and the Environment of Government of Singapore.

02 **NOVEMBER** 2022

LHT Holdings Ltd's Chairperson, CEO and Managing Director and President of the Singapore Timber Association, Ms. May Yap attended and delivered the speech at the Installation Ceremony for 22nd Official Term Management Committee. Held at the Yan Palace Restaurant in Warren Golf & Country Club, the ceremony was graced by Ministry of Trade and Industry (MTI), Mr. Gan Kim Yong.

09 AUGUST 2022

Over the years, LHT Holdings Ltd has also participated in various events as sponsors. As with previous years, we are once again extremely delighted to be one of the official sponsors for Singapore's National Day. Our sponsored items include sustainable green wooden packaging which are used for storing goodies and logistic good handlings.

06 **OCTOBER** 2022

LHT Holdings Ltd's subsidiary, Kim Hiap Lee Co Pte Ltd won the 2022 Dun Bradstreet Business Eminence Award for its Green Pallet for Green Packaging, and for standing against all odds to keep up with the turbulent business environment amidst the COVID-19 pandemic. Winners of this award can gain from unprecedented opportunities for their businesses. The event was held at Marriott Hotel Tang Plaza Singapore.

02 **SEPTEMBER** 2022

LHT Holdings Ltd is thrilled to co-sponsor the Singapore Packaging Star Award Presentation Ceremony & Gala Dinner, an annual event organised by the Packaging Council of Singapore (PCS) as part of on-going efforts from the packaging industry to promote local designs and increase packaging production standards. Held at Sheraton Towers, the event was graced by Senior Minister of State for Sustainability and the Environment of Government of Singapore, Ms. Amy Khor, who is also the event's keynote speaker.

07 **OCTOBER** 2022

LHT Holdings Ltd's Chairwoman, CEO and Managing Director and Chairperson of the Packaging Council of Singapore, Ms. May Yap gave a welcome address at the Packaging Partnership Programme (PPP) and Packaging Council of Singapore (PCS) Conference 2022. The event was held at M Hotel Singapore and graced by Senior Minister of State for Sustainability and the Environment of Government of Singapore, Ms. Amy Khor.

21 **NOVEMBER** 2022

LHT Holdings Ltd won the SBR Made in Singapore Award 2022 (Packaging Category) for its innovative and environmentally friendly packaging solutions. Held at Shangri-la Hotel, the SBR award ceremony is a prestigious event that recognises exceptional products that are proudly manufactured and designed in Singapore.



Directors' Statement

The Directors of LHT Holdings Limited (the "Company") present their statement to the members together with the audited financial statements of the Company and its subsidiaries (the "Group") for the financial year ended 31 December 2022 and the statement of financial position and statement of changes in equity of the Company as at 31 December 2022.

1. **Opinion of the Directors**

In the opinion of the Board of Directors,

- the consolidated financial statements of the Group, the statement of financial position and statement of changes in equity of the Company together with the notes thereon are drawn up so as to give a true and fair view of the financial position of the Group and of the Company as at 31 December 2022, and of the financial performance, changes in equity and cash flows of the Group and changes in equity of the Company for the financial year then ended; and
- at the date of this statement, there are reasonable grounds to believe that the Company will be able to pay its debts as and when they fall due.

2. **Directors**

The Directors of the Company in office at the date of this statement are as follows:

Tan Kim Sing Yap Mui Kee Low Peng Kit Tan Kok Hiang Dr Wu Chiaw Ching Billy Neo Kian Wee Sally Yap Mei Yen Li Suet Man

3. Arrangements to enable Directors to acquire shares or debentures

Neither at the end of nor at any time during the financial year was the Company a party to any arrangement whose object was to enable the Directors of the Company to acquire benefits by means of the acquisition of shares in, or debentures of, the Company or any other body corporate.

4. Directors' interests in shares or debentures

The Directors of the Company holding office at the end of the financial year had no interests in the shares or debentures of the Company and its related corporations as recorded in the Register of Directors' Shareholdings kept by the Company under section 164 of the Singapore Companies Act 1967 (the "Act"), except as follows:

	Shareholdings registered in		Shareholdings in which Director				
	the name of Director		is deeme				
Name of Directors	At beginning	At end	At 21 January	At beginning	At end	At 21 January	
The Company	of year	of year	2023	of year	of year	2023	
	Number of ordinary shares			Number of ordinary shares			
Tan Kim Sing	9,671,205	9,671,205	9,671,205	16,250*	16,250*	16,250*	
Yap Mui Kee	7,835,032	8,560,032	8,560,032	-	_	_	
Low Peng Kit	3,750	3,750	3,750	_	_		
Tan Kok Hiang	10,000	10,000	10,000	_	_	_	
Sally Yap Mei Yen	88,800	88,800	88,800	-	_	-	
Billy Neo Kian Wee	856,000	856,000	856,000	4,839,260#	4,839,260#	4,839,260#	

Held by Mdm Ng Siew Yeng, spouse of Mr Tan Kim Sing

Mr Billy Neo Kian Wee as one of the beneficiaries to his deceased father's will, has deemed interest in 4,839,260 shares of the Estate of Neo Koon Boo.

Directors' Statement

5. **Share options**

There were no share options granted by the Company or its subsidiary corporations during the financial year.

There were no shares issued during the financial year by virtue of the exercise of options to take up unissued shares of the Company or its subsidiary corporations.

There were no unissued shares of the Company or its subsidiary corporations under option as at the end of the financial year.

6. **Audit and Risk Committee**

The Audit and Risk Committee of the Company is chaired by Tan Kok Hiang, an independent Director, and includes Low Peng Kit, Dr. Wu Chiaw Ching and Li Suet Man, who are independent Directors. The Audit and Risk Committee has met two times since the last Annual General Meeting and has carried out its functions in accordance with section 201B(5) of the Act, including reviewing the following, where relevant, with the executive Directors and external and internal auditors of the Company:

- the audit plans of the internal and external auditors and the results of the auditors' examination and (a)evaluation of the Group's systems of internal accounting controls;
- (b) the Company's and the Group's financial and operating results and accounting policies;
- the statement of financial position and statement of changes in equity of the Company and the (C) consolidated financial statements of the Group and external auditor's report on those financial statements before their submission to the Directors of the Company;
- the half-yearly and full-year announcements as well as the related press releases on the results and (d) financial position of the Company and the Group;
- (e) the co-operation and assistance given by the management to the Company's internal and external auditor;
- the re-appointment of the external auditor of the Company.

The Audit and Risk Committee has full access to management and is given the resources required for it to discharge its functions. It has full authority and the discretion to invite any Director or executive officer to attend its meetings. The internal and external auditors have unrestricted access to the Audit and Risk Committee.

The Audit and Risk Committee has recommended to the Board of Directors the nomination of BDO LLP, for reappointment as external auditors of the Company at the forthcoming Annual General Meeting. The Audit and Risk Committee has carried out an annual review of non-audit services provided by the external auditors to satisfy itself that the nature and extent of such services will not prejudice the independence and objectivity of the external auditors.

7. Independent auditor

The independent auditor, BDO LLP, has expressed its willingness to accept re-appointment.

8. Additional disclosures requirements of the Listing Manual of the Singapore **Exchange Securities Trading Limited**

The auditors of the subsidiaries of the Company are disclosed in Note 6 to the financial statements. In the opinion of the Board of Directors and Audit and Risk Committee, Rule 715 of the Listing Manual of the Singapore Exchange Securities Trading Limited has been complied with.

On behalf of the Board of Directors	
Yap Mui Kee	Tan Kim Sing
Managing Director	Executive Director

Singapore 27 March 2023

To the Members of LHT Holdings Limited

Report on the Audit of the Financial Statements

Opinion

We have audited the financial statements of LHT Holdings Limited (the "Company") and its subsidiaries (the "Group"), as set out on pages 24 to 86 which comprise:

- the consolidated statement of financial position of the Group and the statement of financial position of the Company as at 31 December 2022;
- the consolidated income statement and consolidated statement of comprehensive income, consolidated statement of changes in equity, and consolidated statement of cash flows of the Group and the statement of changes in equity of the Company for the financial year then ended; and
- notes to the financial statements, including a summary of significant accounting policies.

In our opinion, the accompanying consolidated financial statements of the Group and the statement of financial position and statement of changes in equity of the Company are properly drawn up in accordance with the provisions of the Companies Act 1967 (the "Act") and Singapore Financial Reporting Standards (International) ("SFRS(I)s") so as to give a true and fair view of the consolidated financial position of the Group and the financial position of the Company as at 31 December 2022, and of its consolidated financial performance, consolidated changes in equity and consolidated cash flows of the Group and the changes in equity of the Company for the financial year ended on that date.

Basis for Opinion

We conducted our audit in accordance with Singapore Standards on Auditing ("SSAs"). Our responsibilities under those standards are further described in the Auditor's Responsibilities for the Audit of the Financial Statements section of our report. We are independent of the Group in accordance with the Accounting and Corporate Regulatory Authority ("ACRA") Code of Professional Conduct and Ethics for Public Accountants and Accounting Entities ("ACRA Code") together with the ethical requirements that are relevant to our audit of the financial statements in Singapore, and we have fulfilled our other ethical responsibilities in accordance with these requirements and the ACRA Code. We believe that the audit evidence we have obtained is sufficient and appropriate to provide a basis for our opinion.

Key Audit Matters

Key audit matters are those matters that, in our professional judgement, were of most significance in our audit of the financial statements of the current period. These matters were addressed in the context of our audit of the financial statements as a whole, and in forming our opinion thereon, and we do not provide a separate opinion on these matters.

Impairment assessment of cost of investment in LHT Gpac Technology (M) Sdn. Bhd. ("Malaysia subsidiary")

Key Audit Matter

As at 31 December 2022, the cost of the Company's investment in the Malaysia subsidiary was \$3,800,000 which represents 7% of the Company's total assets.

At the end of the financial year, management assessed that there is an indication of impairment in investment in the Malaysia subsidiary as its net tangible assets was below its carrying amount. Accordingly, management determined the recoverable amount based on the value-in-use calculations by estimating the expected discounted future cash flows to be derived from the investment in the Malaysia subsidiary. Arising from their assessment, no impairment loss was recognised on the investment in the Malaysia subsidiary during the financial year.

We focused on this area as a key audit matter as the value-in-use determination required the exercise of significant management judgements and estimates involved in the key assumptions used in estimating the expected discounted future cash flows, such as the revenue growth rates, average gross margins, terminal growth rate and discount rate.

To the Members of LHT Holdings Limited

Impairment assessment of cost of investment in LHT Gpac Technology (M) Sdn. Bhd. ("Malaysia subsidiary") (Continued)

Related Disclosures

Refer to notes 2.4, 3.2(i) and 6 of the accompanying financial statements.

Audit Response

We have performed the following audit procedures, amongst others:

- evaluated management's process in determining the recoverable amount of the investment in the Malaysia subsidiary, including the process in deriving the key estimates for revenue growth rates, average gross margin, terminal growth rate and discount rate;
- assessed the reasonableness of management's key assumptions and estimates applied by comparing revenue growth rates, average gross margin, terminal growth rate and discount rate against historical data and market outlook, as appropriate;
- performed sensitivity analysis around the key assumptions, including the revenue growth rates, average gross margin, and discount rate used in discounted cash flow forecasts;
- engaged our internal valuation specialist to evaluate the reasonableness of the discount rate used; and
- assessed the adequacy of the related disclosures in the financial statements.

2

Costing of inventories

Key Audit Matter

As at 31 December 2022, the Group's and Company's inventories amounted to \$6,724,000 and \$4,211,000 respectively, which accounted for approximately 12% of the Group's current assets and 12% of the Company's current assets respectively.

The Group adopts a periodic inventory accounting system, using an in-house Event-Driven Business Process Management System ("EDBPM"). Standard unit costs of the inventories are computed using Microsoft Access database application and manually entered into the EDBPM on a semi-annual basis. Arising from the large quantities of inventories and the Group's manual costing process, the determination of the unit costs for the inventories is laborious.

We focused on this area as a key audit matter as the carrying amount of inventories is a significant balance on both the consolidated statement of financial position of the Group and the statement of financial position of the Company. In addition, the inherent risk of the Group's manual process may lead to incorrect determination of the inventory unit costs and result in inventories being materially misstated as at 31 December 2022.

Related Disclosures

Refer to notes 2.6, 3.2(ii) and 7 of the accompanying financial statements.

To the Members of LHT Holdings Limited

2

Costing of inventories (Continued)

Audit Response

We have performed the following audit procedures, amongst others, on a sample basis:

- checked accuracy of units' costs stated in the EDBPM by matching the inventory unit costs from EDBPM against invoices from suppliers and costing sheets;
- evaluated the reasonableness of the inputs of direct labour and production overheads to the costing sheets and tested the allocation of those costs in converting the materials into work-in-progress and finished goods;
- tested the computation of the costs of purchases using the first-in, first-out basis; and
- traced the costs of inventories from the EDBPM to the costs of inventories recorded in the accounting system.

Other Information

Management is responsible for the other information. The other information comprises the information included in the annual report, but does not include the financial statements and our auditor's report thereon.

Our opinion on the financial statements does not cover the other information and we do not express any form of assurance conclusion thereon.

In connection with our audit of the financial statements, our responsibility is to read the other information and, in doing so, consider whether the other information is materially inconsistent with the financial statements or our knowledge obtained in the audit or otherwise appears to be materially misstated. If, based on the work we have performed, we conclude that there is a material misstatement of this other information, we are required to report that fact. We have nothing to report in this regard.

Responsibilities of Management and Directors for the Financial Statements

Management is responsible for the preparation of financial statements that give a true and fair view in accordance with the provisions of the Act and SFRS(I)s, and for devising and maintaining a system of internal accounting controls sufficient to provide a reasonable assurance that assets are safeguarded against loss from unauthorised use or disposition; and transactions are properly authorised and that they are recorded as necessary to permit the preparation of true and fair financial statements and to maintain accountability of assets.

In preparing the financial statements, management is responsible for assessing the Group's ability to continue as a going concern, disclosing, as applicable, matters related to going concern and using the going concern basis of accounting unless management either intends to liquidate the Group or to cease operations, or has no realistic alternative but to

The Directors' responsibilities include overseeing the Group's financial reporting process.

To the Members of LHT Holdings Limited

Auditor's Responsibilities for the Audit of the Financial Statements

Our objectives are to obtain reasonable assurance about whether the financial statements as a whole are free from material misstatement, whether due to fraud or error, and to issue an auditor's report that includes our opinion. Reasonable assurance is a high level of assurance, but is not a guarantee that an audit conducted in accordance with SSAs will always detect a material misstatement when it exists. Misstatements can arise from fraud or error and are considered material if, individually or in the aggregate, they could reasonably be expected to influence the economic decisions of users taken on the basis of these financial statements.

As part of an audit in accordance with SSAs, we exercise professional judgement and maintain professional scepticism throughout the audit. We also:

- Identify and assess the risks of material misstatement of the financial statements, whether due to fraud or error, design and perform audit procedures responsive to those risks, and obtain audit evidence that is sufficient and appropriate to provide a basis for our opinion. The risk of not detecting a material misstatement resulting from fraud is higher than for one resulting from error, as fraud may involve collusion, forgery, intentional omissions, misrepresentations, or the override of internal control.
- Obtain an understanding of internal control relevant to the audit in order to design audit procedures that are appropriate in the circumstances, but not for the purpose of expressing an opinion on the effectiveness of the Group's internal control.
- Evaluate the appropriateness of accounting policies used and the reasonableness of accounting estimates and related disclosures made by management.
- Conclude on the appropriateness of management's use of the going concern basis of accounting and, based on the audit evidence obtained, whether a material uncertainty exists related to events or conditions that may cast significant doubt on the Group's ability to continue as a going concern. If we conclude that a material uncertainty exists, we are required to draw attention in our auditor's report to the related disclosures in the financial statements or, if such disclosures are inadequate, to modify our opinion. Our conclusions are based on the audit evidence obtained up to the date of our auditor's report. However, future events or conditions may cause the Group to cease to continue as a going concern.
- Evaluate the overall presentation, structure and content of the financial statements, including the disclosures, and whether the financial statements represent the underlying transactions and events in a manner that achieves fair presentation.
- Obtain sufficient appropriate audit evidence regarding the financial information of the entities or business activities within the Group to express an opinion on the consolidated financial statements. We are responsible for the direction, supervision and performance of the group audit. We remain solely responsible for our audit opinion.

We communicate with the Directors regarding, among other matters, the planned scope and timing of the audit and significant audit findings, including any significant deficiencies in internal control that we identify during our audit.

We also provide the Directors with a statement that we have complied with relevant ethical requirements regarding independence, and to communicate with them all relationships and other matters that may reasonably be thought to bear on our independence, and where applicable, related safeguards.

From the matters communicated with the Directors, we determine those matters that were of most significance in the audit of the financial statements of the current period and are therefore the key audit matters. We describe these matters in our auditor's report unless law or regulation precludes public disclosure about the matter or when, in extremely rare circumstances, we determine that a matter should not be communicated in our report because the adverse consequences of doing so would reasonably be expected to outweigh the public interest benefits of such communication.

To the Members of LHT Holdings Limited

Report on Other Legal and Regulatory Requirements

In our opinion, the accounting and other records required by the Act to be kept by the Company and by those subsidiary corporations incorporated in Singapore of which we are the auditors have been properly kept in accordance with the provisions of the Act.

The engagement partner on the audit resulting in this independent auditor's report is Aw Vern Chun Philip.

BDO LLP

Public Accountants and **Chartered Accountants**

Singapore 27 March 2023

Consolidated Statement of Financial Position

As at 31 December 2022

		Grou	р
	Note	2022	2021
	_	\$'000	\$'000
Non-current assets			//
Property, plant and equipment	4	7,277	8,635
Right-of-use assets	5 _	8,323	9,260
	_	15,600	17,895
Current assets			
Inventories	7	6,724	5,886
Trade and other receivables	8	6,575	6,608
Fixed deposits	9.2	28,677	14,107
Cash and cash equivalents	9.1	12,631	22,298
	_	54,607	48,899
Less:			
Current liabilities			
Trade and other payables	10	2,788	2,306
Lease liabilities	11	797	729
Income tax payables	-	900	554
	_	4,485	3,589
Net current assets		50,122	45,310
Less:			
Non-current liabilities Lease liabilities	11	4,984	5,562
Trade and other payables	10	4,964	222
Deferred tax liabilities	12	826	896
Dolottod tax liabilitios	-	5,981	6,680
N	-	· · · · · · · · · · · · · · · · · · ·	
Net assets	-	59,741	56,525
Equity			
Share capital	13	24,621	24,621
Currency translation reserve	14	(822)	(70)
Retained earnings	-	35,942	31,974
Total equity attributable to owners of the Company		59,741	56,525

Statement of Financial Position

As at 31 December 2022

Non-current assets Value (100 mole) 2022 (2021 mole) 2000 mole)
Non-current assets Property, plant and equipment 4 2,036 2,515 Right-of-use-assets 5 5,196 5,894 Investments in subsidiaries 6 10,300 10,300 Current assets Inventories 7 4,211 3,437 Trade and other receivables 8 5,204 6,576 Fixed deposits 9.2 19,082 11,024 Cash and cash equivalents 9.1 6,290 12,524 Less: Current liabilities Trade and other payables 10 3,081 2,687 Lease liabilities 11 611 593
Property, plant and equipment 4 2,036 2,515 Right-of-use-assets 5 5,196 5,894 Investments in subsidiaries 6 10,300 10,300 Current assets Inventories 7 4,211 3,437 Trade and other receivables 8 5,204 6,576 Fixed deposits 9.2 19,082 11,024 Cash and cash equivalents 9.1 6,290 12,524 Less: Current liabilities Trade and other payables 10 3,081 2,687 Lease liabilities 11 611 593
Right-of-use-assets 5 5,196 5,894 Investments in subsidiaries 6 10,300 10,300 Current assets Trade and other receivables Inventories 7 4,211 3,437 Trade and other receivables 8 5,204 6,576 Fixed deposits 9.2 19,082 11,024 Cash and cash equivalents 9.1 6,290 12,524 Less: Current liabilities Trade and other payables 10 3,081 2,687 Lease liabilities 11 611 593
Investments in subsidiaries 6 10,300 10,300 Current assets Inventories 7 4,211 3,437 Trade and other receivables 8 5,204 6,576 Fixed deposits 9.2 19,082 11,024 Cash and cash equivalents 9.1 6,290 12,524 Less: Current liabilities Trade and other payables 10 3,081 2,687 Lease liabilities 11 611 593
Current assets 17,532 18,709 Current assets 17 4,211 3,437 Trade and other receivables 8 5,204 6,576 Fixed deposits 9.2 19,082 11,024 Cash and cash equivalents 9.1 6,290 12,524 Less: Current liabilities Trade and other payables 10 3,081 2,687 Lease liabilities 11 611 593
Current assets Inventories 7 4,211 3,437 Trade and other receivables 8 5,204 6,576 Fixed deposits 9.2 19,082 11,024 Cash and cash equivalents 9.1 6,290 12,524 Less: Current liabilities Trade and other payables 10 3,081 2,687 Lease liabilities 11 611 593
Inventories 7 4,211 3,437 Trade and other receivables 8 5,204 6,576 Fixed deposits 9.2 19,082 11,024 Cash and cash equivalents 9.1 6,290 12,524 Less: Current liabilities Trade and other payables 10 3,081 2,687 Lease liabilities 11 611 593
Trade and other receivables 8 5,204 6,576 Fixed deposits 9.2 19,082 11,024 Cash and cash equivalents 9.1 6,290 12,524 34,787 33,561 Less: Current liabilities Trade and other payables 10 3,081 2,687 Lease liabilities 11 611 593
Fixed deposits 9.2 19,082 11,024 Cash and cash equivalents 9.1 6,290 12,524 33,561 Less: Current liabilities Trade and other payables 10 3,081 2,687 Lease liabilities 11 611 593
Cash and cash equivalents 9.1 6,290 12,524 34,787 33,561 Less: Current liabilities Trade and other payables 10 3,081 2,687 Lease liabilities 11 611 593
Less: 34,787 33,561 Current liabilities 50 3,081 2,687 Lease liabilities 11 611 593
Less: Current liabilities Trade and other payables Lease liabilities 10 3,081 2,687 11 611 593
Current liabilitiesTrade and other payables103,0812,687Lease liabilities11611593
Trade and other payables 10 3,081 2,687 Lease liabilities 11 611 593
Lease liabilities 11 611 593
Income tax payables
3,973 3,662
Net current assets 30,814 29,899
Less:
Non-current liabilities
Lease liabilities 11 4,883 5,432
Trade and other payables 10 171 222
Deferred tax liabilities 12 83 152
5,137 5,806
Net assets 43,209 42,802
Equity
Share capital 13 24,621 24,621
Retained earnings 18,588 18,181
Total equity 43,209 42,802

Consolidated Income Statement

For The Financial Year Ended 31 December 2022

	Note	2022 \$'000	2021 \$'000
Revenue	15	35,531	35,993
Cost of sales	_	(21,383)	(22,192)
Gross profit		14,148	13,801
Other item of income			
Other income	16	3,084	2,439
Other items of expenses			
Distribution expenses		(1,142)	(1,164)
Administrative expenses		(8,054)	(8,088)
Loss allowance for trade receivables	8	36	(127)
Other expenses		(530)	(781)
Finance costs	17 _	(398)	(433)
Profit before income tax	18	7,144	5,647
Income tax expense	20 _	(1,579)	(1,251)
Profit for the year	_	5,565	4,396
Profit attributable to:			
Owners of the Company	-	5,565	4,396
Earnings per share attributable to owners of the Company (cents)			
Basic and diluted	21	10.45	8.26

Consolidated Statement of Comprehensive Income

For The Financial Year Ended 31 December 2022

	Note	2022 \$'000	2021 \$'000
Profit for the year		5,565	4,396
Other comprehensive income: Item that may be reclassified subsequently to profit or loss:			
Translation differences relating to financial statements of foreign subsidiaries, net of tax amounting to \$Nil (2021: \$Nil)		(752)	(134)
Total comprehensive income for the year attributable to owners of the Company		4,813	4,262
Total comprehensive income attributable to: Owners of the Company		4,813	4,262

Statements of Changes in Equity For The Financial Year Ended 31 December 2022

		← Equity at	tributable to ow		mpany —➤
	Note	capital \$'000	translation reserve \$'000	Retained earnings \$'000	equity \$'000
Group Balance at 1 January 2022 Total comprehensive income for the year:		24,621	(70)	31,974	56,525
Profit for the year Other comprehensive income: Exchange differences on translating foreign		_	_	5,565	5,565
subsidiaries		-	(752)	_	(752)
Total comprehensive income for the year Total transactions with owners, recognised directly in equity		_	(752)	5,565	4,813
Dividend	25		_	(1,597)	(1,597)
Balance at 31 December 2022		24,621	(822)	35,942	59,741
Balance at 1 January 2021 Total comprehensive income for the year:		24,621	64	29,175	53,860
Profit for the year Other comprehensive income: Exchange differences on translating foreign		_	_	4,396	4,396
subsidiaries		_	(134)	-	(134)
Total comprehensive income for the year Total transactions with owners, recognised directly in equity		_	(134)	4,396	4,262
Dividend	25			(1,597)	(1,597)
Balance at 31 December 2021		24,621	(70)	31,974	56,525
		No	Share capita \$'000	l earnings	Total equity \$'000
Company Balance at 1 January 2022 Total comprehensive income for the year:			24,621	18,181	42,802
Profit for the year			-	- 2,004	2,004
Total comprehensive income for the year Total transactions with owners, recognise	ed		-	2,004	2,004
directly in equity Dividend		2	5	(1,597)	(1,597)
Balance at 31 December 2022			24,621	18,588	43,209
Balance at 1 January 2021 Total comprehensive income for the year:			24,621	18,266	42,887
Profit for the year			-	- 1,512	1,512
Total comprehensive income for the year				- 1,512	1,512
Total transactions with owners, recognise	ed				
directly in equity Dividend		2	5	- (1,597)	(1,597)
Balance at 31 December 2021			24,621	18,181	42,802

The accompanying notes form an integral part of these financial statements.

Consolidated Statement of Cash Flows

For The Financial Year Ended 31 December 2022

	Note	2022	2021
	-	\$'000	\$'000
Operating activities Profit before income tax		7,144	5,647
Front before income tax		7,144	5,047
Adjustments for:			
Loss allowance (reversed)/made for trade receivables	8	(36)	127
Write-down/(Write-back) of obsolete inventories	7	267	(49)
Bad debt written off, non-trade	18	_	81
Property, plant and equipment written off	18	42	67
Deferred grant income-JSS Deferred grant income		(51)	(68)
Interest expense	17	398	433
Interest income	16	(274)	(51)
Depreciation of property, plant and equipment	4	1,981	2,064
Amortisation of right-of-use assets	5	994	1,027
Impairment on non-financial assets	18	_	295
Impairment on plant and machinery	18	_	40
Gain on termination/remeasurement of ROU	4.0	- (440)	(54)
Gain on disposal of property, plant and equipment	16 _	(412)	(30)
Operating cash flows before movements in working capital Changes in working capital:		10,053	9,529
Inventories		(1,105)	(1,043)
Trade and other receivables		255	(305)
Trade and other payables	-	482	(738)
Cash generated from operations		9,685	7,443
Income taxes paid	-	(1,306)	(913)
Net cash generated from operating activities	_	8,379	6,530
Lanca and the second of the se			
Investing activities Purchase of property, plant and equipment	4.3	(826)	(1,785)
Purchase of right-of-use assets	5	(95)	(1,763)
Placements of fixed deposits	O	(14,575)	(2,672)
Proceeds from disposal of property, plant and equipment		520	38
Deferred capital grant	10	_	40
Interest received	_	88	48
Net cash used in investing activities	_	(14,888)	(5,355)
Financing activities			
Dividend paid	25	(1,597)	(1,597)
Repayment of lease liabilities	11	(792)	(863)
Interest received from pledged deposits Interest paid	11	(392)	3 (427)
	-	` '	
Net cash used in financing activities	_	(2,781)	(2,884)
Net change in cash and cash equivalents		(9,290)	(1,709)
Cash and cash equivalents at beginning of financial year		22,298	24,073
Net effect of exchange rate changes on the cash and cash equivalents held in			,
foreign currencies		(377)	(66)
Cash and cash equivalents at end of financial year	9.1	12,631	22,298
	-		

The accompanying notes form an integral part of these financial statements.

For The Financial Year Ended 31 December 2022

These notes form an integral part of and should be read in conjunction with the accompanying financial statements.

1. **General corporate information**

LHT Holdings Limited (the "Company") (Registration number 198003094E) is a limited liability company incorporated and domiciled in Singapore. The Company is listed on the mainboard of the Singapore Exchange Securities Trading Limited ("SGX-ST"), with its principal place of business and registered office at 27 Sungei Kadut Street 1, Singapore 729335.

The principal activities of the Company are those of manufacturing and trading of wooden pallets and timber-related products. The principal activities of the subsidiaries are set out in Note 6 to the financial

2. Summary of significant accounting policies

2.1 **Basis of preparation**

The financial statements have been drawn up in accordance with Singapore Financial Reporting Standards (International) ("SFRS(I)s") and are prepared under the historical cost convention, except as disclosed in the accounting policies below.

The individual financial statements of each Group entity are measured and presented in the currency of the primary economic environment in which the entity operates (its functional currency). The consolidated financial statements of the Group, the statement of financial position and statement of changes in equity of the Company are presented in Singapore dollar ("\$"), which is the functional currency of the Company and the presentation currency for the consolidated financial statements and all values presented are rounded to the nearest thousand ("\$'000") as indicated.

The preparation of financial statements in compliance with SFRS(I)s requires management to make judgements, estimates and assumptions that affect the Group's application of accounting policies and reported amounts of assets, liabilities, revenue and expenses. Although these estimates are based on management's best knowledge of current events and actions, actual results may differ from those estimates. The areas where such judgements or estimates have the most significant effect on the financial statements are disclosed in Note 3 to the financial statements.

Changes in accounting policies

New standards, amendments and interpretations effective from 1 January 2022

The standards, amendments to standards, and interpretations, issued by Accounting Standards Council Singapore ("ASC") that will apply for the first time by the Group are not expected to impact the Group as they are either not relevant to the Group's business activities or require accounting which is consistent with the Group's current accounting policies.

New Standards, amendments and interpretations issued but not yet effective

There are a number of standards, amendments to standards, and interpretations, which have been issued by ASC that are effective in future accounting periods and the Group has not decided to early adopt. The Group does not expect any of these standards upon adoption will have a material impact to the Group.

For The Financial Year Ended 31 December 2022

Summary of significant accounting policies (Continued) 2.

2.2 **Basis of consolidation**

The consolidated financial statements incorporate the financial statements of the Company and its subsidiaries. Subsidiaries are entities over which the Group has control. The Group controls an investee if the Group has power over the investee, exposure to variable returns from its involvement with the investee, and the ability to use its power to affect those variable returns. Control is reassessed whenever facts and circumstances indicate that there may be a change in any of these elements of control.

Subsidiaries are consolidated from the date on which the Group obtains control over the investee and cease from consolidation when the control is lost. Control is reassessed whenever the facts and circumstances indicate that they may be a change in the elements of control.

All intra-group balances and transactions and any unrealised income and expenses arising from intra-group transactions are eliminated on consolidation. Unrealised losses are also eliminated unless the transaction provides an impairment indicator of the transferred asset.

The financial statements of the subsidiaries are prepared for the same financial year as that of the Company, using consistent accounting policies. Where necessary, accounting policies of subsidiaries are changed to ensure consistency with the policies adopted by other members of the Group.

Changes in the Group's interest in a subsidiary that do not result in a loss of control are accounted for as equity transactions. The carrying amounts of the Group's interests and the non-controlling interests are adjusted to reflect the changes in their relative interests in the subsidiary. Any difference between the amount by which the non-controlling interests are adjusted and the fair value of the consideration paid or received is recognised directly in equity and attributed to owners of the Company.

When the Group loses control of a subsidiary it derecognises the assets and liabilities of the subsidiary. The profit or loss on disposal is calculated as the difference between (i) the aggregate of the fair value of the consideration received and the fair value of any retained interest and (ii) the previous carrying amount of the assets and liabilities of the subsidiary. Amounts previously recognised in other comprehensive income in relation to the subsidiary are accounted for (i.e. reclassified to profit or loss or transferred directly to retained earnings) in the same manner as would be required if the relevant assets or liabilities were disposed of. The fair value of any investments retained in the former subsidiary at the date when control is lost is regarded as the fair value on initial recognition for subsequent accounting under SFRS(I) 9 or, when applicable, the cost on initial recognition of an investment in an associate or joint venture.

In the separate financial statements of the Company, investments in subsidiaries are carried at cost less any impairment loss that has been recognised in profit or loss.

2.3 Property, plant and equipment

All items of property, plant and equipment are initially recognised at cost. The cost includes its purchase price and any costs directly attributable to bringing the asset to the location and condition necessary for it to be capable of operating in the manner intended by management. Dismantlement, removal or restoration costs are included as part of the cost if the obligation for dismantlement, removal or restoration is incurred as a consequence of acquiring or using the property, plant and equipment.

Subsequent expenditure on an item of property, plant and equipment is added to the carrying amount of the item if it is probable that future economic benefits associated with the item will flow to the Group and the cost can be measured reliably. All other costs of servicing are recognised in profit or loss when incurred.

For The Financial Year Ended 31 December 2022

2. Summary of significant accounting policies (Continued)

2.3 Property, plant and equipment (Continued)

Property, plant and equipment are subsequently stated at cost less accumulated depreciation and any accumulated impairment losses.

Depreciation on property, plant and equipment is calculated using the straight-line method to allocate the depreciable amounts over their estimated useful lives, on the following bases:

Leasehold properties

Over the lease terms ranging from 26 – 99 years

Plant and machinery Office furniture, fittings and equipment Motor vehicles and forklifts Rental pallets 5 - 20 years 5 years 5 & 10 years 5 years

No depreciation is charged on construction-in-progress as they are not yet ready for their intended use as at the end of the financial year.

The carrying values of property, plant and equipment are reviewed for impairment when events or changes in circumstances indicate that the carrying value may not be recoverable.

The estimated useful lives, residual values and depreciation methods are reviewed, and adjusted as appropriate, at the end of each financial year.

An item of property, plant and equipment is derecognised upon disposal or when no future economic benefits are expected from its use or disposal.

The gain or loss arising on disposal or retirement of an item of property, plant and equipment is determined as the difference between the sales proceeds and the carrying amount of the asset and is recognised in profit or loss.

2.4 Impairment of non-financial assets (excluding inventories)

At the end of each financial year, the Group reviews the carrying amounts of its non-financial assets to determine whether there is any indication that those assets have suffered an impairment loss. If any such indication exists, the recoverable amount of the asset is estimated in order to determine the extent of the impairment loss (if any). Where it is not possible to estimate the recoverable amount of an individual asset, the Group estimates the recoverable amount of the cash-generating unit to which the asset belongs.

The recoverable amount of an asset or cash-generating unit is the higher of its fair value less costs to sell and its value-in-use. In assessing value-in-use, the estimated future cash flows are discounted to their present value using a pre-tax discount rate that reflects current market assessments of the time value of money and the risks specific to the asset.

If the recoverable amount of an asset (or cash-generating unit) is estimated to be less than its carrying amount, the carrying amount of the asset (cash-generating unit) is reduced to its recoverable amount. An impairment loss is recognised immediately in profit or loss.

Where an impairment loss subsequently reverses, the carrying amount of the asset (cash-generating unit) is increased to the revised estimate of its recoverable amount, but so that the increased carrying amount does not exceed the carrying amount that would have been determined had no impairment loss been recognised for the asset (cash-generating unit) in prior years. A reversal of an impairment loss is recognised immediately in profit or loss.

For The Financial Year Ended 31 December 2022

Summary of significant accounting policies (Continued) 2.

2.5 **Financial instruments**

The Group recognises a financial asset or a financial liability in its statements of financial position when, and only when, the Group becomes a party to the contractual provisions of the instrument.

Financial assets

The Group classifies its financial assets as amortised cost in accordance with the Group's business model for managing the financial assets as well as the contractual terms of the cash flows of the financial asset. The Group's accounting policy for amortised cost is as follows:

Amortised cost

These assets arise principally from the provision of goods and services to customers (e.g. trade and other receivables), but also incorporate other types of financial assets where the objective is to hold these assets in order to collect contractual cash flows and the contractual cash flows are solely payments of principal and interest. They are initially recognised at fair value plus transaction costs that are directly attributable to their acquisition or issue, and are subsequently carried at amortised cost using the effective interest rate method, less provision for impairment. Interest income from these financial assets is included in interest income using the effective interest rate method.

Impairment provisions for trade receivables are recognised based on the simplified approach within SFRS(I) 9 using the lifetime expected credit losses. The Group has established expected credit loss model based on its historical credit loss experience, adjusted for forward-looking factors specific to the debtors and the economic environment. For trade receivables, which are reported net, such provisions are recorded in a separate provision account with the loss being recognised in the statement of comprehensive income. On confirmation that the trade receivable will not be collectable, the gross carrying value of the asset is written off against the associated provision.

Impairment provisions for other receivables are recognised based on a forward looking expected credit loss model. The methodology used to determine the amount of the provision is based on whether at the end of each financial year, there has been a significant increase in credit risk since initial recognition of the financial asset. In assessing whether the credit risk on a financial asset has increased significantly since initial recognition, the Group compares the risk of a default occurring on the financial asset as at the end of each financial year with the risk of a default occurring on the financial asset as at the date of initial recognition. For those where the credit risk has not increased significantly since initial recognition of the financial asset, twelve month expected credit losses along with gross interest income are recognised. For those for which credit risk has increased significantly, lifetime expected credit losses along with the gross interest income are recognised. For those that are determined to be credit impaired, lifetime expected credit losses along with interest income on a net basis are recognised.

The Group's financial assets measured at amortised cost comprise trade and other receivables (excluding GST/VAT receivables and prepayments), fixed deposits and cash and cash equivalents in the statements of financial position.

For The Financial Year Ended 31 December 2022

Summary of significant accounting policies (Continued) 2.

2.5 Financial instruments (Continued)

Financial assets (Continued)

Definition of default

The Group considers the following as constituting an event of default for internal credit risk management purposes as historical experience indicates that receivables that meet either of the following criteria are generally not recoverable.

- When there is a breach of financial covenants by the counterparty; or
- Information developed internally or obtained from external sources indicates that the debtor is unlikely to pay its creditors, including the Group, in full (without taking into account any collaterals held by the Group).

Irrespective of the above analysis, the Group considers whether default has occurred when a financial asset is more than 90 days past due unless the Group has reasonable and supportable information to demonstrate that a more lagging default criterion is more appropriate.

Credit-impaired financial assets

At the end of each financial year, the Group assesses whether financial assets carried at amortised cost are credit-impaired. A financial asset is credit-impaired when one or more events that have a detrimental impact on the estimated future cash flows of that financial asset have occurred.

Derecognition of financial assets

The Group derecognises a financial asset only when the contractual rights to the cash flows from the asset expire, or it transfers the financial asset and substantially all the risks and rewards of ownership of the asset to another entity.

Financial liabilities and equity instruments

Classification as debt or equity

Financial liabilities and equity instruments issued by Group are classified according to the substance of the contractual arrangements entered into and the definitions of a financial liability and an equity instrument.

Equity instruments

An equity instrument is any contract that evidences a residual interest in the assets of the Group after deducting all of its liabilities. Equity instruments are recorded at the proceeds received, net of direct issue costs. The Group classifies ordinary shares as equity instruments.

Financial liabilities

The Group classifies all financial liabilities as subsequently measured at amortised cost.

For The Financial Year Ended 31 December 2022

2. Summary of significant accounting policies (Continued)

2.5 Financial instruments (Continued)

Financial liabilities and equity instruments (Continued)

Trade and other payables

Trade and other payables, excluding deferred capital grant, advances from customers, unutilised leave and GST/VAT payables, are initially measured at fair value, net of transaction costs, and are subsequently measured at amortised cost, where applicable, using the effective interest method.

Borrowings

Interest-bearing loans are initially measured at fair value, net of transaction costs and subsequently measured at amortised cost, using the effective interest method. Any difference between the proceeds (net of transaction costs) and the settlement or redemption of borrowings is recognised over the term of the borrowings in accordance with the Group's accounting policy for borrowing costs (Note 2.13).

Borrowings are presented as current liabilities unless the Group has an unconditional right to defer settlement for at least 12 months after the end of the financial year, in which case they are presented as non-current liabilities.

Financial guarantee contract

The Company issued corporate guarantees to bank and financial institutions for borrowings of certain subsidiaries and its subsidiary issued bankers guarantee to its customers. These guarantees qualify as financial guarantee because the Company is required to reimburse the bank and financial institutions if these subsidiaries breach any repayment term.

Financial guarantee contract liabilities are measured initially at their fair values, net of transaction costs. Financial guarantee contracts are subsequently measured at the higher of:

- premium received on initial recognition less the cumulative amount of income recognised in accordance with the principles of SFRS(I) 15; and
- b) the amount of loss provisions determined in accordance with SFRS(I) 9.

Derecognition of financial liabilities

The Group derecognises financial liabilities when, and only when, the Group's obligations are discharged, cancelled or they expire. The difference between the carrying amount and the consideration paid is recognised in profit or loss.

Inventories 2.6

Inventories are stated at the lower of cost and net realisable value. Costs comprise direct materials and, where applicable, direct labour costs and those overheads that have been incurred in bringing the inventories to their present location and condition. Direct materials cost is calculated using the first-in, first-out basis. The Group adopts a periodic inventory accounting system, using an event-driven business process management system ("EDBPM"). Standard unit costs of the inventories are computed using Microsoft Access database system and manually entered into the EDBPM on a semi-annual basis. Net realisable value represents the estimated selling price less all estimated costs of completion and costs to be incurred in marketing, selling and distribution. Obsolete and slow moving items are written down to lower of cost and net realisable value.

For The Financial Year Ended 31 December 2022

2. Summary of significant accounting policies (Continued)

2.7 Cash and cash equivalents

Cash and cash equivalents in the statements of financial position comprise cash on hand, demand deposits and short-term, highly liquid investments which are readily convertible to known amounts of cash and are subject to an insignificant risk of changes in value. For the purpose of the consolidated statement of cash flows, cash and cash equivalents comprise cash on hand, and bank balances.

2.8 **Provisions**

Provisions are recognised when the Group has a present legal or constructive obligation as a result of a past event, it is probable that the Group will be required to settle the obligation, and a reliable estimate can be made of the amount of the obligation.

The amount recognised as a provision is the best estimate of the consideration required to settle the present obligation at the end of the financial year, taking into account the risks and uncertainties surrounding the obligation. Where a provision is measured using the cash flows estimated to settle the present obligation, its carrying amount is the present value of those cash flows.

When some or all of the economic benefits required to settle a provision are expected to be recovered from a third party, the receivable is recognised as an asset if it is virtually certain that reimbursement will be received and the amount of the receivable can be measured reliably. The increase in the provision due to the passage of time is recognised in profit or loss.

Changes in the estimated timing or amount of the expenditure or discount rate are recognised in profit or loss when the changes arise.

2.9 **Dividend**

Dividend to the Company's equity holders are recognised when the dividends are declared and approved for payment. Interim dividends are recorded in the financial year in which they are declared payable. Final dividend is recorded in the financial year in which the dividend is approved by the shareholders.

2.10 Leases

As lessee

All leases are accounted for by recognising a right-of-use asset and a lease liability except for:

- leases of low value assets; and
- leases with a duration of twelve months or less.

The payments for leases of low value assets and short-term leases are recognised as an expense on a straight-line basis over the lease term.

For The Financial Year Ended 31 December 2022

Summary of significant accounting policies (Continued) 2.

2.10 Leases (Continued)

As lessee (Continued)

Initial measurement

Lease liabilities are measured at the present value of the contractual payments due to the lessor over the lease term, with the discount rate determined by reference to the rate inherent in the lease unless this is not readily determinable, in which case the Group's incremental borrowing rate on commencement of the lease is used.

Variable lease payments are only included in the measurement of the lease liability if it is depending on an index or rate. In such cases, the initial measurement of the lease liability assumes the variable element will remain unchanged throughout the lease term. Other variable lease payments are expensed in the period to which they relate.

On initial recognition, the carrying amount of lease liabilities also includes:

- amounts expected to be payable under any residual value guarantee;
- the exercise price of any purchase option granted in favour of the Group if it is reasonably certain to assess that option; and
- any penalties payables for terminating the lease, if the term of the lease has been estimated on the basis of termination option being exercised.

Right-of-use assets are initially measured at the amount of lease liabilities, reduced by any lease incentives received and increased for:

- lease payments made at or before commencement of the lease;
- initial direct costs incurred; and
- the amount of any provision recognised where the Group is contractually required to dismantle, remove or restore the leased asset.

The Group presents the right-of-use assets and lease liabilities separately from other assets and other liabilities in the statements of financial position.

Subsequent measurement

Right-of-use assets are subsequently measured at cost less any accumulated depreciation, any accumulated impairment loss and, if applicable, adjusted for any remeasurement of the lease liabilities. The right-of-use assets under cost model are depreciated on a straight-line basis over the shorter of either the remaining lease term or the remaining useful life of the right-of-use assets. If the lease transfers ownership of the underlying asset by the end of the lease term or if the cost of the right-of-use asset reflects that the Group will exercise the purchase option, the right-of-use assets are depreciated over the useful life of the underlying asset.

For The Financial Year Ended 31 December 2022

2. Summary of significant accounting policies (Continued)

2.10 Leases (Continued)

As lessee (Continued)

Subsequent measurement (Continued)

The useful life of the right-of-use assets are as follows:

Leasehold land

Leasehold buildings

Plant and machinery Motor vehicles and forklifts Over the unexpired lease terms ranging from 1 to 57 years Over the unexpired lease terms ranging from 1 to 57 years 5 years 5 & 10 years

The carrying amount of right-of-use assets are reviewed for impairment when events or changes in circumstances indicate that the right-of-use asset may be impaired. The accounting policy on impairment is as described in Note 2.4 to the financial statements.

Subsequent to initial measurement, lease liabilities are adjusted to reflect interest charged at a constant periodic rate over the remaining lease liabilities, lease payment made and if applicable, account for any remeasurement due to reassessment or lease modifications.

After the commencement date, interest on the lease liabilities are recognised in profit or loss, unless the costs are eligible for capitalisation in accordance with other applicable standards.

When the Group revises its estimate of any lease term (i.e. probability of extension or termination option being exercised), it adjusts the carrying amount of the lease liability to reflect the payments over the revised term. The carrying amount of lease liabilities is similarly revised when the variable element of the future lease payment dependent on a rate or index is revised. In both cases, an equivalent adjustment is made to the carrying amount of the right-of-use assets. If the carrying amount of the right-of-use assets is reduced to zero and there is a further reduction in the measurement of lease liabilities, the remaining amount of the remeasurement is recognised directly in profit or loss.

When the Group renegotiates the contractual terms of a lease with the lessor, the accounting treatment depends on the nature of the modification:

- If the renegotiation results in one or more additional assets being leased for an amount commensurate with the standalone price for the additional right-of-use obtained, the modification is accounted for as a separate lease in accordance with the above policy;
- In all other cases where the renegotiation increases the scope of the lease (i.e. extension to the lease term, or one or more additional assets being leased), the lease liability is remeasured using the discount rate applicable on the modification date, with the right-of-use asset being adjusted by the same amount;
- If the renegotiation results in a decrease in scope of the lease, both the carrying amount of the lease liability and right-of-use asset are reduced by the same proportion to reflect the partial or full termination of the lease with any difference being recognised in profit or loss. The lease liability is then further adjusted to ensure its carrying amount reflects the amount of the renegotiated payments over the renegotiated term, with the modified lease payments discounted at the rate applicable on the modification date. The right-of-use asset is adjusted by the same amount.

For The Financial Year Ended 31 December 2022

2. Summary of significant accounting policies (Continued)

2.10 Leases (Continued)

As lessor

When the Group is a lessor, it determines whether each lease entered is a finance or an operating lease at the lease inception date and reassessed only if there is a lease modification. A lease is classified as a finance lease if it transfers substantially all the risks and rewards incidental to ownership of an underlying asset. Whereas, it is classified as an operating lease if it does not transfer substantially all the risks and rewards incidental to ownership of an underlying asset.

If the lease arrangement contains lease and non-lease components, the Group applies the principles within SFRS(I) 15 to allocate consideration in the lease arrangement.

The Group recognises lease payments under operating leases as income on a straight-line basis over the lease term unless another systematic basis is more representative of the pattern in which benefit from the use of the underlying asset is diminished. The lease payment recognised is included as part of "Revenue from rental - pallet rental" and "Other income". Initial direct cost incurred in negotiating and arranging an operating lease are added to the carrying amount of the underlying asset and recognised as expense over the lease term on the same basis as lease income.

Any modification to an operating lease is accounted for as a new lease from the effective date of the modification, considering any prepaid or accrued lease payments relating to the original lease as part of the lease payments for the new lease.

2.11 Revenue recognition

Revenue is recognised when a performance obligation is satisfied. Revenue is measured based on consideration of which the Group expects to be entitled in exchange for transferring promised goods or services to a customer. Most of the Group's revenue is derived from fixed price contracts and therefore, the amount of revenue earned for each contract is determined by reference to those fixed prices.

The Group's contract liabilities represent advance consideration received from customers as at the end of each financial year and generally would be utilised within 12 months.

Sale of goods

Revenue from the sale of goods is recognised at point in time when the goods are delivered to customers and all criteria for acceptance has been met. For oversea sales, performance obligations are satisfied when the control of products (i.e. risk of obsolescence and loss of shipment) are transferred to the customers.

Payments from lessee, operating leases

The Group, as a lessor, leases its pallets and premises under operating leases to non-related parties. Lease payments from operating leases are recognised as income on a straight-line basis (Note 2.10).

Waste collection income

Waste collection income from waste wood collection is recognised at point in time when collection services are provided.

For The Financial Year Ended 31 December 2022

2. Summary of significant accounting policies (Continued)

2.11 Revenue recognition (Continued)

Service income

Heat treatment, utilities income, logistic service income and other service income are recognised at point in time when services are provided.

Interest income

Interest income is accrued on a time basis, by reference to the principal outstanding and at the effective interest rate applicable.

2.12 Employee benefits

Defined contribution plans

Payments to defined contribution plans are charged as an expense in the period in which the related service is performed. Defined contribution plans are post-employment benefit plans under which the Group pays fixed contributions into state-managed retirement benefit schemes, such as the Singapore Central Provident Fund, and has no legal and constructive obligation to pay further once the payments are made.

Employee leave entitlements

Employee entitlements to annual leave are recognised when they accrue to employees. A provision is made for the estimated undiscounted liability for annual leave expected to be settled wholly within 12 months from the end of the financial year as a result of services rendered by employees up to the end of the financial year.

2.13 Borrowing costs

Borrowing costs are recognised in profit or loss in the period in which they are incurred using the effective interest method.

2.14 Taxes

Income tax expense represents the sum of the tax currently payable and deferred tax.

Current income tax

Current income tax expense is the amount of income tax payable in respect of the taxable profit for a period. Current income tax liabilities for the current and prior periods shall be measured at the amount expected to be paid to the taxation authorities, using the tax rates and tax laws in the countries where the Group operates, that have been enacted or substantively enacted by the end of the financial year. Management evaluates its income tax provisions on periodical basis.

Current income taxes are recognised in profit or loss, except to the extent that the tax relates to items recognised outside profit or loss, either in other comprehensive income or directly in equity.

For The Financial Year Ended 31 December 2022

Summary of significant accounting policies (Continued) 2.

2.14 Taxes (Continued)

Deferred tax

Deferred tax is recognised on all temporary differences between the carrying amounts of assets and liabilities in the financial statements and the corresponding tax bases of asset and liabilities, except when the temporary difference arises from the initial recognition of goodwill or other assets and liabilities that is not a business combination and affects neither the accounting profit nor taxable profit.

Deferred tax liabilities are recognised for all taxable temporary differences associated with investments in subsidiaries, except where the Group is able to control the timing of reversal of the temporary difference and it is probable that the temporary difference will not reverse in the foreseeable future. Deferred tax assets are recognised for all deductible temporary differences to the extent that it is probable that taxable profit will be available against which the temporary difference can be utilised.

The carrying amount of deferred tax assets is reviewed at the end of each financial year and reduced to the extent that it is no longer probable that sufficient taxable profits will be available to allow all or part of the asset to be recovered.

Deferred tax assets and liabilities are measured using the tax rates expected to apply for the period when the asset is realised or the liability is settled, based on tax rate and tax law that have been enacted or substantially enacted by the end of the financial year. The measurement of deferred tax reflects the tax consequences that would follow from the manner in which the Group expects to recover or settle its assets and liabilities, except for investment properties at fair value which are presumed to be recovered through sale.

Deferred tax assets and liabilities are offset when there is a legally enforceable right to set off current tax assets against current tax liabilities and when they relate to income taxes levied by the same taxation authority and the Group intends to settle its current tax assets and liabilities on a net basis.

Deferred tax is recognised in profit or loss, except when it relates to items recognised outside profit or loss, in which case the tax is also recognised either in other comprehensive income or directly in equity, or where it arises from the initial accounting for a business combination. Deferred tax arising from a business combination, is taken into account in calculating goodwill on acquisition.

Sales tax

Revenue, expenses and assets are recognised net of the amount of sales tax except:

- when the sales tax that is incurred on purchase of assets or services is not recoverable from the tax authorities, in which case the sales tax is recognised as part of cost of acquisition of the asset or as part of the expense item as applicable; and
- receivables and payables that are stated with the amount of sales tax included.

The net amount of sales tax recoverable from, or payable to, the taxation authority is included as part of receivables or payables in the statement of financial position.

For The Financial Year Ended 31 December 2022

2. Summary of significant accounting policies (Continued)

2.15 Foreign currency transactions and translation

In preparing the financial statements of the individual entities, transactions in currencies other than the entity's functional currency ("foreign currencies") are recorded at the rate of exchange prevailing on the date of the transaction. At the end of each financial year, monetary items denominated in foreign currencies are retranslated at the rates prevailing at the end of each financial year. Non-monetary items carried at fair value that are denominated in foreign currencies are retranslated at the rates prevailing on the date when the fair value was determined. Non-monetary items that are measured in terms of historical cost in a foreign currency are not retranslated.

Exchange differences arising on the settlement of monetary items, and on retranslation of monetary items are included in profit or loss for the period. Exchange differences arising on the retranslation of non-monetary items carried at fair value are included in profit or loss for the period except for differences arising on the retranslation of non-monetary items in respect of which gains and losses are recognised directly in equity. For such non-monetary items, any exchange component of that gain or loss is also recognised directly in equity.

For the purpose of presenting consolidated financial statements, the assets and liabilities of the Group's foreign operations (including comparatives) are expressed in Singapore dollar using exchange rates prevailing at the end of the financial year. Income and expense items (including comparatives) are translated at the average exchange rates for the period, unless exchange rates fluctuated significantly during that period, in which case the exchange rates at the dates of the transactions are used. Exchange differences arising, are recognised initially in other comprehensive income and accumulated in the Group's currency translation reserve.

On consolidation, exchange differences arising from the translation of the net investment in foreign entities (including monetary items that, in substance, form part of the net investment in foreign entities), and of borrowings and other currency instruments designated as hedges of such investments, are taken to the currency translation reserve.

On disposal of a foreign operation, the accumulated currency translation reserve relating to that operation is reclassified to profit or loss.

2.16 Segment reporting

Operating segments are reported in a manner consistent with the internal reporting provided to the chief operating decision-maker. The chief operating decision-maker, who is responsible for allocating resources and assessing performance of the operating segments, has been identified as the group of executive directors and the managing director who make strategic decisions.

2.17 Government grants

Government grants are recognised at their fair value where there is reasonable assurance that the grant will be received and all attaching conditions will be complied with.

Where the grant relates to an asset, the fair value is recognised as deferred capital grant on the statements of financial position and is amortised to profit or loss over the expected useful life of the relevant asset by equal instalment. The deferred capital grant recognised is included as part of "Trade and other payables".

For The Financial Year Ended 31 December 2022

Summary of significant accounting policies (Continued) 2.

2.17 Government grants (Continued)

Where the grants relate to expenditures, which are not capitalised, the fair value of grants are credited to profit or loss as and when the underlying expenses are included and recognised in profit or loss to match such related expenditures. Grants which are receivables in relation to expenses to be incurred in a subsequent financial period, are included as deferred government grants and classified as current assets and current liabilities in the statements of financial position.

2.18 Contingencies

A contingent liability is:

- a possible obligation that arises from past events and whose existence will be confirmed only by the occurrence or non-occurrence of one or more uncertain future events not wholly within the control of the Group; or
- a present obligation that arises from past events but is not recognised because: (b)
 - it is not probable that an outflow of resources embodying economic benefits will be required to settle the obligation; or
 - (ii) the amount of the obligation cannot be measured with sufficient reliability.

A contingent asset is a possible asset that arises from past events and whose existence will be confirmed only by the occurrence or non-occurrence of one or more uncertain future events not wholly within the control of the Group.

Contingencies are not recognised on the statements of financial position, except for contingent liabilities assumed in a business combination that are present obligations and for which the fair value can be reliably determined.

3. Critical accounting judgements and key sources of estimation uncertainty

In the application of the Group's and the Company's accounting policies, which are described in Note 2, management made judgements, estimates and assumptions about the carrying amounts of assets and liabilities that were not readily apparent from other sources. The estimates and associated assumptions were based on historical experience and other factors that were considered to be reasonable under the circumstances. Actual results may differ from these estimates.

These estimates and underlying assumptions are reviewed on an ongoing basis. Revisions to accounting estimates are recognised in the period in which the estimate is revised if the revision affects only that period, or in the period of the revision and future periods if the revision affects both current and future periods.

3.1 Critical judgements made in applying the accounting policies

The followings are the critical judgements, apart from those involving estimations (see below) that management has made in the process of applying the Group's accounting policies and which have a significant effect on the amounts recognised in the financial statements.

For The Financial Year Ended 31 December 2022

3. Critical accounting judgements and key sources of estimation uncertainty (Continued)

3.1 Critical judgements made in applying the accounting policies (Continued)

Determine the lease term

The Group and the Company leases leasehold land, leasehold buildings, plant and machinery, motor vehicles and forklifts from non-related parties. Included in the lease arrangement, there are extension and termination option held and exercisable only by the Group and the Company for leasehold buildings and forklifts. In determining the lease term, management considers the likelihood of either to exercise the extension option, or not to exercise the termination option. Management considers the economic factors surrounding the circumstances on whether to extend the lease, including weighing the benefits against the penalty and costs relating to the termination.

Management has included the Group's and the Company's potential cash outflows of \$116,000 and \$116,000 (2021: \$171,000 and \$171,000) respectively in the measurement of lease liabilities for leasehold buildings and forklifts, as it is reasonably certain that the extension option will be exercised. The assessment on lease terms is reviewed at the end of each reporting period if there is a significant change in the Group's intention, business plan or other circumstances unforeseen since it was first estimated.

3.2 Key sources of estimation uncertainty

The key assumptions concerning the future, and other key sources of estimation uncertainty at the end of the financial year, that have a significant risk of causing a material adjustment to the carrying amounts of assets and liabilities within the next financial year, are discussed below.

Impairment of investments in subsidiaries

At the end of the financial year, an assessment is made on whether there is indication that the investments in subsidiaries are impaired. The management's assessment for impairment of investments in subsidiaries is based on the estimation of value-in-use of the cash-generating unit ("CGU") by forecasting the expected future cash flows using a suitable discount rate in order to calculate the present value of those cash flows.

The Company's carrying amounts of investments in subsidiaries as at 31 December 2022 was \$10,300,000 (2021: \$10,300,000).

Write-down for inventories

Inventories are stated at the lower of cost and net realisable value. Cost is determined primarily using the first-in, first-out method. The Group reviews the ageing analysis of inventories semiannually and makes provision for obsolete and slow-moving inventory items identified that are no longer suitable for sale. The net realisable value for such inventories is estimated based primarily on the latest invoice prices and current market conditions. Possible changes in these estimates could result in revisions to the valuation of inventories.

During the financial year, the Group has recognised a write-down of \$267,000 (2021: a reversal of \$49,000, being part of an inventory write-down made in the previous financial years, as the inventories has been realised during the financial year).

The carrying amount of the Group's and the Company's inventories as at 31 December 2022 was \$6,724,000 (2021: \$5,886,000) and \$4,211,000 (2021: \$3,437,000) respectively.

For The Financial Year Ended 31 December 2022

Critical accounting judgements and key sources of estimation uncertainty (Continued) 3.

3.2 Key sources of estimation uncertainty (Continued)

(iii) Depreciation of property, plant and equipment

> The Group and the Company depreciate the property, plant and equipment, using the straight-line method, over their estimated useful lives after taking into account their estimated residual values. The estimated useful life reflects management's estimate of the periods that the Group and the Company intend to derive future economic benefits from the use of the Group's and the Company's property, plant and equipment. The residual values reflect management's estimated amount that the Group and the Company would currently obtain from the disposal of the asset, after deducting the estimated costs of disposal, as if the asset was already of the age and in the condition expected at the end of its useful life. Changes in the expected level of usage and technological developments could affect the economics, useful lives and the residual values of these assets which could then consequentially impact future depreciation charges.

> The carrying amount of the Group's and the Company's property, plant and equipment was \$7,277,000 (2021: \$8,635,000) and \$2,036,000 (2021: \$2,515,000) respectively.

(iv) Loss allowance for trade and other receivables

The Group uses the simplified approach to calculate expected credit losses ("ECLs") for trade receivables. The provision rates are based on various customer's historical observed default rates.

The Group will consider and assess the historical credit loss experience with forward-looking information. At the end of each financial year, the historical observed default rates are updated and changes in the forward-looking estimates are analysed. The assessment of the correlation between historical observed default rates, forecast economic conditions and ECLs is a significant estimate. The amount of ECLs is sensitive to changes in circumstances and of forecast economic conditions. The Group's historical credit loss experience and forecast of economic conditions may also not be representative of customer's actual default in the future.

Other than trade receivables, the Group and the Company assess the credit risk of other receivables at each financial year on an individual basis, to determine whether or not there have been significant increases in credit risk since the initial recognition of these assets. To determine whether there is a significant increase in credit risks, the Group and the Company consider factors such as the probability of insolvency or significant financial difficulties of the debtors and default or significant delay in payments. Where there is a significant increase in credit risk, the Group and the Company determine the lifetime expected credit loss by considering the loss given default, the probability of default and exposure at default assigned to each counterparty customer. The financial assets are written off either partially or in full when there is no realistic prospect of recovery. This is generally the case when the Group and the Company determine that the debtor does not have assets or sources of income that could generate sufficient cash flows to repay the amount subject to the write-offs.

The carrying amount of the Group's and the Company's trade and other receivables (excluding GST/VAT receivables, loss allowance for non-financial assets and prepayment) was \$6,126,000 (2021: \$6,214,000) and \$5,032,000 (2021: \$6,265,000) respectively.

For The Financial Year Ended 31 December 2022

3. Critical accounting judgements and key sources of estimation uncertainty (Continued)

3.2 Key sources of estimation uncertainty (Continued)

Impairment of property, plant and equipment

The Group carries out impairment assessment for property, plant and equipment where there is indication of an impairment. When assessing impairment, management determines the recoverable amount of an asset or cash generating unit, which is the higher of its fair value less costs of disposal and its value in use. Estimating the recoverable amounts requires the Group to determine a suitable sales growth rate, gross margin, discount rate and to make an estimate of the expected future cash flows from the cash-generating unit in order to calculate the present value of those cash flows.

During the financial year, an impairment loss of \$Nil (2021: \$40,000) was recognised. Further information is disclosed in Note 4 to the financial statements.

The carrying amount of the Group's and the Company's property, plant and equipment was \$7,277,000 (2021: \$8,635,000) and \$2,036,000 (2021: \$2,515,000) respectively.

Property, plant and equipment

			Office				
			furniture,	Motor			
			fittings	vehicles			
	Leasehold	Plant and	and	and	Rental	Construction-	
	properties	machinery		forklifts	pallets	in-progress	Total
	\$'000	\$'000	\$'000	\$'000	\$'000	\$'000	\$'000
Group							
2022							
Cost							
As at 1 January 2022	10,265	20,552	2,852	1,161	9,435	180	44,445
Additions	_	_	33	92	601	100	826
Disposals	_	(44)	(1)	_	(550)	_	(595)
Written off	_	(68)	(1)	_	(630)	_	(699)
Transfer from right-of-							
use assets	_	_	_	129	-	_	129
Currency realignment	(47)	(152)	(19)	(18)	(321)	_	(557)
As at 31 December							
2022	10,218	20,288	2,864	1,364	8,535	280	43,549
Accumulated							
depreciation and							
impairment loss							
As at 1 January 2022	8,498	18,704	2,686	882	5,040	_	35,810
Charge for the year	409	298	67	90	1,117	_	1,981
Disposals	_	(44)	(1)	_	(442)	_	(487)
Written off	_	(68)	_	_	(589)	_	(657)
Currency realignment	(23)	(147)	(16)	(6)	(183)	_	(375)
As at 31 December							
2022	8,884	18,743	2,736	966	4,943	-	36,272
Net carrying amount							
As at 31 December							
2022	1,334	1,545	128	398	3,592	280	7,277

For The Financial Year Ended 31 December 2022

Property, plant and equipment (Continued)

			Office				
			furniture,	Motor			
			fittings	vehicles			
	Leasehold	Plant and	and	and	Rental	Construction-	
	properties	machinery	equipment	forklifts	pallets	in-progress	Total
	\$'000	\$'000	\$'000	\$'000	\$'000	\$'000	\$'000
Group							
2021							
Cost							
As at 1 January 2021	10,011	20,424	3,058	982	8,820	346	43,641
Additions	_	165	32	40	1,448	100	1,785
Disposals	_	_	_	_	(388)	_	(388)
Written off	_	_	(229)	(2)	(376)	_	(607)
Transfer from assets							
under construction	266	_	_	_	_	(266)	_
Transfer from right-of-							
use assets	_	_	_	142	_	_	142
Currency realignment	(12)	(37)	(9)	(1)	(69)		(128)
As at 31 December							
2021	10,265	20,552	2,852	1,161	9,435	180	44,445
Accumulated							
depreciation and							
impairment loss							
As at 1 January 2021	8,094	18,396	2,838	801	4,590	_	34,719
Charge for the year	410	307	81	84	1,182	_	2,064
Disposals	_	_	_	_	(380)	_	(380)
Written off	_	_	(229)	(2)	(309)	_	(540)
Impairment loss	_	40	_	_	_	_	40
Currency realignment	(6)	(39)	(4)	(1)	(43)	_	(93)
As at 31 December							
2021	8,498	18,704	2,686	882	5,040	_	35,810
Net carrying amount							
As at 31 December							
2021	1,767	1,848	166	279	4,395	180	8,635
	,	,			,		,

For The Financial Year Ended 31 December 2022

4. Property, plant and equipment (Continued)

	Leasehold properties \$'000	Plant and machinery \$'000	Office furniture, fittings and equipment \$'000	Motor vehicles and forklifts \$'000	Construction- in-progress \$'000	Total \$'000
Company						
2022						
Cost As at 1 January 2022 Additions	9,489	15,656	2,261 21	235	180 100	27,821 121
Disposal Written off		(5) (68)	(1) (1)		_ 	(6) (69)
As at 31 December 2022	9,489	15,583	2,280	235	280	27,867
Accumulated depreciation						
As at 1 January 2022	8,108	14,848	2,162	188	_	25,306
Charge for the year	395	145	52	6	_	598
Disposal Written off	_	(4) (68)	(1)	_		(5) (68)
As at 31 December 2022	8,503	14,921	2,213	194	_	25,831
Net carrying amount						
As at 31 December 2022	986	662	67	41	280	2,036
	Leasehold properties	machinery	Office furniture, fittings and equipment	forklifts	Construction- in-progress	Total
			furniture, fittings and	vehicles and		Total \$'000
Company 2021 Cost As at 1 January 2021	properties	machinery \$'000	furniture, fittings and equipment \$'000	vehicles and forklifts \$'000	in-progress \$'000	\$'000 27,753
2021 Cost As at 1 January 2021 Additions	properties \$'000	machinery \$'000	furniture, fittings and equipment \$'000	vehicles and forklifts \$'000	in-progress \$'000 350 100	\$'000 27,753 303
2021 Cost As at 1 January 2021	properties \$'000	machinery \$'000	furniture, fittings and equipment \$'000	vehicles and forklifts \$'000	in-progress \$'000 350 100	\$'000 27,753
2021 Cost As at 1 January 2021 Additions Written off Transfer from assets	9,223 -	machinery \$'000	furniture, fittings and equipment \$'000	vehicles and forklifts \$'000	350 100 (4)	\$'000 27,753 303
Cost As at 1 January 2021 Additions Written off Transfer from assets under construction As at 31 December 2021 Accumulated depreciation	9,223 - - 266	machinery \$'000 15,499 157 -	furniture, fittings and equipment \$'000	vehicles and forklifts \$'000	350 100 (4)	\$'000 27,753 303 (235)
Cost As at 1 January 2021 Additions Written off Transfer from assets under construction As at 31 December 2021 Accumulated	9,223 - - 266	machinery \$'000 15,499 157 -	furniture, fittings and equipment \$'000	vehicles and forklifts \$'000	350 100 (4)	\$'000 27,753 303 (235)
Cost As at 1 January 2021 Additions Written off Transfer from assets under construction As at 31 December 2021 Accumulated depreciation As at 1 January 2021 Charge for the year	9,223 - - 266 9,489	machinery \$'000 15,499 157 - - 15,656	furniture, fittings and equipment \$'000 2,485 5 (229) - 2,261	vehicles and forklifts \$'000 196 41 (2) - 235	350 100 (4)	\$'000 27,753 303 (235) - 27,821 24,958 579
Cost As at 1 January 2021 Additions Written off Transfer from assets under construction As at 31 December 2021 Accumulated depreciation As at 1 January 2021 Charge for the year Written off As at 31 December	9,223 - - 266 9,489	machinery \$'000 15,499 157 - - 15,656 14,729 119	furniture, fittings and equipment \$'000 2,485 5 (229) 2,261 2,331 60 (229)	vehicles and forklifts \$'000 196 41 (2) - 235	350 100 (4)	\$'000 27,753 303 (235) - 27,821 24,958 579 (231)

For The Financial Year Ended 31 December 2022

Property, plant and equipment (Continued)

4.1 The details of the leasehold properties are:

Location	Usage	Approximate gross floor area	Tenure
27 Sungei Kadut Street 1 Singapore 729335	Manufacturing and trading of wooden pallets and timber related products and administrative office	23,020 sqm	49 years expiring 2025
Lot PTB 1237, Jalan Tun Matahir 1, Industries Area, Phase 2 Bandar Tenggara, 81000 Kulai, Johor Malaysia	Manufacturing of wooden pallets and timber related products	7,402 sqm	60 years expiring 2052
No. 4, Jalan Pinang Merah 20, Bandar Tenggara, 81000 Kulai, Johor Malaysia	Dormitory for employees	721 sqm	99 years expiring 2090
No.6 Jalan Pinang Merah 20, Bandar Tenggara, 81000 Kulai, Johor Malaysia	Dormitory for employees	726 sqm	99 years expiring 2090
No. 8, Jalan Pinang Merah 20, Bandar Tenggara 81000 Kulai, Johor Malaysia	Dormitory for employees	753 sqm	99 years expiring 2090

4.2 The depreciation of property, plant and equipment is recognised in the following line items of the consolidated income statement:

	Gr	oup
	2022 \$'000	2021 \$'000
Cost of sales (Note 18)	956	985
Administrative expenses (Note 18)	1,025	1,079
	1,981	2,064

For The Financial Year Ended 31 December 2022

- 4. Property, plant and equipment (Continued)
 - 4.3 During the financial year, the Group acquired property, plant and equipment by way of:

	2022	2021
	\$'000	\$'000
Cash payments	826	1,785

In February 2021, the authority granted the Company permission to change use of part of 2nd storey 4.4 of the existing single user industrial from production to ancillary workers dormitory for 52 workers for a period of 5 years commencing from 18 February 2021 until 18 February 2026.

Included in the construction-in-progress were development cost for an artificial intelligence enabled robotic pallet assembly system of approximately \$280,000 (2021: \$180,000).

4.5 The Group carried a review of the recoverable amount of its pallets and packaging segment's plant and machinery as its subsidiary's (LHT Gpac) mould pallets machineries were under-utilised and which had been idle since February 2020. The review led to the recognition of an impairment loss of approximately \$Nil (2021: \$40,000) that had been recognised in profit or loss and included in other expenses (Note 18). The recoverable amount of the mould pallets machineries of approximately \$Nil (2021: \$Nil) had been determined on the basis of its fair value less cost of disposal with reference to recent market values. The resulting fair value of plant and machinery are considered level 2 recurring fair value measurement.

There were no changes to the valuation techniques during the year.

4.6 Assets pledged as security to banks for banking facilities

> The carrying amount of property, plant and equipment pledged to banks for banking facilities, as of 31 December amounted to:

	Group		Company	
	2022	2021	2022	2021
	\$'000	\$'000	\$'000	\$'000
Leasehold properties	986	1,718	986	1,381
Plant and machinery	174	196	174	196
	1,160	1,914	1,160	1,577

For The Financial Year Ended 31 December 2022

Right-of-use assets 5.

(a) Carrying amounts of right-of-use assets

	Leasehold Land \$'000	Leasehold buildings \$'000	Plant and machinery \$'000	Motor vehicles and forklifts \$'000	Total \$'000
C	Ψ 000	Ψ 000	Ψ 000	Ψ 000	Ψ 000
Group 2022					
At 1 January 2022	6,752	1,758		750	9,260
Additions	0,732	1,730	_	209	318
Variable lease payment		109		209	310
adjustment	84	_	_	_	84
Amortisation charges	(616)	(94)	_	(284)	(994)
Transfer to property, plant and	(0.0)	(0 .)		(=0 .)	(00.)
equipment	_	_	_	(129)	(129)
Discharge of leases	_	_	_	(14)	(14)
Currency realignment	(77)	(107)	_	(18)	(202)
At 31 December 2022	6,143	1,666	_	514	8,323
2021					
At 1 January 2021	6,625	1,144	22	1,195	8,986
Additions	773	698	_	139	1,610
Variable lease payment					
adjustment	(43)	_	_	(27)	(70)
Amortisation charges	(590)	(64)	_	(373)	(1,027)
Transfer to property, plant and					
equipment	_	_	(22)	(120)	(142)
Discharge of leases	_	_	_	(58)	(58)
Currency realignment	(13)	(20)	_	(6)	(39)
At 31 December 2021	6,752	1,758		750	9,260

For the purposes of consolidated statement of cash flows, the additions above included cash payment of \$95,000 (2021: \$1,024,000).

During the current financial year, carrying amounts of plant and machinery, motor vehicles and forklifts which amounted to \$129,000 (2021: 142,000) were transferred to property, plant and equipment in Note 4 to the financial statements as the attributable lease liabilities have been fully paid up.

For The Financial Year Ended 31 December 2022

5. Right-of-use assets (Continued)

Carrying amounts of right-of-use assets (Continued)

		Motor vehicles	
	Leasehold	and	
	land	forklifts	Total
	\$'000	\$'000	\$'000
Company			
2022			
At 1 January 2022	5,450	444	5,894
Variable lease payment adjustment	84	_	84
Amortisation charges	(582)	(186)	(768)
Discharge of leases		(14)	(14)
At 31 December 2022	4,952	244	5,196
2021			
At 1 January 2021	6,061	693	6,754
Additions	_	75	75
Variable lease payment adjustment	(43)	(27)	(70)
Amortisation charges	(568)	(238)	(806)
Discharge of leases		(59)	(59)
At 31 December 2021	5,450	444	5,894

Leasehold land and buildings (i)

The Group and the Company makes annual lease payments for two (2021: two) parcels of leasehold land.

a) As at 31 December 2022, the carrying amount of right-of-use included annual lease payments for 27 Sungei Kadut Street 1 Singapore 729335 and 30 Kranji Way which had remaining useful life of 2.5 years (2021: 3.5 years) and 27 years (2021: 28 years) respectively.

In the prior financial year, Lian Hup Packaging Industries Sdn. Bhd. ("LHP"), a wholly owned subsidiary of the Company had completed the acquisition of:

- the piece of industrial land together with a factory located at PTB 1238 in Mukim of Ulu Sungai Johor, District of Kota Tinggi, Johor, Malaysia for a total consideration of RM2,200,000 (equivalent to approximately \$790,000) and right-of-use for 35 years expiring 2056. The transaction was completed on 30 May 2021; and
- the piece of leasehold land together with the factory located at PTB 1299 in Mukim of Ulu Sungai Johor, Districts of Kota Tinggi, Johor for a total consideration of RM1,900,000 (equivalent to approximately \$615,000) and right-of-use for 31 years expiring 2052. The transaction was completed on 30 September 2021.

The total additions of RM4,582,000 (approximately \$1,471,000) including additional building improvements incurred during the previous year in relation to the above acquisitions and the deposits for leasehold properties have being transferred to the right-of-use assets upon the completion dates as above.

For The Financial Year Ended 31 December 2022

Right-of-use assets (Continued) 5.

- Carrying amounts of right-of-use assets (Continued) (a)
 - Leasehold land and buildings (Continued) (i)

The lease arrangements prohibit the Group and the Company, except for LHP's leasehold land and building, from subleasing the assets to third parties except with prior approval.

Motor vehicles and forklifts (ii)

The Group and the Company leases equipment and vehicles for its operations. The lease arrangements prohibit the Group and the Company from subleasing the equipment to third parties.

The Group's and the Company's obligation under these leases are secured by the leased assets. There are several lease contracts that include extension option which are further discussed below.

The Group and the Company also has leases with terms of 12 months or less. The Group and the Company applies the "short-term lease" recognition exemptions for these leases.

Lease liabilities (b)

The carrying amounts of lease liabilities, movements during the financial year and the maturity analysis of lease liabilities are disclosed in Note 11 to the financial statements.

Amount recognised in profit or loss (C)

	Group	
	2022 \$'000	2021 \$'000
Amortisation of right-of-use assets	994	1,027
Interest expense on lease liabilities (Note 11)	398	433
Lease expense not capitalised in lease liabilities:		
 Expense relating to short-term leases (included in administrative 		
expenses and cost of sales)	15	67
Total amount recognised in profit or loss	1,407	1,527

The amortisation of right-of-use assets is recognised in the following line items of the consolidated income statement:

	2022	2021
	\$'000	\$'000
Cost of sales (Note 18)	387	400
Administrative expenses (Note 18)	607	627
	994	1,027

For The Financial Year Ended 31 December 2022

5. Right-of-use assets (Continued)

(d) Extension options

The Group has several lease contracts for leasehold buildings and forklifts that include extension options. The options are negotiated by management to provide flexibility in managing the leased-asset portfolio and align with the Group's business needs.

Management has included the Group's and the Company's potential cash outflows of \$116,000 (2021: \$171,000) and \$116,000 (2021: \$171,000) respectively in the measurement of lease liabilities for lease buildings and forklifts, as it is reasonably certain that the extension option will be exercised.

Restrictions

As at 31 December 2022, the Group's and the Company's motor vehicles and forklifts, and plant and machinery with a carrying amount of \$303,000 (2021: \$405,000) and \$115,000 (2021: \$249,000) respectively are secured over the lease liabilities owing to financial institutions amounting to \$214,000 (2021: \$180,000) and \$73,000 (2021: \$154,000) respectively.

As at 31 December 2021, the Group's carrying amount of leasehold land pledged to a bank for banking facilities amounted to \$15,000. On 30 June 2022, the fixed charge over the leasehold property at Lot PTB 1237, Jalan Tun Mutahir 1, Industries Area Fasa 2, Bandar Tenggara, 81440 Johor was released along with the fixed deposit of \$19,000 upon the discharge of the banking facilities granted to one of the Group's subsidiary, Siri Belukar Packaging Sdn Bhd.

The carrying amount of the leasehold building erected on the leasehold land secured for the facilities are disclosed in Note 4.6.

The Group's and the Company's motor vehicles under right-of-use-assets included assets held in trust by the Directors of the Company with carrying amount of \$115,000 (2021: \$233,000).

Company

Investments in subsidiaries 6.

	2022 \$'000	2021 \$'000
Unquoted equity shares, at cost	14,019	14,019
Impairment loss	(3,719)	(3,719)
	10,300	10,300
Movements in impairment loss are as follow:		
	Compa	
	2022	2021
	\$'000	\$'000
At 1 January	3,719	3,719
Impairment loss recognised during the financial year		
At 31 December	3,719	3,719

For The Financial Year Ended 31 December 2022

Investments in subsidiaries (Continued)

As at the end of the financial year, the Group carried out a review of the recoverable amount of the investment in a subsidiary, LHT Gpac Technology (M) Sdn. Bhd., under pallets and timber segment as its net assets was below its carrying amount and the subsidiary had under-utilised mould pallets machineries which had been idle since February 2020. Based on the review, no impairment loss was recognised as the recoverable amount of the investment is higher than its carrying amount of \$3,800,000. The recoverable amount of the investment was determined on the basis of its value-in-use. The pre-tax discount rate and revenue growth rate used in measuring the value-in-use for both financial years were as follows:

Financial year ended 31 December	Pre-tax discount rate	Revenue growth rate
2022	15.49%	-0.47% on the first year and 6.00% from the subsequent year onwards
2021	13.38%	-4.95% on the first year and 6.00% from the subsequent year onwards

Significant restriction

Cash and bank balances of \$103,000 (2021: \$116,000) held with a subsidiary in the People's Republic of China are subjected to local exchange control regulations. These regulations place restrictions on exporting capital out of the country other than through dividends and thus significantly affect the Group's ability to access or use assets and settle liabilities of the Group.

Details of the subsidiaries are as follow:

Name of Company (Country of incorporation and principal place of business)	Principal activities	Proportion of ownership 2022 %	Interest held by the Group 2021 %
Kim Hiap Lee Company (Pte.) Limited ⁽¹⁾ (Singapore)	Timber merchants, sawmillers and pallet rental	100	100
Lian Hup Packaging Industries Sdn. Bhd. (2) (Malaysia)	Dealers in wood products, pallets and packaging and pallet rental	100	100
Siri Belukar Packaging Sdn. Bhd. (2) (Malaysia)	Manufacturer, importer and exporter of wooden pallets and related products	100	100
LHT Marketing Pte Ltd ⁽¹⁾ (Singapore)	Timber merchants and commission agents	100	100
LHT Ecotech Resources Pte Ltd ⁽¹⁾ (Singapore)	Wood waste recycling and recovering	100	100
LHT Gpac Technology (M) Sdn. Bhd. (2) (Malaysia)	Manufacturer, wood waste recycling, importer and exporter of green products and woodchips	100	100
LHT ECR Packaging (Vietnam) Company Limited ⁽³⁾ (Socialist Republic of Vietnam)	Trading and providing of other services with respect to timber, pallets and other packaging materials	100	100
LHT Ecotech Resources (Tianjin) Co., Ltd ⁽³⁾ (People's Republic of China)	Trading and exporter of wooden pallets and related products	100	100

- (1) Audited by BDO LLP, Singapore
- (2) Audited by overseas member firms of the BDO network in the respective countries.
- (3) Reviewed by BDO LLP, Singapore for consolidation purposes

The business license of LHT Ecotech Resources (Tianjin) Co., Ltd is for a term of 30 years, with effect from 23 April 2012 to 22 April 2042. The business license of LHT ECR Packaging (Vietnam) Company Limited is for a term of 10 years, with effect from 3 August 2017 in force until 1 August 2027 inclusive.

For The Financial Year Ended 31 December 2022

7. Inventories

	Group		Company	
	2022	2021	2022	2021
	\$'000	\$'000	\$'000	\$'000
At cost				
Raw materials	4,886	4,270	2,677	2,063
Work-in-progress	422	244	422	244
Finished goods	1,416	1,372	1,112	1,130
	6,724	5,886	4,211	3,437

The cost of inventories recognised as an expense and included in cost of sales line item in profit or loss is disclosed in Note 18 to the financial statements.

In the current financial year, the Group has recognised a write-down of \$267,000. The write-down has been included in "other expenses" (Note 18).

In the prior financial year, the Group has recognised a reversal of \$49,000 being part of an inventory write-down made in the previous financial years, as the inventories were sold above carrying amount in 2021. The reversal has been included in "other income" (Note 16).

8. Trade and other receivables

	Group		Company	
	2022	2021	2022	2021
	\$'000	\$'000	\$'000	\$'000
Current				
Trade receivables				
third parties	5,809	6,237	4,140	4,747
subsidiaries			320	896
	5,809	6,237	4,460	5,643
Less: Loss allowance	(172)	(208)	(38)	(41)
Total trade receivables	5,637	6,029	4,422	5,602
GST/VAT receivables	305	317	_	_
Other receivables				
- third parties	4	3	_	_
- subsidiaries	_	_	217	517
Interest receivables	186	-	139	_
Refundable deposits	299	182	254	146
Prepayments	439	372	172	311
Less: Loss allowance for non-financial assets	(295)	(295)		
Total trade and other receivables Add/(Less):	6,575	6,608	5,204	6,576
- Fixed deposits (Note 9.2)	28,677	14,107	19.082	11,024
- Cash and cash equivalents (Note 9.1)	12,631	22,298	6,290	12,524
- GST/VAT receivables	(305)	(317)	_	_
 Loss allowance for non-financial assets 	295	295	_	_
- Prepayments	(439)	(372)	(172)	(311)
Financial assets at amortised cost	47,434	42,619	30,404	29,813

For The Financial Year Ended 31 December 2022

Trade and other receivables (Continued) 8.

Trade receivables from third parties and subsidiaries are non-interest bearing and repayable within the normal credit terms of 30 to 90 days. They are recognised at their original invoice amounts which represent their values on initial recognition.

The non-trade balances due from third parties and subsidiaries are unsecured, non-interest bearing, repayable on demand and expected to be settled in cash.

During the prior financial year, the Group reviewed on the recoverable amount of its non-financial assets pertaining to the VAT receivables which had no expiry date of LHT Ecotech Resources (Tianjin) Co., Ltd. which was dormant since the financial year ended 31 December 2020. Due to the local tax regulations and precondition on utilizing the VAT receivable, the probability of the Group's ability to utilise of the VAT receivable in near future was deem relativity low by the Management. The review in the prior financial year had led to the recognition of an impairment loss on non-financial assets of approximately \$295,000 that had been recognised in profit or loss and included in other expenses (Note 18). As at the end of the current financial year, the Group reviewed the recoverability of the non-financial assets and had deem no reversal of the impairment is required.

Movements in loss allowance for trade receivables are as follow:

	Group		Company	
	2022	2021	2022	2021
	\$'000	\$'000	\$'000	\$'000
At 1 January	208	135	41	11
Loss allowance reversed	(36)	_	(3)	_
Loss allowance made	_	127	_	30
Loss allowance utilised	_	(54)	_	_
At 31 December	172	208	38	41

The aging analysis of the trade receivables are set out in Note 27.1 to the financial statements.

The currency profiles of the Group's and Company's financial assets at the end of the financial year are as follows:

	Group		Compa	any
	2022 \$'000	2021 \$'000	2022 \$'000	2021 \$'000
Singapore dollar	43,921	37,389	30,216	29,209
Ringgit Malaysia	2,350	3,709	87	77
Renminbi	104	147	_	31
United States dollar	1,057	1,370	101	496
Vietnamese Dong	2	4	_	_
	47,434	42,619	30,404	29,813

For The Financial Year Ended 31 December 2022

Cash and cash equivalents and fixed deposits

9.1 Cash and cash equivalents

Cash and cash equivalents comprise the following at the end of the financial year:

	Gro	Group		pany								
	2022	2022 2021	2022 2021	2022 2021 2022	2022 2021 2022	2 2021	2022 2021 2022	2022 2021	2022 2021 2022	2022 2021 2022	2022 2021 2022	2021
	\$'000	\$'000	\$'000	\$'000								
Cash on hand	16	15	7	6								
Bank balances	12,615	22,283	6,283	12,518								
	12,631	22,298	6,290	12,524								

Cash and cash equivalents are denominated in the following currencies:

	Grou	р	Compa	any
	2022	2021	2022	2021
	\$'000	\$'000	\$'000	\$'000
Singapore dollar	9,776	17,957	6,146	12,198
Ringgit Malaysia	1,715	3,028	65	5
United States dollar	1,035	1,162	79	289
Renminbi	103	148	_	32
Vietnamese dong	2	3	_	
	12,631	22,298	6,290	12,524

9.2 **Fixed deposits**

Fixed deposits are denominated in the following currencies:

	Grou	Group		any	
	2022 \$'000	2021 \$'000	2022 \$'000	2021 \$'000	
Singapore dollar	28,602	14,027	19,082	11,024	
Ringgit Malaysia	75	80			
	28,677	14,107	19,082	11,024	

The fixed deposits of the Group amounting to \$57,000 (2021: \$80,000) are pledged to one (2021: two) bank as security for bank guarantee facilities granted to the subsidiaries. The fixed deposits bear effective interest rates ranging from 0.24% to 1.73% (2021: 0.10% to 1.85%) per annum with maturity ranging from 1 to 12 months (2021: 1 to 12 months) from the end of the financial year.

For The Financial Year Ended 31 December 2022

10. Trade and other payables

	Group		Company	
	2022 \$'000	2021 \$'000	2022 \$'000	2021 \$'000
Non-current Deferred capital grant				
- capability development grant ("CDG")	80	131	80	131
enterprise development grant ("EDG")	91	91	91	91
	171	222	171	222

	Group		Compa	ny
	2022	2021	2022	2021
	\$'000	\$'000	\$'000	\$'000
Current				
Trade payables				
third parties	891	730	647	523
- subsidiaries	_	_	1,171	1,093
- related parties	59	57	47	55
	950	787	1,865	1,671
GST/VAT payables	233	114	96	80
Amount owing to a director	12	33	_	_
Accrued expenses	994	866	816	703
Deposits received	80	64	9	12
Provision for unutilised leave	146	182	133	170
Deferred capital grant - CDG	51	51	51	51
Advances from customers (Note 15b)	234	_	111	_
Sundry payables	88	209		
Total trade and other payables Add/(Less):	2,788	2,306	3,081	2,687
- Lease liabilities (Note 11)	5,781	6,291	5,494	6,025
- GST/VAT payables	(233)	(114)	(96)	(80)
- Provision for unutilised leave	(146)	(182)	(133)	(170)
- Advances from customers (Note 15b)	(234)		(111)	_
- Deferred capital grant - CDG	(51)	(51)	(51)	(51)
Financial liabilities carried at amortised cost	7,905	8,250	8,184	8,411

The trade amounts due to third parties, subsidiaries, related parties and a director are unsecured, non-interest bearing and repayable within the normal credit term of 30 to 90 days.

Deposits received comprise substantially deposits for rental from lessees.

The deferred capital grant - Capability Development Grant ("CDG") relates to a government grant that is given to the Company for the eligible cost incurred for its development project (deployment of automated pallet assembly lines for smart and sustainable manufacturing) on process redesign and business process enhancement for productivity for the qualifying period from 1 September 2017 to 31 August 2019, which was capitalised as property, plant and equipment. During the prior financial year, \$329,000 grant income had been approved and received by the Group and the Company. As of 31 December 2022, the Group and the Company recognised \$51,000 (2021: \$51,000) in profit or loss under other income (Note 16) and remaining of \$131,000 (2021: \$182,000) recognised as deferred capital grant.

For The Financial Year Ended 31 December 2022

10. Trade and other payables (Continued)

The deferred capital grant – Enterprise Development Grant ("EDG") relates to a government grant that is given to the Company for the eligible cost incurred for its development project for its artificial intelligence enabled robotic pallet assembly system for the qualifying period from 1 July 2020 to 31 December 2022. In previous financial year, the Company had received cash advancement of \$112,000 to help defray the upfront cost of the project. As of 31 December 2022, the Group and the Company recognised \$Nil (2021: \$21,000) of the cash advancement in profit or loss under other income (Note 16) and remaining of \$91,000 recognised as deferred capital grant.

The currency profiles of the Group's and Company's financial liabilities at the end of the financial year are as follows:

	Group		Company	
	2022 \$'000	2021 \$'000	2022 \$'000	2021 \$'000
Singapore dollar	7,131	7,462	7,631	8,012
Ringgit Malaysia	735	781	518	399
United States dollar	35	7	35	_
Others	4			
	7,905	8,250	8,184	8,411

11. Lease liabilities

	Leasehold	Leasehold	Motor vehicles and	
	land \$'000	buildings \$'000	forklifts \$'000	Total \$'000
Group				
2022				
At 1 January 2022	5,672	88	531	6,291
Additions	_	14	209	223
Discharge of leases	_	_	(14)	(14)
Interest expenses (Note 17)	372	5	21	398
Variable lease payment adjustment Lease payments	84	_	_	84
- Principal portion	(479)	(33)	(280)	(792)
 Interest portion 	(366)	(5)	(21)	(392)
Currency realignment		(4)	(13)	(17)
At 31 December 2022	5,283	65	433	5,781

For The Financial Year Ended 31 December 2022

11. Lease liabilities (Continued)

	Leasehold land \$'000	Leasehold buildings \$'000	Motor vehicles and forklifts \$'000	Total \$'000
Group				
2021				
At 1 January 2021	6,198	124	875	7,197
Additions	_	_	139	139
Discharge of leases	_		(64)	(64)
Interest expenses (Note 17)	392	7	34	433
Variable lease payment adjustment Lease payments	(79)	_	(41)	(120)
 Principal portion 	(453)	(33)	(377)	(863)
 Interest portion 	(386)	(7)	(34)	(427)
Currency realignment		(3)	(1)	(4)
At 31 December 2021	5,672	88	531	6,291
		Leasehold land \$'000	Motor vehicles and forklifts \$'000	Total \$'000
Company				
2022				
At 1 January 2022		5,672	353	6,025
Discharge of leases		_	(14)	(14)
Interest expenses		372	16	388
Variable lease payment adjustment Lease payments		84	_	84
			(100:	(00 -:

a la a la a la a
 Interest portion
At 31 December 2

- Principal portion

5,284	210	5,494
6,198	538	6,736
_	(64)	(64)
_	75	75
392	25	417
(79)	(41)	(120)
(453)	(155)	(608)
(386)	(25)	(411)
5,672	353	6,025
	6,198 - - 392 (79) (453) (386)	6,198 538 - (64) - 75 392 25 (79) (41) (453) (155) (386) (25)

(608)

(381)

(129)

(16)

(479)

(365)

For The Financial Year Ended 31 December 2022

11. Lease liabilities (Continued)

The maturity of lease liabilities of the Group and the Company are as follows:

Group		Group Comp	
2022	2021	2022	2021
\$'000	\$'000	\$'000	\$'000
1,142	1,131	947	986
2,421	3,041	2,318	2,907
7,236	7,561	7,236	7,561
10,799	11,733	10,501	11,454
(5,018)	(5,442)	(5,007)	(5,429)
5,781	6,291	5,494	6,025
797	729	611	593
4,984	5,562	4,883	5,432
5,781	6,291	5,494	6,025
	2022 \$'000 1,142 2,421 7,236 10,799 (5,018) 5,781	2022 2021 \$'000 \$'000 1,142 1,131 2,421 3,041 7,236 7,561 10,799 11,733 (5,018) (5,442) 5,781 6,291 797 729 4,984 5,562	2022 2021 2022 \$'000 \$'000 \$'000 1,142 1,131 947 2,421 3,041 2,318 7,236 7,561 7,236 10,799 11,733 10,501 (5,018) (5,442) (5,007) 5,781 6,291 5,494 797 729 611 4,984 5,562 4,883

The Group and the Company leases leasehold land in Singapore and Malaysia. It is customary for lease contract in Singapore to provide payment to increase each year by inflation, to be re-set periodically to market rental rates or fixed payments. The Group and the Company also leases certain machineries and motor vehicles (i.e. commercial vehicles and forklifts) from third parties with only fixed payment over the lease terms.

As at 31 December 2021, some leases pertaining to leasehold land, machineries and forklifts were discharged or remeasured due to varying rental amount. A non-cash gain of \$54,000 was recognised in "other income" under sundry income upon discharge of the leases and remeasurement of the affected leases.

The Group also leases office premises on short-term basis (i.e. less than 12 months). The election of short-term leases exemption is made on lease-by-lease basis.

The average incremental borrowing rate applied in the leases for the Group and the Company range from 2.28% to 7.00% (2021: 2.28% to 7.00%) and 4.15% to 7.00% (2021: 4.15% to 7.00%) respectively.

The total cash outflow for all leases including low value and short-term leases for the Group amounted to \$1,199,000 (2021: \$1,357,000) for the current financial year.

Lease liabilities payables are denominated in the following currencies:

	Group		Company	
	2022	2021	2022	2021
	\$'000	\$'000	\$'000	\$'000
Singapore dollar	5,494	6,026	5,494	6,025
Ringgit Malaysia	287	265		_
	5,781	6,291	5,494	6,025

For The Financial Year Ended 31 December 2022

12. Deferred tax

	Gro	Group		Company	
	2022	2021	2022	2021	
	\$'000	\$'000	\$'000	\$'000	
Deferred tax liabilities	826	896	83	152	

The movements for the financial year in deferred tax position are as follow:

	Group		Company	
	2022 \$'000	2021 \$'000	2022 \$'000	2021 \$'000
At 1 January	896	673	152	116
Charged/(Credit) to profit or loss (Note 20)	(57)	225	(69)	36
Currency realignment	(13)	(2)		_
At 31 December	826	896	83	152

The following are the major deferred tax liabilities recognised by the Group and the Company and movements thereon during the financial year.

12.1 Deferred tax liabilities

	Accelerated tax depreciation \$'000	Right of Use assets \$'000	Industrial building allowance \$'000	Others \$'000	Total \$'000
Group At 1 January 2022	1,031	(22)	(16)	(97)	896
Charged/(Credit) to			, ,		
profit or loss Currency realignment	(42) (13)	(29)	7	7	(57)
At 31 December 2022	976	(51)	(9)	(90)	(13) 826
At 1 January 2021 Charged/(Credit) to	808	(11)	(39)	(85)	673
profit or loss	225	(11)	23	(12)	225
Currency realignment	(2)	_	_		(2)
At 31 December 2021	1,031	(22)	(16)	(97)	896
Company					
At 1 January 2022 Charged/(Credit) to	270	(22)	(16)	(80)	152
profit or loss	(58)	(26)	7	8	(69)
At 31 December 2022	212	(48)	(9)	(72)	83
At 1 January 2021 Charged/(Credit) to	245	(10)	(39)	(80)	116
profit or loss	25	(12)	23		36
At 31 December 2021	270	(22)	(16)	(80)	152

For The Financial Year Ended 31 December 2022

12. Deferred tax (Continued)

12.2 Deferred tax assets not recognised

Movements in deferred tax assets not recognised are as follows:

	Group		
	2022 \$'000	2021 \$'000	
At 1 January	565	525	
Amount expired during the financial year	(83)	(33)	
Amount gained during the financial year	<u> </u>	73	
At 31 December	482	565	

Deferred tax assets not recognised relate to the following:

	Group	
	2022	2021
	\$'000	\$'000
Unutilised tax losses	482	565

As at 31 December 2022, the Group has unutilised tax losses of \$1,928,000 (2021: \$2,258,000) arising from its subsidiary in the jurisdiction of the People's Republic of China, available for set-off against future taxable profits subject to agreement with the relevant tax authorities and compliance with certain provision of the tax legislation of the country in which the subsidiary operates. The deferred tax assets have not been recognised because it is not certain that whether future taxable profit will be available against which the subsidiary can utilise the benefits.

The unutilised tax losses of the subsidiary can only be utilised for set-off against its future taxable profits within five years from the date the tax losses were incurred. The unutilised tax losses will expire as follows:

	Grou	ıb
	2022	2021
	\$'000	\$'000
Year 2022	_	332
Year 2023	149	149
Year 2024	1,346	1,346
Year 2025	138	138
Year 2026	293	293
Year 2027	2	_
	1,928	2,258

13. Share capital

		Group and C	Company	
	2022	2021	2022	2021
	Number of o	rdinary	Share	•
	share	S	capita	al
	'000	'000	\$'000	\$'000
Issued and paid up:				
Balance at beginning and end of financial year	53,245	53,245	24,621	24,621

The ordinary shares have no par value, carry one vote per share without restrictions and their holders are entitled to receive dividends when declared by the Company.

For The Financial Year Ended 31 December 2022

14. Currency translation reserve

The currency translation reserve represents exchange differences arising from the translation of the financial statements of foreign operations where functional currencies are different from that of the Group's presentation currency.

15. Revenue

(a) Disaggregation of revenue

The Group has disaggregated revenue to reflect the operations of the business segments identified by management. The segment information together with other information utilised for the purpose of management monitoring of operating results of the segments, which includes the geographical markets and type of goods and services are disclosed in Note 26 to the financial statements.

2022	2021
\$'000	\$'000
30,368	31,016
5,163	4,977
35,531	35,993
	5,163

Contract balances (Note 10) (b)

	Gr	Group	
	2022 \$'000	2021 \$'000	
Contract liabilities			
Advances from customers			
- sales of goods	234	_	

The timing of revenue recognition and payments received from customers would affect the amount of contract liabilities recognised at the end of the financial year.

The Group's contracts are for the delivery of goods within the next 12 months hence, the allocation of aggregate transaction price to the remaining performance obligations and explanation on when the Group expects the revenue to be recognised are not disclosed.

Significant changes in contract liabilities during the financial year are tabled as follow:

	Group	
	2022	2021
	\$'000	\$'000
As at 1 January		159
Amount recognised as revenue	_	(159)
Cash received in advance of performance and not recognised as revenue	234	_
At 31 December	234	-

For The Financial Year Ended 31 December 2022

15. Revenue (Continued)

(b) Contract balances (Note 10) (Continued)

The contract liabilities arise from delivery of goods mainly due to the advance payments received from customers at end of financial year do not necessarily equal to the amount of revenue recognised on the contracts.

The revenue on these contracts will be recognised when those remaining performance obligations are satisfied within the next 12 months.

16. Other income

	Group	
	2022 \$'000	2021 \$'000
Gain on disposal of property, plant and equipment	412	30
Government grants:		
(i) Covid-19 Grant Support		
- Job Support Scheme	_	135
- Rental Relief	_	49
(ii) Special Employment Credit	20	30
(iii) Capability Development Grant	51	51
(iv) Enterprise Development Grant	_	21
(v) Wage Credit Scheme	19	17
(vi) Others government grants	5	3
Heat treatment and utilities income	331	318
Interest income	274	51
Logistics service income	1,001	764
Write-back of obsolete stock (Note 7)	_	49
Waste collection income	507	456
Sundry income	464	465
	3,084	2,439

In 2021, the Group received wage support for local employees under the Jobs Support Scheme ("JSS") from the Singapore Government as part of the Government's measures to support business during the period of economic uncertainty impacted by COVID-19. Grant income is recognised in profit or loss on a systematic basis over the period of uncertainty in which the related salary costs for which the grant is intended to compensate as expenses. Management has determined the period of uncertainty to be 17 months commencing from April 2020, government grant income of \$135,000 was recognised during the prior financial year.

In 2021, the Group received cash grant of \$49,000 from the Singapore Government as part of the Government's relief measures to help business deal with impact from COVID-19. The Group is required to fully pass on the property tax rebate and cash grant received from the Government to the tenants in the form of waiver of contractual rent and waive up to two months of contractual rent for eligible tenants of its industrial properties under the Rental Relief Framework as mandated by the Government.

For The Financial Year Ended 31 December 2022

17. Finance costs

	Group	
	2022	2021
	\$'000	\$'000
Interest expense in respect of:		
- Lease liabilities (Note 11)	398	433

18. Profit before income tax

In addition to the charges and credits disclosed elsewhere in the notes to the financial statements, the above includes the following charges:

	Grou	р
	2022	2021
	\$'000	\$'000
Cost of sales		
Cost of inventories included in cost of sales	13,640	14,668
Employee benefits expenses (Note 19)	4,009	4,206
Repair and maintenance expenses	617	502
Depreciation of property, plant and equipment (Note 4.2)	956	985
Amortisation of right-of-use assets (Note 5(c))	387	400
Short term lease expense	13	11
Utilities expenses	828	545
Distribution expenses		
Transportation and carriage expenses	1,142	1,164
Administrative expenses		
Advertisement/marketing promotion expenses	97	61
Audit fees paid to:		
 Auditors of the Company 	128	110
- Other auditors	26	29
Non-audit fees paid to:		
- Auditors of the Company	23	21
- Other auditors/firm	7	15
Depreciation of property, plant and equipment (Note 4.2)	1,025	1,079
Amortisation of right-of use assets (Note 5(c))	607	627
Directors' fees (Note 24)	241	228
Employee benefits expenses (Note 19)	4,046	3,883
Insurance	342	474
Legal and professional fees	252	133
Property tax	268	279
Short term lease expense	2	56
Upkeep and maintenance expenses	125	112
Other expenses		40
Impairment on plant and machinery (Note 4.5)		40
Impairment on non-financial assets (Note 8)	- 010	295
Foreign exchange loss, net	219	298
Property, plant and equipment written off	42	67
Write-down of obsolete inventories (Note 7)	267	- 01
Bad debt written off	The state of the s	81

For The Financial Year Ended 31 December 2022

19. Employee benefits expenses

	Group
	2022 2021 \$'000 \$'000
Salaries, wages and other costs	7,555 7,602
Defined contribution plans	500 487
	8,055 8,089

The employee benefits expenses are recognised in the following line items in the consolidated income statement:

	Grou	Group	
	2022 \$'000	2021 \$'000	
Cost of sales	4,009	4,206	
Administrative expenses	4,046	3,883	
	8,055	8,089	

The employee benefits expenses include compensation of key management personnel as disclosed in Note 24 to the financial statements.

20. Income tax expense

	Group	
	2022	2021
	\$'000	\$'000
Based on results for the financial year:		
 current income tax 	1,638	1,152
- deferred tax	(106)	48
	1,532	1,200
(Over)/under provision in prior years:		
 current income tax 	(2)	(126)
deferred tax	49	177
	47	51
Total income tax expense	1,579	1,251

Domestic income tax is calculated at 17% (2021: 17%) of the estimated assessable profit for the year. Taxation for other jurisdictions is calculated at the rates prevailing in the relevant jurisdictions.

The corporate income tax applicable to the Company's subsidiaries in Malaysia is at 24% (2021: 24%), Vietnam at 20% (2021: 20%) and China at 25% (2021: 25%).

For The Financial Year Ended 31 December 2022

20. Income tax expense (Continued)

The income tax expenses varied from the amount of income tax expense determined by applying the Singapore statutory tax rate of 17% (2021: 17%) to profit before income tax as a result of the following differences:

Reconciliation of effective tax rate

	Group	
	2022 \$'000	2021 \$'000
Profit before income tax	7,144	5,647
Income tax calculated using applicable tax rate of 17% (2021: 17%) Add/(Less):	1,214	960
Effect of different tax rates of overseas operations	146	94
Effect of income not subject to tax	_	(31)
Effect of non-allowable items	325	207
Tax incentive	(70)	(70)
Tax effect on deferred tax assets not recognised (Note 12.2)	_	73
Tax effect on expiry of deferred tax assets previously not recognised (Note 12.2)	(83)	(33)
Under provision in prior years	47	51
Total income tax expense	1,579	1,251

21. Earnings per share

The calculation for earnings per share is based on:

	Group	
	2022	2021
Profit after income tax attributable to owners of the Company (\$'000) Actual number of ordinary shares in issue during the year applicable to basic	5,565	4,396
earnings per share ('000)	53,245	53,245
Earnings per shares (in cents)		
- Basic and diluted	10.45	8.26

Basic earnings per share is calculated by dividing the profit for the year attributable to owners of the Company by the actual number of ordinary shares in issue during the financial year. As the Company has no dilutive potential ordinary shares, the diluted earnings per share is equivalent to basic earnings per share for the financial year.

For The Financial Year Ended 31 December 2022

22. Capital Commitments

Capital expenditure committed but not contracted - Artificial intelligence enabled robotic pallet assembly system

Group		Company	
2022	2021	2022	2021
\$'000	\$'000	\$'000	\$'000
475	575	475	575
175	E7E	175	E7E
475	575	475	575

Artificial intelligence enabled robotic pallet assembly system

As of 31 December 2020, the Company had applied for government grant from Singapore authority for its artificial intelligence enabled robotic pallet assembly system for the qualifying period from 1 July 2020 to 31 December 2022. The maximum amount supported by the capital grant is \$551,765 for eligible expenses amounting to \$755,000.

On 3 January 2023, the Company had obtained extension from Singapore authority for the above project qualifying period to be extended till 30 September 2025.

During the financial year, the Company had incurred cost of \$100,000 (2021: \$180,000) which had been capitalised as construction-in-progress as disclosed in Note 4 to the financial statements.

23. Contingent liabilities

As at 31 December 2022, there were contingent liabilities in respect of corporate guarantee amounting to \$115,000 (2021: \$6,000) given by the Company to a financial institution for a subsidiary's purchase of motor vehicles under hire purchase facilities and banker's guarantee issued by a bank amounting to \$186,000 (2021: \$186,000) for a subsidiary's customer as security deposit in relation to a sales contract. The banker's guarantee was secured on the Company's leasehold property with carrying amount of \$986,000 (2021: \$1,381,000).

The maximum amount that the Company could be forced to settle under the corporate guarantee and banker's guarantee should the respective subsidiaries default on their financial obligations as mentioned above and if the full guaranteed amount is claimed by the respective counterparties which provided the hire purchase facilities and banker's guarantee would be approximately \$301,000 (2021: \$192,000).

For The Financial Year Ended 31 December 2022

24. Significant related party transactions

During the financial year, in addition to those disclosed elsewhere in these financial statements, the Group entities and the Company entered into the following transactions with related parties at rates and terms agreed by and between the parties:

			Compa	any
			2022	2021
			\$'000	\$'000
Subsidiaries:				
- Trade sales			2,478	2,250
- Trade purchases			10,931	10,247
 Transport charges 			115	100
- Pallet repair income			145	155
 Dividend income 			1,554	_
 Management fee charged from 			120	120
 Service rendered by 			123	293
 Sundry income 			65	69
- Rental income		_	84	84
	Grou	р	Compa	any
	2022	2021	2022	2021
	\$'000	\$'000	\$'000	\$'000
Related parties:				
- Transport charges	660	692	545	552
Director-related employees' remuneration	802	762	676	642

Related parties are companies whose equity shareholders are either close members of the Group's directors' family or common directors with significant influence over the Group's subsidiaries.

As at 31 December, the outstanding balances in respect of the above transactions are disclosed in Notes 8 and 10 to the financial statements.

Key management personnel remuneration

Key management personnel are the Directors and those having the authority and responsibility for planning, directing and controlling the activities of the Group and the Company, directly or indirectly. The Group's and the Company's key management personnel are the Directors of the Group and the Company and Head of Key Functions.

For The Financial Year Ended 31 December 2022

24. Significant related party transactions (Continued)

Key management personnel remuneration (Continued)

Compensation of key management personnel

The details of the key management personnel remunerations are as follow:

Group	p
2022 \$'000	2021 \$'000
2,087	2,016
104	78
196	182
45	46
2,432	2,322
1,289	1,225
802	762
341	335
2,432	2,322
	2022 \$'000 2,087 104 196 45 2,432 1,289 802 341

The remuneration of key management personnel are determined by the Remuneration Committee having regard to the performance of individuals and market trends.

25. Dividend

	Group and C	ompany
	2022	2021
	\$'000	\$'000
First and final one-tier tax-exempt dividend paid of \$0.03 (2021: \$0.03)		
per ordinary share in respect of the previous financial year	1,597	1,597

The Directors of the Company recommend a first and final one-tier tax-exempt dividend of \$0.05 (2021: \$0.03) per ordinary share amounting to approximately \$2,662,000 (2021: \$1,597,000) to be paid in respect of the current financial year. This first and final dividend has not been recognised as a liability as at year end as it is subject to shareholders' approval at the forthcoming Annual General Meeting of the Company.

For The Financial Year Ended 31 December 2022

26. Segment information

Management has determined the operating segments based on the reports reviewed by the chief operating decision maker (Note 2.16).

The Group's operating businesses are organised and managed into 4 main operating segments, namely pallet/packaging, timber related products, Technical Wood® and related products, and pallet rental and others. The pallets/packaging segment is mainly engaged in the manufacture and supply of wooden pallets and cases for the packing of industrial products. The timber related products segment is mainly engaged in the trading of raw timber related products. The Technical Wood® and related products segment is mainly engaged in the manufacture of Technical Wood®, Technical Wood® flooring and wood waste collection. The pallet rental and others segment are mainly engaged in pallet-leasing business.

Management monitors the operating results of the segments separately for the purpose of making decisions about resources to be allocated and of assessing performance. Segment performance is evaluated based on operating profit or loss which is similar to the accounting profit or loss.

Income taxes and finance costs are managed by the management on a Group basis.

The accounting policies of the operating segments are the same as those described in the summary of significant accounting policies. There is no asymmetrical allocation to reportable segments.

Management evaluates performance on the basis of profit or loss from operations before income tax expense not including non-recurring gains and losses.

There is no change from prior periods in the measurement methods used to determine reported segment profit or loss.

The Group accounts for inter-segment sales and transfers on arm's length basis as if the sales or transfers were to third parties, which approximate market prices. These intersegment transactions are eliminated on consolidation. Segment results, assets and liabilities include items directly attributable to a segment as well as those that can be allocated on a reasonable basis.

Segment capital expenditure is the total costs incurred during the financial year to acquire segment assets that are expected to be used for more than one financial year.

26.1 Business segments

	Pallet/Pa	ckaging	Timber F	Related	Technical and Re Produ	lated	Pallet F		Elimir	nation	Consol	idated
	2022 \$'000	2021 \$'000	2022 \$'000	2021 \$'000	2022 \$'000	2021 \$'000	2022 \$'000	2021 \$'000	2022 \$'000	2021 \$'000	2022 \$'000	2021 \$'000
Segment revenue Sales to external customers Inter-segment sales	27,290 11,678	28,557 11,158	831 1,030	1,455 1,032	2,247 720	1,004 629	5,163	4,977 -	- (13,428)	- (12,819)	35,531 -	35,993 -
Total revenue	38,968	39,715	1,861	2,487	2,967	1,633	5,163	4,977	(13,428)	(12,819)	35,531	35,993
Segment results Finance costs	4,055	2,766	263	311	2,117	835	3,155	2,716	(2,048)	(548)	7,542 (398)	6,080 (433)
Profit before income tax Income tax expense											7,144 (1,579)	5,647 (1,251)
Profit for the year											5,565	4,396

For The Financial Year Ended 31 December 2022

26. Segment information (Continued)

26.1 Business segments (Continued)

			Technical	Pallet		
		Timber	Wood® and	Rental		
	Pallet/	Related	Related	and		
	Packaging	Products	Products	Others	Elimination	Consolidated
	\$'000	\$'000	\$'000	\$'000	\$'000	\$'000
Group						
31 December 2022						
Segment assets	47,653	2,002	6,748	17,400	(3,596)	70,207
Unallocated assets	_	_	_	_	_	
Total assets						70,207
Segment liabilities	9,992	142	220	811	(2,425)	8,740
Unallocated liabilities*	_	_	_	_	_	1,726
Total liabilities						10,466
Other segment						
information						
Capital expenditures	128	_	92	1,488	(882)	826
Depreciation	671	_	181	1,435	(306)	1,981
Amortisation	847	_	6	141	_	994
Property, plant and						
equipment written off	_	_	_	42	_	42
Gain on disposal of						
property, plant and	(2)			(400)		(410)
equipment Write-down of obsolete	(3)	_	_	(409)	_	(412)
inventories	267	_	_	_	_	267

Unallocated liabilities relate to income tax payables and deferred tax liabilities

For The Financial Year Ended 31 December 2022

26. Segment information (Continued)

26.1 Business segments (Continued)

			Technical	Pallet		
	Pallet/	Timber Related	Wood® and Related	Rental		
	Packaging	Products	Products	Others	Elimination	Consolidated
	\$'000	\$'000	\$'000	\$'000	\$'000	\$'000
Group 31 December 2021						
Segment assets Unallocated assets	48,965 -	1,401 -	4,785 -	15,569 -	(3,926)	66,794
Total assets						66,794
Segment liabilities Unallocated liabilities*	10,427 –	22 -	236	1,362 -	(3,228)	8,819 1,450
Total liabilities						10,269
Other segment information						
Capital expenditures	306	_	_	1,992	(513)	1,785
Depreciation	668	_	205	1,263	(72)	2,064
Amortisation	920	_	5	102	_	1,027
Impairment on property, plant and equipment Property, plant and	40	-	_	-	-	40
equipment written off Gain on disposal of	-	_	_	67	-	67
property, plant and equipment	_	_	_	(30)	_	(30)
Impairment on non-financial assets	295	_	_	_	_	295
Write-back of obsolete						
inventories	(49)	_	_	_	_	(49)

Unallocated liabilities relate to income tax payables and deferred tax liabilities

For The Financial Year Ended 31 December 2022

26. Segment information (Continued)

26.2 Geographical information

Revenue from external customers

	Singa	pore	Mala	ysia	Othe	ers	Conso	lidated
	2022	2021	2022	2021	2022	2021	2022	2021
	\$'000	\$'000	\$'000	\$'000	\$'000	\$'000	\$'000	\$'000
Revenue to external								
customers	28,696	28,490	3,775	4,678	3,060	2,825	35,531	35,993

The revenue information above is based on the location of the customers.

Major Customers

For financial year ended 31 December 2022 and 31 December 2021, there is no customers whose revenue represents more than 10% of the Group's total revenue.

Location of non-current assets

	Singa	apore	Mala	ıysia	Oth	ers	Conso	lidated
	2022 \$'000	2021 \$'000	2022 \$'000	2021 \$'000	2022 \$'000	2021 \$'000	2022 \$'000	2021 \$'000
Non-current assets	10,492	12,229	5,108	5,666		_	15,600	17,895

Non-current assets consist of property, plant and equipment and right-of-use assets as presented in the statement of financial position of the Group.

27. Financial instruments and financial risk

The Group's and the Company's activities expose it to credit risks, market risks (including foreign currency risks and interest rate risks) and liquidity risks. The Group's and the Company's overall risk management strategy seeks to minimise adverse effects from the volatility of financial markets on the Group's and the Company's financial performance.

The Board of Directors is responsible for setting the objectives and underlying principles of financial risk management for the Group and the Company. The Group's and the Company's management then establishes the detailed policies such as authority levels, oversight responsibilities, risk identification and measurement and exposure limits, in accordance with the objectives and underlying principles approved by the Board of Directors.

There has been no change to the Group's and the Company's exposure to these financial risks or the manner in which they manage and measure the risk. Market risk exposures are measured using sensitivity analysis as indicated below.

For The Financial Year Ended 31 December 2022

Financial instruments and financial risk (Continued)

27.1 Credit risks

Credit risk is the risk of financial loss to the Group if a customer or counterparty to a financial instrument fails to meet its contractual obligations. The Group is mainly exposed to credit risk from credit sales. It is the Group's policy, implemented locally, to assess the credit risk of new customers before entering contracts.

The Board of Directors has established a credit policy under which each new customer is analysed individually for creditworthiness before the Group's standard payment and delivery terms and conditions are offered. Credit limits are established for each customer.

The Board of Directors determines concentrations of credit risk by periodic monitoring, at least annually, of the credit limit of existing customers and through a monthly review of the trade receivables' ageing analysis. Customers are assessed individually for any period-end receivables if specific information is available and the expected credit losses are estimated to be 100%.

The Group's and the Company's major classes of financial assets are trade and other receivables, fixed deposits and cash and cash equivalents.

As the Group and the Company do not hold collateral, the maximum exposure to credit risk to each class of financial instruments is the carrying amount of that class of financial instruments presented on the statements of financial position, except as follows:

2022 2	021
\$'000\$	000
Financial guarantees provided for facilities	
(Note 23) 301	192

The Group and the Company do not have any significant credit risk exposure to any single counterparty or any group of counterparties having similar characteristics except for the top five trade receivables from third parties which accounts for 28% (2021: 27%) and 35% (2021: 29%) of the Group's and the Company's total trade receivables respectively, and receivables from subsidiaries which accounts for 7% (2021: 16%) of the Company's total trade receivables, as at the end of the financial year. The Group defines counterparties as having similar characteristics if they are related entities.

For The Financial Year Ended 31 December 2022

27. Financial instruments and financial risk (Continued)

27.1 Credit risks (Continued)

Trade receivables

The aging analysis of trade receivables is as follows:

Group

		2022 Loss			2021 Loss	
	Gross a \$'000	llowance \$'000	Net \$'000	Gross \$'000	allowance \$'000	Net \$'000
Current	3,885	(26)	3,859	4,023	(28)	3,995
Past due 1 to 30 days	1,139	(8)	1,131	1,428	(20)	1,408
Past due 31 to 60 days Past due for more than	400	(4)	396	429	(4)	425
60 days	385	(134)	251	357	(156)	201
	5,809	(172)	5,637	6,237	(208)	6,029

Company

· · · · · · · · · · · · · · · · · · ·		2022 Loss			2021 Loss	
	Gross \$'000	allowance \$'000	Net \$'000	Gross a \$'000	llowance \$'000	Net \$'000
Current	3,320	(21)	3,299	3,787	(22)	3,765
Past due 1 to 30 days	860	(5)	855	1,456	(6)	1,450
Past due 31 to 60 days Past due for more than	195	(1)	194	302	(2)	300
60 days	85	(11)	74	98	(11)	87
	4,460	(38)	4,422	5,643	(41)	5,602

Management measures loss allowance for trade receivables at an amount equal to lifetime expected credit losses ("ECL"). The ECL on trade receivables are determined based on historical loss rates and historical payment pattern, adjusted for the current conditions and forecast of future economic conditions that may affect the ability of the customers to settle the trade receivables at the end of the financial year.

Management is confident on the recoveries of the Company's past due trade receivables due from subsidiaries having taken into account the available internal information on the subsidiaries' past, current and expected operating performance. In addition, the timing of payment is controlled by the Company taking into account cash flow management within the Group. Accordingly, management has measured the ECL on the Group's and the Company's trade receivables to be insignificant.

A trade receivable is written off when there is information indicating that the customer is in severe financial difficulty and there is no realistic prospect of recovery, e.g. when the customer has been placed under liquidation or has entered into bankruptcy proceedings. The Group and the Company did not write-off any debt (2021: \$Nil) during the financial year.

For The Financial Year Ended 31 December 2022

Financial instruments and financial risk (Continued)

27.1 Credit risks (Continued)

Non-trade receivables

Management monitors and assess at the end of the financial year on any indicator of significant increase in credit risk for the non-trade receivables due from third parties (Note 8). In the assessment for indicators, management took into account information that are available internally about these counterparties and if the entities had defaulted in their debts. Based on the assessment, management has determined that the credit risk for these assets has not increased significantly since their initial recognition, and accordingly, the non-trade amounts have been measured based on 12-month expected credit loss model. At the end of the financial year, the Group and the Company did not expect any significant credit losses from non-performance by the counterparties and accordingly, no loss allowance has been recognised.

A non-trade receivable is written off when there is information indicating that the debtor is in severe financial difficulty and there is no realistic prospect of recovery, e.g. when the debtor has been placed under liquidation or has entered into bankruptcy proceedings. The Group and the Company has writtenoff \$Nil and \$Nil of irrevocable non-trade receivable (2021: \$81,000 and \$1,000) respectively during the financial year.

For the Company's non-trade receivables due from a subsidiary, LHT Gpac Technology (M) Sdn. Bhd. ("LHT Gpac") amounting to \$217,000 (2021: \$517,000) (Note 8), management has taken into account the available internal information on the subsidiary's past, current and expected operating performance and cash flow position. The management monitors and assesses at the end of the financial year on any indicator of change in credit risk on the amount due from the subsidiary, by considering its performance ratio and any default in external debts. The risk of default is considered to be minimal and subject to immaterial credit loss.

Cash and cash equivalents and fixed deposits

Credit risk also arises from balances held with banks. The Group and the Company substantially placed its bank balances and fixed deposits in 3 and 2 (2021: 3 and 2) banks which represent 98% and 92% (2021: 92% and 98%) respectively of the Group's and the Company's bank balances and fixed deposits as at 31 December 2022.

The Board of Directors monitors the credit ratings of counterparties regularly. Impairment of bank balances, and fixed deposits have been measured based on 12-month expected credit loss model. At the end of the financial year, the Group and the Company did not expect any material credit losses from non-performance by these banks which are assigned with minimum rating "A" and above by international credit-rating agencies.

Financial guarantee contracts

The Company has issued financial guarantees to banks and a financial institution for its subsidiaries' facilities. These guarantees are subject to the impairment requirements of SFRS(I) 9. The Company has assessed that its subsidiaries have strong financial capacity to meet the contractual cash flow obligations in the near future and hence, does not expect significant credit losses arising from these guarantees.

For The Financial Year Ended 31 December 2022

27. Financial instruments and financial risk (Continued)

27.2 Market risks

The Group's and the Company's activities are affected by various financial risks, including the effects of changes in foreign currency exchange rates and interest rates as described in the following paragraphs. The policies for managing each of these risks are summarised below.

Foreign currency risk

The Group is exposed to currency risk on sales, purchases and expenditure that are denominated in a currency other than the respective functional currencies of Group entities and the Company. The currencies in which these transactions are denominated are mainly Singapore Dollar ("SGD"), Malaysian Ringgit ("RM"), United States Dollar ("USD"), and Chinese Renminbi ("RMB"). Exposure to currency risk is monitored on an ongoing basis and the Group endeavours to keep the net exposure at an acceptable level.

At the end of the financial year, the carrying amounts of monetary assets and monetary liabilities denominated in currencies other than the respective Group entities' functional currencies are as follows:

	Functional		ompany		
	SGD	RM	ne Group VND	Total	SGD
2022	\$'000	\$'000	\$'000	\$'000	\$'000
Monetary assets					
SGD	_	163	_	163	_
RM	65	_	_	65	87
USD	941	2	114	1,057	101
Monetary liabilities RM USD	18 35	- -	-	18 35	519 35
Less: Intragroup payable RM SGD	525 –	- 2	-	525 2	- -
Currency exposure of finar functional currency SGD	-	of those	denominated	161	-
RM USD	(478) 906	2	- 114	(478) 1,022	(432) 66

For The Financial Year Ended 31 December 2022

27. Financial instruments and financial risk (Continued)

27.2 Market risks (Continued)

Foreign currency risk (Continued)

			oup		mpany
	Functional		of individual ne Group	entities	
	SGD	RM	VND	Total	SGD
	\$'000	\$'000	\$'000	\$'000	\$'000
2021	4 000	4 000	4 555		+ 000
Monetary assets					
SGD	_	734	_	734	_
RM	78	_	_	78	78
USD	1,360	31	96	1,487	576
RMB	41	_	_	41	41
Monetary liabilities					
RM	416	_	_	416	399
USD	8	7	_	15	_
•					
Less: Intragroup payable					
SGD	_	517	_	517	_
Currency exposure of finar	ncial assets net	t of those	denominated	in the respective	entities'
functional currency					
SGD	_	217	_	217	_
RM	(338)	_	_	(338)	(321)
USD	1,352	24	96	1,472	576
RMB	41	_		41	41

The Company has a number of investments in foreign subsidiaries, whose net assets are exposed to currency translation risk. The Group does not currently designate its foreign currency denominated debt as a hedging instrument for the purpose of hedging the translation of its foreign operations.

Foreign currency sensitivity analysis

The following table details the sensitivity to a 10% (2021: 10%) increase and decrease in the relevant foreign currencies against the functional currency of the respective entities within the Group with all other variables held constant. 10% is the sensitivity rate used when reporting foreign currency risk internally to key management personnel and represents management's assessment of the reasonably possible change in foreign exchange rates. The sensitivity analysis includes only outstanding foreign currency denominated monetary items and adjusts their translation at the period end for a 10% change in foreign currency rates. The sensitivity analysis includes external loans as well as loans to foreign operations within the Group where they gave rise to an impact on the Group's profit or loss.

For The Financial Year Ended 31 December 2022

27. Financial instruments and financial risk (Continued)

27.2 Market risks (Continued)

Foreign currency risk (Continued)

Foreign currency sensitivity analysis (Continued)

If the relevant foreign currency weakens by 10% against the functional currency of each Group entity, profit will increase/(decrease) by:

	Group		Company		
	Increase/(Decrease) in	n profit for the year		
	2022	2021	2022	2021	
	\$'000	\$'000	\$'000	\$'000	
RM					
Strengthens against SGD	(48)	(34)	(43)	(32)	
Weakens against SGD	48	34	43	32	
USD					
Strengthens against SGD	102	147	7	58	
Weakens against SGD	(102)	(147)	(7)	(58)	

(ii) Interest rate risk

The Group's and the Company's exposure to interest rate risk arises from interest-bearing financial assets and liabilities. The Group's and the Company's policy is to maintain an efficient and optimum cost structure using a combination of fixed and variable rate debts, long and short-term borrowings.

At the end of the financial year, the Group does not have any significant exposure to cash flow interest rate risk. Its interest rate risk is primarily attributable to lease liabilities which are mainly subject to fixed interest rates, as shown in Note 11 to the financial statements. The Group does not use derivative financial instruments to hedge its interest rate risk.

The Group does not account for any fixed rate financial assets or financial liabilities at fair value through profit or loss, and the Group does not designate derivatives as hedging instruments under a fair value hedge accounting model. Therefore, a change in interest rate at the reporting date would not affect profit or loss.

For The Financial Year Ended 31 December 2022

Financial instruments and financial risk (Continued)

27.3 Liquidity risk

Liquidity risk is the risk that the Group will encounter difficulty in meeting the obligations associated with its financial liabilities that are settled by delivering cash or another financial assets. The Group's approach to managing liquidity is to ensure, as far as possible, that it will always have sufficient liquidity to meet its liabilities when due, under both normal and stressed conditions, without incurring unacceptable losses or risking damage to the Group's reputation.

The Group's and the Company's liquidity risks are managed centrally by maintaining an adequate level of cash and cash equivalents as well as to match the payment and receipt cycle to finance the Group's and the Company's operations. Long-term borrowing is a preferred source of financing to ensure continuity of funding. The Group and the Company also ensure there are adequate lines of bank credit to address any short-term funding requirement. The Group's and the Company's surplus funds are also managed centrally by placing them with reputable financial institutions.

Contractual maturity analysis - non-derivative financial instruments

The following table details the Group's and the Company's remaining contractual maturity for its nonderivative financial liabilities. The table has been drawn up based on undiscounted cash flows of financial instrument based on the earlier of the contractual date or when the Group and the Company expected to pay. The table includes both expected interest and principal cash flows.

	Not later than			
	1 year or	Between	Over	Total
	\$'000	1 to 5 years \$'000	5 years \$'000	\$'000
Group				
2022 Interest bearing				
- lease liabilities	1,142	2,421	7,236	10,799
Non-interest bearing				
 trade and other payables* 	2,124		_	2,124
	3,266	2,421	7,236	12,923
2021 Interest bearing				
lease liabilitiesNon-interest bearing	1,131	3,041	7,561	11,733
- trade and other payables*	1,959		_	1,959
	3,090	3,041	7,561	13,692

Excluding GST/VAT payables, provision for unutilised leave, advances from customers and deferred capital grant.

For The Financial Year Ended 31 December 2022

27. Financial instruments and financial risk (Continued)

27.3 Liquidity risk (Continued)

Contractual maturity analysis - non-derivative financial instruments (Continued)

	Not later			
	than	Between	Over	
	1 year or	1 to 5 years	5 years	Total
	\$'000	\$'000	\$'000	\$'000
Company		 	 	
2022				
Interest bearing				
- lease liabilities	947	2,318	7,236	10,501
Non-interest bearing				
 trade and other payables* 	2,690	_		2,690
	3,637	2,318	7,236	13,191
Financial guarantee contracts (Note 23)	267	34	_	301
Company				
2021				
Interest bearing				
- lease liabilities	986	2,907	7,561	11,454
Non-interest bearing	0.000			0.000
trade and other payables*	2,386			2,386
	3,372	2,907	7,561	13,840
Financial guarantee contracts (Note 23)	192	_	_	192

Excluding GST/VAT payables, provision for unutilised leave, advances from customers and deferred capital grant.

The disclosed amount for the financial guarantee contract represents the maximum amount and at the earliest period for which the Company could be called upon by the bank or financial institution to pay should the subsidiaries default on the repayments (Note 23).

For The Financial Year Ended 31 December 2022

Capital management policies and objectives 28.

The Group and the Company manages its capital to ensure that entities in the Group and the Company will be able to continue as a going concern while maximising the return to stakeholders through the optimisation of the debt and equity balance.

The capital structure of the Group consists of equity attributable to owners of the Company, comprising issued share capital (Note 13), reserves and retained earnings as disclosed in the consolidated statement of changes in equity.

The Group's management reviews the capital structure on a semi-annual basis. As a part of this review, the management considers the cost of capital and the risks associated with each class of capital. The Group will balance its overall capital structure through the payment of dividends, new shares issues and share buy-backs as well as the utilisation of new banking facilities or the repayment of existing borrowings.

As disclosed in Note 6, a subsidiary of the Group in the People's Republic of China is subjected to local exchange control regulations. These regulations place restrictions on exporting capital out of the country other than through dividends.

The Group and the Company are not subjected to any externally imposed capital requirements for the financial years ended 31 December 2022 and 31 December 2021.

The Group and the Company's overall strategy remains unchanged from 2021.

29. Fair values measurement

29.1 Fair value of non-financial assets that are carried at fair value

The Group and the Company do not have any non-financial assets that are measured at fair value.

29.2 Financial instruments that are not carried at fair value and whose carrying amounts are a reasonable approximation of fair value

The carrying amounts of trade and other receivables, fixed deposits, cash and cash equivalents, trade and other payables approximate their respective fair values due to the relative short-term maturity of these financial instruments.

29.3 Financial instruments that are carried at fair value

The Group and the Company do not hold any financial instruments that are measured at fair value as at the end of the financial year.

For The Financial Year Ended 31 December 2022

30. Subsequent events

On 29 December 2022, a wholly owned subsidiary of the Company, LHT Ecotech Resources Pte Ltd has entered into an Option to Purchase agreement with DBS Bank Ltd, for an option to purchase a property at 6 Tuas South Street 10, Singapore 636941, being JTC Private Lot A3001668 at PIC 8201210051 comprised in Lot 04735P MK 7. As of 31 December 2022, the option fee of \$38,500 being 1% of the total purchase consideration was paid on the above acceptance date and recorded as part of the prepayment (Note 8).

Subsequently on 9 January 2023, the subsidiary has exercised the option and entered into a conditional sales and purchase agreement to purchase the above said property for a total consideration of \$3,850,000.

The sales and purchase of the of the Property is subject to the following conditions:

- the Proposed Purchaser obtaining the written consent and/or approval of JTC;
- all clearances from the relevant authorities required by the Proposed Purchaser to complete the sale and purchase of the Property ("Clearances") and all such terms and conditions as JTC and such relevant authorities may impose from time to time in their absolute discretion;
- the terms and conditions of the JTC Lease; and
- the terms and conditions of the JTC Lease not being determined by JTC for any reason whatsoever.

Authorisation of financial statements

The consolidated financial statements of the Group and the statement of financial position and statement of changes in equity of the Company for the financial year ended 31 December 2022 were authorised for issue by the Board of Directors on 27 March 2023.

Supplementary Information In Compliance With SGX-ST

MATERIAL CONTRACT 1

No material contracts to which the Company or any subsidiary company is a party involving the CEO, Managing Director, each director, or each controlling shareholder, and are still subsisted at the end of the financial year, or if not subsisting, entered into since the end of the previous financial year.

INTERESTED PERSON TRANSACTION [Listing Rule Chapter 9]

In compliance with chapter 9 of the Listing Manual ("the Manual") of the Singapore Exchange Securities Trading Limited, there were no transactions with interested persons (as defined in the Manual) for the financial year ended 31 December 2022 that exceeded the stipulated threshold. During the year, the aggregate amount of interested person transactions conducted, excluding transactions less than \$100,000 was \$660,160 as shown in the table below.

Name of Interested Person	Aggregate value of all interested person transactions during the financial year under review (excluding transactions less than \$100,000 and transactions conducted under shareholders' mandate pursuant to Rule 920)	Aggregate value of all interested person transactions conducted under shareholders' mandate pursuant to Rule 920 (excluding transactions less than \$100,000)
Hwee Wong Transport Trading Pte Ltd ("HWT")	HWT provides transport services to the Company. \$534,620	-
Leayong Trading ("LT")	LT provides transport services to subsidiaries of the Company \$68,085	_
Gold Leayong Trading ("GLT")	GLT provides transport services to subsidiaries of the Company \$57,455	_
Total	\$660,160	-

For interested person transactions above, there were no transactions with interested persons as defined in the SGX's Listing Manual for the financial year ended 31 December 2022 that exceeded the stipulated threshold. Therefore, no shareholders' mandate pursuant to Rule 920 has been obtained.

3 **RISK MANAGEMENT POLICY AND PROCESS**

Business Risk Management 3.1

The Group's market for its pallets and packaging products are predominantly in Singapore where it serves a broad range of industry segments and the demand for the Group's wooden pallets and packaging products will depend on the cumulative level of business activities in all these industries in Singapore. As such, the Group's business will be affected by economic fluctuations in Singapore.

The Group further expects the establishment of its subsidiary companies and appointment of marketing agents overseas will improve the international market for Technical Wood products, IPPC pallets and packaging products, but this is subject to the effect of the global economy. The wider acceptance of environmental-friendly technical wood products, ECR pallets and pest-free pallet products will have a positive impact on the Group's performance.

Supplementary Information In Compliance With SGX-ST

3.2 **Raw Material Risk Management**

As most of the Group's raw materials for the pallet and packaging products are sourced from overseas, particularly from Australia, New Zealand and China, the Group's cost of raw materials will be affected by fluctuations in freight costs and currencies, which in turn will affect our production cost. In order to contain the impact of this fluctuation, the Group monitors currency movements and may hedge when necessary.

3.3 **Human Resource Management**

The Group recognises the importance of human capital and employee's morale within the organisation. It has in place a systematic process in ensuring that employees are competitively rewarded and incentives and bonuses are accorded based on the performance of the companies within the Group and the performance of the employees.

3.4 Safety and Emergency Risk Management

The Group strongly emphasises the importance of health and safety, especially fire safety in this hazardous wood industry, and recognises the criticalness of providing uninterrupted flow of products and services. The Group has in place Fire and Safety Committees which are set up to review and advise on proper health and safety issues, fire prevention and emergency preparedness in the handling of incidents. There is also close coordination between various committees in emergency response and preparedness. The Company is a member of the Safety & Security Watch Group (SSWG) of Sungei Kadut and Kranji Industrial Estates and plays an important role in assisting SPF and SCDF in handling of incidents relating to security and civil emergencies.

3.5 **Financial Risk Management**

The Group's financial risks mainly consist of interest rate risk, liquidity risk, credit risk, foreign currency risk, and capital risk management which arise from the Group's financial instruments. The details of the management of these risks are stated on pages 76 to 85 - Notes 27 and 28 of the Notes to the Financial Statements for the year ended 31 December 2022.

LHT Holdings Limited (the "Company") and its subsidiaries (the "Group") are committed to maintaining good corporate governance and transparency in the Company's business practices. The board of Directors ("Board") and the Management believe that good corporate governance helps to maintain an ethical business environment, which is essential to the long-term sustainability of the Group's business performance. To protect the interests of the Company's shareholders (the "Shareholders"), the Board and its committees have established policies and procedures to govern their business activities guided by their respective Terms of References.

This Report describes the Company's corporate governance processes and activities for the financial year ended 31 December 2022 ("FY2022") with specific reference to the revised Code of Corporate Governance 2018 (the "Code") issued by The Monetary Authority of Singapore on 6th August 2018. The Company has complied with the Code except where otherwise explained. For ease of reference, the relevant principles and provisions of the Code discussed are in italics.

BOARD MATTERS

THE BOARD'S CONDUCT OF AFFAIRS

PRINCIPLE 1:

The company is headed by an effective Board which is collectively responsible and works with Management for the long-term success of the company.

The Board oversees the overall strategy and business direction of the Group and is responsible for its success. The Management plays a pivotal role in providing complete, adequate and timely information to assist the Board to fulfil its responsibilities.

Provision 1.1

Directors are fiduciaries who act objectively in the best interests of the company and hold Management accountable for performance. The Board puts in place a code of conduct and ethics, sets appropriate tone-from-the-top and desired organisational culture, and ensures proper accountability within the company. Directors facing conflicts of interest recuse themselves from discussions and decisions involving the issues of conflict.

Principal Duties of the Board

The principal functions of the Board include, among other things, providing entrepreneurial leadership, setting the appropriate tone-from-the-top and a desired organisational culture, monitoring Management's performance, establishing a framework for prudent and effective internal controls to manage risk, safeguarding shareholders' interests and the Group's assets as well as setting values and standards (including ethical standards) for the Group. The Board is also mindful of the Group's social responsibilities.

The Board sets the directions for the Group where ethics and values are concerned. This helps to nature an environment where integrity and accountability are vital to the success of the Group.

The Board's Conduct of Affairs

The primary function of the Board is to provide entrepreneurial leadership to protect and enhance long-term value and returns for its shareholders. Besides carrying out its statutory responsibilities, the Board's role is to:

- Assume the responsibility of corporate governance;
- Approve the Group's policies, strategies and financial plans;
- Guide the formulation of the Group's overall long-term strategic plans and performance objectives as well as operational initiatives;

- Establish and oversee the process of evaluating the adequacy of internal controls, risk management, financial reporting and compliance;
- Review and approve annual budgets, major funding proposals, investment and divestment proposals;
- Monitor the performance of the management;
- Set the Company's values and ethical standards, and ensure that obligation to shareholders and other stakeholders are understood and duly met;
- Consider sustainability issues such as climate, environmental and social and governance factors as part of its strategic formulation;
- Review the Group's financial and management performance;
- Oversee the business of the Group and monitor the performance of the Company's management;
- Approval of nominations for the Board by the Nominating Committee and endorsing the appointments of the key executives and senior management;
- Review recommendations made by the Audit and Risk Committee on the appointment re-appointment or removal of external auditors;
- Review recommendations made by the Remuneration Committee and approve the remuneration packages for the Board and key management;

The Board exercises due diligence and independent judgment in dealing with the business affairs of the Group and works with the Management team to make objective decisions in the interest of the Group.

The Group is guided by a conflict of interest policy when approving any business transaction to ensure no unfair or favouritism to any business counterparts. The director who has a conflict of interest and when his or her interest is likely to have an impact on transactions or decisions under discussion by the Board is required to immediately declare his or her interest to the Board, excuses himself or herself from the information flow or participating in any discussion or voting related to the transactions, unless the Board believes that his or her presence and participation is necessary.

Provision 1.2

Directors understand the company's business as well as their directorship duties (including their roles as executive, non-executive and independent directors). Directors are provided with opportunities to develop and maintain their skills and knowledge at the company's expense. The induction, training and development provided to new and existing directors are disclosed in the company's annual report.

Continuous Training, Orientation and Development of Directors

The Company maintains a training budget to fund existing Directors' participation at industry conferences and seminars and attendance at any course of instruction/training programme relevant to their Director's duties. The training budget is open to every Director and subject to approval by the Managing Director. The Company has adopted an open policy that welcomes the Directors to seek clarification on any aspects of the Company's operations or business decisions. The Managing Director will make necessary arrangements to clarify their queries through briefings, informal discussions or explanations when required by the Directors.

Upon appointment as a director, each director receives a formal letter of appointment from the company with the relevant information on his/her duties and responsibilities as a director, including the company's corporate governance processes and the relevant statutory and regulatory compliance issues. Orientation courses and educational programs will be organised for each new director to ensure that the incoming director is familiar with the Group's key business and governance practices.

To make sure all Board members are aware of the latest regulatory changes, the Corporate Secretary circulates all announcements, reports, press releases, articles from local newspapers published or issued by the Singapore Exchange Securities Trading Limited ("SGX-ST"), the Singapore Institute of Directors ("SID"), or the Accounting and Corporate Regulatory Authority of Singapore ("ACRA"), to help the Board members keep abreast of the current industry trends and to comply with all business regulations and standards that are currently in force.

The Board is also regularly updated on risk management, corporate governance, insider trading and the key relevant regulatory requirements to enable them to properly to discharge their duties as Board or Board Committee members properly. The details of updates, briefings and training programmes attended by the Directors in FY2022 are as follows:-

- BDO Financial Reporting Standard (FRS) Virtual Workshop 2022 Module 1 by BDO on 5 October 2022
- BDO Financial Reporting Standard (FRS) Virtual Workshop 2022 Module 2 by BDO on 6 October 2022
- Singapore Budget Seminar 2022 by BDO LLP
- Webinar on Transfer Pricing Adjustments by BDO Tax Advisory Pte Ltd on 10 February 2022
- Launch of the Singapore Directorship Report 2022 by Singapore Institute of Directors (SID)
- SID Corporate Governance Roundup 2022 by SID on 16 November 2022
- LED Environmental, Social and Governance Essentials by SID on 15 June 2022 (Mandatory programme required by SGX for all directors in the listed companies)
- The Cambridge Earth on Board Sustainability Education Online Programme for Directors by the University of Cambridge Institute for Sustainability Leadership and Earth on Board from 25 to 26 May 2022 and from 8 to 9 June 2022
- PAIB Virtual Conference 2022: From Why to Why not: Sustainability for Growth and Innovation (Live Webinar), organised by ISCA (Institute of Singapore Chartered Accountants)
- CPA Australia, SAC, IVSC-IVAS (Institute of Valuers and Appraisers, Singapore) Business Valuation on 6 to 7 Oct 2022
- Corporate Governance Week by SIAS [Securities Investors Association (Singapore)]
 - Corporate Governance Conference 2022 (Virtual). "Advancing Corporate Governance In An Age Of Disruption" on 10 October 2022
 - Corporate Governance Forum 2 (Virtual). "Does Diversity Enhance Performance?" on 12 October 2022
 - Corporate Governance Forum 3 (Virtual). "Does The Role Of An Internal Auditor Enhance Corporate Governance In Listed Companies – Does It Add Value?" on 13 October 2022
 - Investor Forum (Virtual). Does ESG Help To Improve Shareholder Value?
- Charity Governance Conference and Workshops 2022 from 8 to 9 September 2022, organised by SIAS

Personal Data Protection (PDP) Week 2022 - Accelerate Business Growth With Trusted Data, organised by Personal Data Protection Commission Singapore from 18 to 21 July 2022

PDP Seminar 2022, on Wednesday, 20 July 2022

[Virtual Session] The Road Ahead for Organisational Accountability: Effective Implementations Contextual Application and Regulatory Expectation By Centre for Information Policy Leadership and Personal Data Protection Commission, Thursday, on 21 July 2022

- ACCA Technical Symposium on 23 September 2022
- Training by SGX-GCNS (Global Compact Network Singapore) for the Workshop on Taskforce for Climate-related Financial Disclosure (TCFD), All-Sectors-Virtual session on 21 April 2022
- Event by CSIS (Chartered Secretaries Institute of Singapore) on hybrid AGM on 29 August 2022
- CPA Virtual Congress 2022 by CPA Australia
- Personal Data Protection Act (PDPA) training by RSM Singapore
- Cybersecurity Awareness Training by RSM Singapore on 9 September 2022

Provision 1.3

The Board decides on matters that require its approval and clearly communicates this to Management in writing. Matters requiring board approval are disclosed in the company's annual report.

Board Approval

The Group adopted internal guidelines and communicated and set forth matters below are required the Board's approval. Under these guidelines are:

- major funding proposals
- investment and divestment proposals
- material acquisitions and disposals of assets
- corporate restructuring exercise
- commitments to short-term or long-term loans
- application for banking facilities and lines of credit from banks and financial institutions
- unbudgeted huge capital expenditures
- entering into material contracts and agreements

Provision 1.4

Board committees, including Executive Committees (if any), are formed with clear written terms of reference setting out their compositions, authorities and duties, including reporting back to the Board. The names of the committee members, the terms of reference, any delegation of the Board's authority to make decisions, and a summary of each committee's activities, are disclosed in the company's annual report.

Delegation by the Board

The Board is supported by several committees which assist it in discharging its responsibilities and in enhancing the Company's corporate governance framework. These committees include the Audit and Risk Committee ("ARC"), the Nominating Committee ("NC"), and the Remuneration Committee ("RC"). Each Board committee has its specific Terms of Reference that set out the scope of its duties and responsibilities, rules and regulations, and procedures governing how it should operate and its view when making decisions.

Provision 1.5

Directors attend and actively participate in Board and board committee meetings. The number of such meetings and each individual director's attendances at such meetings are disclosed in the company's annual report. Directors with multiple board representations ensure that sufficient time and attention are given to the affairs of each company.

Board Meetings and Attendance

The Board and its committees meet regularly through scheduled meetings and as and when warranted by particular circumstances. If Directors are unable to attend meetings in person, telephonic means of communication are allowed under the Constitution of the Company's Constitution. To enable members of the Board and its committees to prepare for the meetings, meetings agendas, board papers and related materials are circulated to the Board members before the meeting.

The Board meets at least twice a year, with additional meetings convened when necessary. During FY2022, the Company has held two (2) Board Meetings.

Multiple Board Representations

All Directors are required to declare their board representations. The NC will review for multiple board representations held by the Directors on a half-yearly basis to ensure that sufficient time and attention is given to the affairs of the Company. The NC considers that multiple board representations held presently by the Directors do not impede their respective performance in carrying out their duties as a Director of the Company.

The Directors committed considerable time towards the board meetings and board committee meetings held in FY2022. Some Directors adjusted their schedules to ensure full participation in the board or board committee meetings to deliberate the Group business issues. The NC is of the view that the Directors have committed their time effectively to discharge their responsibilities.

A record of the Directors' attendance at the Board and Board Committee meetings as well as general meeting for FY2022 is set out below:

Directors' Attendance at Board and Board Committee Meetings and General Meeting

	Во	ard		nd Risk nittee	Nomir Comn			eration nittee	General	Meeting
Name	No. of Meetings held	No of Meetings Attended								
Yap Mui Kee (Managing Director)	2	2	2	2#	2	2#	2	2#	1	1
Tan Kim Sing (Executive Director)	2	2	2	2#	2	2#	2	2#	1	1
Billy Neo Kian Wee (Executive Director)	2	2	2	2#	2	2#	2	2#	1	1
Tan Kok Hiang (Non-Executive Lead Independent Director)	2	2	2	2	2	2	2	2	1	1
Low Peng Kit (Non-Executive Independent Director)	2	2	2	2	2	2	2	2	1	1
Wu Chiaw Ching (Non-Executive Independent Director)	2	2	2	2	2	2	2	2	1	1
Li Suet Man (Non-Executive Independent Director)	2	2	2	2	2	2	2	2	1	1
Sally Yap Mei Yen** (Alternate Director to Yap Mui Kee and Corporate Secretary)	2	2	2	2#	2	2#	2	2#	1	1

[#] By invitation.

Management provides directors with complete, adequate and timely information prior to meetings and on an on-going basis to enable them to make informed decisions and discharge their duties and responsibilities.

Access to information

Management places a high priority on providing complete, adequate and timely information to the Board on an on-going basis, to assist the Directors to discharging their duties efficiently and effectively. Board members receive management reports on the operations and financial performance of the Group which include updates on the Group's financial status, cash flow positions and performance of the Group's assets. The Board will also be updated on current industry trends and developments. As far as possible, Board members will receive the Board papers not less than five business days before the meeting to enable them to have sufficient time to consider and deliberate issues to be considered at the meetings. Minutes of the previous meetings are tabled and confirmed at Board meetings for the Directors' information.

^{**} Yap Mui Kee and Sally Yap Mei Yen are sisters

Provision 1.7

Directors have separate and independent access to Management, the company secretary, and external advisers (where necessary) at the company's expense. The appointment and removal of the company secretary is a decision of the Board as a whole.

Access to Management and Corporate Secretary

The Board has at all times separate and independent access to Management through electronic mail, telephone and face-to-face meetings. It is entitled at all times to request any additional information needed to make informed decisions. The key management staff, the Statutory Auditors, BDO LLP and Internal Auditors, D'Ark Services Pte Ltd are invited to attend Board and Board Committee meetings to update or to provide independent professional advice on specific issues to the Directors, where necessary.

Directors also have separate and independent access to the Corporate Secretary through electronic mail, telephone and meetings.

The Corporate Secretary is responsible for ensuring that the Board procedures are followed and all applicable rules and regulations are complied with. The Corporate Secretary also assists in coordinating the flow of information within the Group and helps the Chairperson in enhancing the Group's corporate governance practices and processes. The Board's approval is required for the appointment and removal of the Corporate Secretary.

Independent Professional Advice

Where required, procedures are also in place for the Board and individual Board Committees to seek independent professional advice on their Directors' duties and responsibilities at the Company's expense.

BOARD COMPOSITION AND GUIDANCE

PRINCIPLE 2:

The Board has an appropriate level of independence and diversity of thought and background in its composition to enable it to make decisions in the best interests of the company.

Provisions 2.1

An "independent" director is one who is independent in conduct, character and judgement, and has no relationship with the company, its related corporations, its substantial shareholders or its officers that could interfere, or be reasonably perceived to interfere, with the exercise of the director's independent business judgement in the best interests of the company.

Independent directors make up a majority of the Board where the Chairman is not independent.

Provisions 2.3

Non-executive directors make up a majority of the Board.

Key information of Directors is set out on pages 105 to 108 of this Annual Report.

Board Independence

The Independent of any Independent Directors (IDs) who have served the Board beyond nine years

In line with Provision 2.1 of the Code, the Board has reviewed the number of years served by each Non-Executive Independent Director. The NC noted that three members, Mr Tan Kok Hiang, Mr Low Peng Kit and Dr Wu Chiaw Ching, had served the Company for more than nine years. Having considered their experience and in-depth knowledge in the Group's business operations, continuous contributions at the Board level in terms of impartial and constructive advice; the Board was of the view that there was no material conflict between their tenure and their ability to discharge their role as Non-Executive Independent Directors.

The Board has subjected the three members through a rigorous review process by all the other fellow directors to establish their independence before deciding if they should continue with the appointment. After due consideration and with the concurrence of the NC, the Board is of the view that Mr Tan Kok Hiang, Mr Low Peng Kit and Dr Wu Chiaw Ching have demonstrated strong independence in both their character and judgement over the years to discharge their duties and responsibilities as independent directors of the Company, and with the utmost commitment in upholding the interest of the non-controlling shareholders.

They have expressed individual viewpoints and debated objectively with the Management on all business decisions. They have sought clarification and amplification as they deemed necessary, including direct access to the Management. Taking into account the above, and also having considered the need for the Board's renewal against tenure and benefits, the Board has affirmed their independence status and resolved that Mr Tan Kok Hiang, Mr Low Peng Kit and Dr Wu Chiaw Ching continue to assume their roles as independent directors, notwithstanding they have served on the Board beyond nine years from the date of their first appointment.

On 11 January 2023, Singapore Exchange Regulation (SGX RegCo) announced Listing Rule changes to limit to nine years the tenure of independent directors (IDs) serving on the boards of listed companies and to the two-tier vote mechanism for listed companies to retain long serving IDs who have served for more than nine years.

We are aware that as transition, IDs whose tenure exceeds the nine year limit can continue to serve as independent directors until the listed companies' annual general meeting (AGM) held for the financial year ending on or after 31 December 2023.

The Nominating Committees is currently expanding and tapping on the resources or services provided by the relevant organisations such as the Council for Board Diversity, the Singapore Institute of Directors (SID) and the relevant professional associations to facilitate the search of the candidates who can provide diverse experience and perspectives to the Board that are relevant to the current plans and future strategy of the Company.

Proportion of Non-Executive Independence of Directors

The Board comprises of eight Directors, three Executive Directors, one Alternate Director to the Managing Director, Ms Yap Mui Kee and four Non-Executive Independent Directors, which made up a strong independent element on the Board and capable of providing opportunities for open, constructive and robust debate on pertinent issues affecting the affairs and business of the Company and the Group.

The NC, in respect of the independence of a Director, takes into account, the criteria given in the Listing Manual and the Code, the existence of any relationships between such Director and the Group. For example, its related corporations, its substantial shareholders and officers, if applicable, and whether such relationships can interfere, or be reasonably perceived to interfere, with the exercise of such Director's independent judgment.

The NC, having considered the declarations made by the Independent Directors in respect of their independence, is of the view that the current Board has an appropriate level of independence to enable it to make decisions in the best interests of the Company.

The Board and its Board Committees comprise directors who can provide an appropriate balance and diversity of skills, experience, gender, and knowledge of the Company. The four Non-Executive Independent Directors have constructively challenged the Board, helped develop proposals on strategy and reviewed the management's performance in meeting their goals and objectives. To facilitate a more effective check on the management, the Non-Executive Independent Directors had met twice in FY2022.

The composition of the Board complies with the code. The Board has appointed Mr Tan Kok Hiang ("Mr Tan") as the Lead Independent Director of the Company. Mr Tan is accessible by the shareholders if they have concerns which the shareholders are unable or felt inappropriate to go through the normal channels to the Chairman, the Managing Director and the CEO.

The Board conducts scheduled meetings. Ad-hoc meetings are convened when circumstances require. To facilitate the attendance and participation of Directors at Board meetings, the Company's Constitution allows Board meetings to be conducted using telephone conferences or other methods of simultaneous communication by electronic or telegraphic means.

To assist the Board in discharging its responsibilities, the Board has established three Board Committees, namely, the Audit and Risk Committee (the "ARC"), the Nominating Committee (the "NC") and the Remuneration Committee (the "RC"). These committees function within clearly defined terms of reference and operating procedures, which are reviewed regularly.

Meetings of the Board

The dates of meetings of the Board and the Board Committees as well as the annual general meeting ("AGM") are scheduled half a year in advance. To ensure maximum participation, the Corporate Secretary will consult every director before fixing the dates of these meetings. The Board meets at least two times within each financial year and at other times as appropriate, to approve the release for the Group's financial results as well as to consider and resolve own financial and business matters of the Group. The Board and Board Committees may also make decisions by way of circular resolutions in writing. To facilitate effective management, the day-to-day management of the Group's businesses and affairs are entrusted to the executive directors and the key management staff.

The Non-Executive Independent Directors are required to make half-yearly independence declaration based on the criterion of independence provided under **Provision 2.1** of the Code. The NC has reviewed such disclosures and has ascertained and satisfied the independence status of all the four Non-Executive Independent Directors of the Company. To facilitate a more effective check on the management, the Non-Executive Independent Directors had met twice in FY2022.

Role of Non-Executive, Independent Directors

The non-executive, independent directors provide, amongst other things, strategic guidance to the Company based on their professional knowledge, in particular, to constructively challenge and develop proposals on the Group's business strategy. The independent directors also help to review the performance of the Company's management to make sure they are aligned with the agreed goals and monitor their reporting processes. To this end and where appropriate, they are encouraged to meet at least twice a year or any times deemed necessary, without the present of the Company's management staff.

Provision 2.4

The Board and board committees are of an appropriate size, and comprise directors who as a group provide the appropriate balance and mix of skills, knowledge, experience, and other aspects of diversity such as gender and age, so as to avoid groupthink and foster constructive debate. The board diversity policy and progress made towards implementing the board diversity policy, including objectives, are disclosed in the company's annual report.

Board Composition

The NC conducts an annual review on the composition of the Board which comprises of members from different backgrounds and whose core competencies, qualifications, skills, and experiences are extensive and other aspects such as gender and age. Having reviewed and considered the composition and diversity of the Board and its committees, the NC has determined that the current Board size and structure is adequate for the existing Company's business operations of the Company.

The Board is also well supported by accurate, complete and timely information, and has unrestricted access to the Management staff. A summary of the composition of the Board and its Committees are set out below:

Director	Board	ARC	NC	RC
Ms Yap Mui Kee	Chairman, Managing Director and CEO	_	_	-
Mr Tan Kim Sing	Executive Director	_	-	_
Mr Billy Neo Kian Wee	Executive Director	-	-	_
Mr Tan Kok Hiang	Non-Executive Lead Independent Director	Chairman	Member	Chairman
Dr Wu Chiaw Ching	Non-Executive Independent Director	Member	Member	Member
Mr Low Peng Kit	Non-Executive Independent Director	Member	Chairman	Member
Mr Li Suet Man	Non-Executive Independent Director	Member	Member	Member
Ms Sally Yap Mei Yen	Alternate Director to Ms Yap Mui Kee	_	_	_

Board Diversity

LHT's Board Diversity Policy sets out the policy and approach to achieve an appropriate balance and mix of diversity on the Board of Directors ("Board") of the Company and its subsidiaries. This included age, background, ethnicity, gender, experience, skills, knowledge, terms of service, independence and other factors, and perspective based on the applicable laws, rules and regulations applicable to the Company. These attributes will be considered during the re-composition of the Board in attaining an optimum balance.

All Board appointments are to determined based on merit, in terms of knowledge, skill, experience, diversity and independence as required for the Board to discharge its governance role and responsibilities effectively. An effective Board requires directors with integrity, expertise, skill, time, and commitment to carry out their duties effectively. A well-balanced Board with directors from the diverse background can provide fresh perspectives to solve business issues, foster growth and create value for the Company and enhance corporate governance

The NC, with the concurrence of the Board, is of the view that the current Board size of three Executive Directors, one Alternate Director and four Non-Executive Independent Directors is appropriate. The NC also considers its members' mix of skills and core competencies to ensure a good balance and diversity of skills and experience, independence, age, gender and knowledge. Amongst the directors are accounting, finance, legal and corporate governance professionals with relevant expertise and skillsets in their respective fields for effective decision-making. The NC report to the Board periodically on the progress in achieving the objectives for promoting diversity.

The Board has adopted a framework for promoting diversity, and the NC is responsible for ensuring that this framework is implemented effectively and practically. The diversity practice endorses the principle that its Board should have a balance of diversity of age, background, ethnicity, gender, experience, skills, knowledge, terms of service, independence and other factors, and a variety of perspectives appropriate to its business to mitigate against groupthink and to ensure that the Group could benefit from all available talents. In reviewing Board composition and succession planning, the NC will consider the benefits of all aspects of diversity, including diversity of background, experience, gender, age, and other relevant factors. These differences will be considered in determining the optimum composition of the Board and when possible, should be balanced appropriately.

Every year, the NC conducts its review of the composition of the Board, which comprises members of both genders and from different backgrounds whose core competencies, qualifications, skills, and experiences, met with the requirement of the Group.

To assist the NC in its annual review of the directors' mix of skills and experiences that the Board requires to function competently and efficiently. Each director has been appointed on the strength of his or her calibre, experience and stature and is expected to bring a valuable range of experience and expertise to contribute to the development of the Group strategy and the performance of its business. In recognition of the importance and value of gender diversity in the composition of the Board, the Board has six male and two female executives and alternate directors representing the Board membership. Ms Yap Mui Kee and Ms Sally Yap Mei Yen have been members of the Board since 2 January 1988 and 20 July 1998, respectively. Besides, it consists of directors with ages ranging from more than forty-six (49) to seventy-two (74) years old, who have served on the Board for different tenures. The members of the Board, with their combined business, management and professional experience, knowledge and expertise, provide the core competencies to allow for diverse and objective perspectives on the Group's business and direction.

The Board's combined core competencies and experience provide management with a diverse and objective perspective to enable balanced and well-considered decisions to be made. The Directors' profiles are set out on pages 06 to 09 of this Annual Report.

Provision 2.5

Non-executive directors and/or independent directors, led by the independent Chairman or other independent director as appropriate, meet regularly without the presence of Management. The chairman of such meetings provides feedback to the Board and/or Chairman as appropriate.

Meeting of Independent Directors without Management

During the year, the Independent Directors met up twice, without the management's presence, and also as and when the need arises. Feedback is provided to the Board and/or Management, as appropriate. The Company also benefits from Management's ready access to its Directors for guidance and exchange of views during or after the Board and Board committee meetings.

The Board is of the view that there is a team of strong Non-Executive Independent Directors on the Board to enable the exercise of unbiased and objective judgement on corporate affairs of the Group by considering the number of Non-Executive Independent Directors on the Board, the size, and scope of the affairs and operations of the Group. No one individual represents a considerable concentration of power.

The Chairperson and the Managing Director are responsible for, among others,

- Exercising control over quality, quantity, and timeliness of the flow of information between the management of (1) the Company (the "Management") and the Board.
- Scheduling meetings that enable the Board to perform its duties responsibly with no disruption to the operation (2)of the Company.
- Assisting in ensuring compliance with the Company's guideline on governance. (3)
- Setting the meeting agenda for Board Meetings with the assistance of the Corporate Secretary.

The Managing Director reviews the board papers before they are presented to the Board to ensure that board members are provided with relevant, adequate, and complete information. Board papers are sent to the Directors at least five days before the date of the meeting to enable them to prepare for the meeting.

The Independent Directors, led by the Lead Independent Director, meet amongst themselves on 25 February 2022 and 12 August 2022, which coincides with the half-yearly meeting, without the presence of other Directors. The Lead Independent Director will brief the Chairman and the Managing Director after such meetings.

CHAIRMAN AND CHIEF EXECUTIVE OFFICER

PRINCIPI F 3.

There is a clear division of responsibilities between the leadership of the Board and Management, and no one individual has unfettered powers of decision-making.

Provisions 3.1

The Chairman and the Chief Executive Officer ("CEO") are separate persons to ensure an appropriate balance of power, increased accountability, and greater capacity of the Board for independent decision making.

Provisions 3.2

The Board establishes and sets out in writing the division of responsibilities between the Chairman and the CEO.

Separation of the Role of Chairman and the Chief Executive Officer (CEO)

The Board is of the view that, now, it is in the best interests of the Group to adopt a single leadership structure, whereby the Chairperson of the Board and the CEO is the same person, so as to ensure that the decision-making process of the Group would be more efficient. Despite the above structure, all major proposals and decisions made by the Executive Chairperson and CEO are discussed and reviewed by the ARC. Her performance and appointment to the Board is reviewed periodically by the NC and her remuneration package and service agreement are also reviewed regularly by the RC. As the ARC, NC and RC comprise of all the non-executive and independent directors, the Board believes that there are adequate safeguards in place against an uneven concentration of power exercised by the single leadership structure. The Board will consider the separation of the role of the Chairperson and the CEO as stipulated as part of the on-going succession planning and Board renewal process.

Role of Executive Chairperson and CEO

Ms Yap Mui Kee is the Chairperson, Managing Director and CEO of the Company. She is responsible for the overall leadership of the Board and engages with the management staff regularly on pertinent issues. She approves the agendas for the Board Meetings and promotes a culture of open and free discussion amongst the Board. She also ensures that the Board receives timely and accurate information from the management staff, and provides valuable insight, guidance and advice on the Group's corporate governance systems and processes. She leads the Management team and has full executive responsibility for the overall management and performance of the Group's business. She is also responsible for translating the Board's decisions into executive action and is accountable to the Board on the outcomes.

The Board is of the view that it was in the best interests of the Group, now, to adopt this single leadership structure where the Chairperson of the Board and the CEO of the Company is the same person. This was in the context of the financial year ended 31 December 2022 where there was still much business uncertainty arising from the Covid-19 Pandemic. It should also be noted that, and as mentioned on page 06 of the Annual Report, Miss Yap Mui Kee has been an executive director of the Company for more than 30 years since 1988 and she was appointed acting Managing Director in February 2016 and became the Chairman cum Managing Director and CEO the following year in February

Principle 3 of the Code requires a clear division of responsibilities between the leadership of the Board and Management, and no one individual has unfettered powers of decision-making.

Notwithstanding the adoption of a single leadership structure as mentioned above, Miss Yap Mui Kee does not have unfettered powers of decision-making. This is because, and as stated on page 92 of the Annual Report in relation to Provision 1.3 of the Code, the Group has adopted a set of internal guidelines that set forth matters requiring the Board approval. There is therefore a clear division of matters that require the approval of the Board. In this regard, it should also be noted that the independent directors constitute a majority of the members of the Board. In addition to the above, all major proposals and decisions made by Miss Yap Mui Kee as CEO are also discussed and reviewed by the Audit and Risk Committee. Therefore, having regard to the measures described above, the single leadership structure adopted by the Company does not lead to the Miss Yap Mui Kee, as Executive Chairman and CEO, having unfettered powers of decision-making on behalf of the Company and therefore is consistent with the intent of *Principle 3* of the Code.

The Board will consider the separation of the roles of the Chairperson of Board and the CEO as part of its on-going succession planning and renewal process.

Provision 3.3

The Board has a lead independent director to provide leadership in situations where the Chairman is conflicted, and especially when the Chairman is not independent. The lead independent director is available to shareholders where they have concerns and for which contact through the normal channels of communication with the Chairman or Management are inappropriate or inadequate.

Appointment of Lead Independence Director

Mr Tan Kok Hiang is a Non-Executive Director and the Lead Independent Director of the Company. He is responsible for providing leadership in situations where the Chairperson is in conflict, especially when the Chairperson is not independent. The lead independent director is accessible to shareholders when they have any concerns, and for which contact through the normal channels of communication with the Chairperson or Management are inappropriate or inadequate.

BOARD MEMBERSHIP

PRINCIPLE 4:

The Board has a formal and transparent process for the appointment and reappointment of directors, taking into account the need for progressive renewal of the Board.

Provision 4.1 Board Renewal and Succession Planning

The Board establishes a Nominating Committee ("NC") to make recommendations to the Board on relevant matters relating to:

- the review of succession plans for directors, in particular the appointment and/or replacement of the (a) Chairman, the CEO and key management personnel;
- the process and criteria for evaluation of the performance of the Board, its board committees and (b) directors;
- the review of training and professional development programmes for the Board and its directors; and
- (d) the appointment and re-appointment of directors (including alternate directors, if any).

Provision 4.2

The NC comprises at least three directors, the majority of whom, including the NC Chairman, are independent. The lead independent director, if any, is a member of the NC.

The Board has a process for the appointment and re-appointment of directors, based on the need for progressive renewal of the Board.

NC Composition, Role and Terms of Reference

The NC comprises of the following four Non-Executive, Independent Directors. The Chairman of the NC is Mr Low Peng Kit. Mr Tan Kok Hiang, Dr Wu Chiaw Ching and Mr Li Suet Man are the members.

(Non-Executive Independent Director) Mr Low Peng Kit, Chairman Mr Tan Kok Hiang (Non-Executive Lead Independent Director) Dr Wu Chiaw Ching (Non-Executive Independent Director) Mr Li Suet Man (Non-Executive Independent Director)

The NC performs the roles of selection, appointment and re-appointment of directors to the Board. NC has adopted specific written terms of reference. Mr Tan Kok Hiang, the Lead Independent Director, is also a member of the NC. The key terms of reference of the NC include:

- (i) to make recommendations to the Board on the appointment of new executive and non-executive Directors, including making recommendations to the composition of the Board generally and the balance between executive and non-executive Directors appointed to the Board.
- (ii) to determine annually if a Director is independent and make recommendations to the Board on the composition of independence Directors on each Board Committee.
- (iii) to identify and nominate candidates for the approval of the Board, to fill Board vacancies as and when they arise as well as put in place plans for succession, in particular for the Chairperson and Chief Executive.
- (iv)to recommend Directors who are retiring by rotation to be put forward for re-election.
- to have due regard to the principles of governance and code of best practice. (v)
- to liaise with the Board in relation to the preparation of the Committee's report to shareholders as required. (vi)
- (vii) to decide whether a Director can and has been adequately carrying out his/her duties as a Director of the Company, particularly when he/she has multiple Board Representations. The NC has adopted internal guidelines that address the competing time commitments faced when Directors serve on multiple boards to ensure that Directors give sufficient time and attention to each Company's affairs.
- to assess the effectiveness of the Board as a whole and to assess the contribution of each Director to the effectiveness of the Board. This assessment process is performed and disclosed annually.

From time to time, the NC would make recommendations to the Board on matters relating to the training and professional development programs for the Board.

Provision 4.3

The company discloses the process for the selection, appointment and re-appointment of directors to the Board, including the criteria used to identify and evaluate potential new directors and channels used in searching for appropriate candidates in the company's annual report.

Process for Selection, Appointment and Re-appointment of New Directors

- The NC reviews the needs of the Board by taking into account the scope and need of the operations of the
- From the Board Performance Evaluation which is completed by the Board annually, the NC can evaluate whether the composition and size of the Board are adequate. It also assesses whether additional competencies are required in the area where the appointment of new directors is concerned.

- In selecting new directors, suggestions made by directors were considered.
- Where a vacancy arises under any circumstances, or where it is considered that the Board could benefit from the services of a new Director with particular skills, the NC, in consultation with the Board determines the selection criteria and selects candidates with the appropriate expertise and experience for the position.
- The NC will evaluate the capabilities of the candidates in areas of academic and professional qualifications, knowledge and experiences concerning the business of the Group.
- After assessing their suitability, potential candidates are then interviewed, further assessed and shortlisted by the NC and subsequently, appointed to the Board.

Provision 4.4

The NC determines annually, and as and when circumstances require, if a director is independent, having regard to the circumstances set forth in Provision 2.1. Directors disclose their relationships with the company, its related corporations, its substantial shareholders or its officers, if any, which may affect their independence, to the Board. If the Board, having taken into account the views of the NC, determines that such directors are independent notwithstanding the existence of such relationships, the company discloses the relationships and its reasons in its annual report.

Continuous Review of Directors' Independence

The NC is charged with determining the independence of the directors as set out under Provision 2.1 above. Each Independent Director has to make a yearly declaration to confirm his independence. The NC has reviewed the independence of the Directors, as mentioned on page 95 of this report. In the opinion of the NC, Mr Low Peng Kit, Mr Tan Kok Hiang, Dr Wu Chiaw Ching and Mr Li Suet Man are independent based, among other things, on the criteria given in the Listing Manual and the Code and their respective declarations.

None of the Directors is appointed for a fixed term. The following Regulations in the Company's Constitution, provide guidelines for retirement and rotation of Directors:-

Regulation 103 provides that one-third of the directors for the time being (or if their number is not a multiple of three, the number nearest to but not greater than one-third) shall retire from office by rotation, provided that every director (including those appointed for a specific term) shall be subject to retirement by rotation at least once every three years.

Regulation 107 provides that any director appointed during the financial year shall hold such office until the next annual general meeting of the Company and shall be eligible for re-election at such general meeting.

All directors, including Executive Directors, must submit themselves for re-nomination and re-appointment at least once every three years, in accordance with Rule 720 (5) of the SGX-ST Listing Manual ("Listing Rues").

Accordingly, the directors due for re-nomination and re-appointment at the forthcoming AGM under Regulation 103 of the Company's Constitutions are Mr Billy Neo Kian Wee, Mr Low Peng Kit and Mr Li Suet Man.

The NC has reviewed and recommended that Mr Billy Neo Kian Wee, Mr Low Peng Kit and Mr Li Suet Man who are retiring under Regulation 103 of the Company's Constitution at the forthcoming AGM and who have submitted themselves for re-election as directors. The Board has accepted the recommendations of the NC. Each member of the NC abstains from voting on any resolutions and making any recommendation and/or participating in respect of matters in which he is interested.

Key information about each director is set out on pages 105 to 108. Information relating to directors seeking re-election as set out in Appendix 7.4.1 of the Listing Rules is set out on pages 177 to 181.

The composition of the Board and the independence of each independent director are reviewed annually by the NC based on the provision relating to independence as set out in the 2018 code and Rule 210 (5) (d)(iii) of the SGX-ST. The NC requires each independent director to complete and execute a form declaring and affirming his independent and confirming that exist no condition that would impair his independence is then recommended by the NC to the Board.

Taking into account the views of the NC, the Board is satisfied that Mr Tan Kok Hiang, Mr Low Peng Kit, Dr Wu Chiaw Ching, and Li Suet Man are independent in the light of the provisions of the 2018 Code and Rule 210 (5)(d)(iii) of the Listing Rules.

As of 31 December 2022, three independent directors have served on the Board for more than nine years, They are Mr Tan Kok Hiang, Mr Low Peng Kit, and Dr Wu Chiaw Ching. The NC considers that a director's independent cannot be determined solely and arbitrarily on the based on the length of time. A director's contribution in terms of experience, expertise, professionalism, integrity, objectivity, and independent judgment in engaging and challenging Management in the best interest of the Group as he performs his duties in good faith, are more critical measures in ascertaining his independence than the number of years served on the Board. Hence the Board does not impose a limit on the length of service of the independent directors. However, the Board and NC will exercise due and careful review, taking into consideration other factors, in assessing the independence of a director. These factors include, inter alia, whether the directors have any interest, business, relationship and/or any other material contractual relationships with the Group which could reasonably be perceived to compromise their independence and interfere with the exercise of their independent business judgment with a view to the best interest of the Group.

Guideline 2.4 of the Code of Corporate Governance 2012 continues to apply prior to Rule 210(5)(d)(iii) of the Listing Manual of SGX-ST which comes into effect on January 1, 2022. After due and careful rigorous review, the Board is of the view that all the above-referred three independent directors continue to remain independent in their exercise of judgment and objectivity in Board matters.

The Board has determined that Mr Tan Kok Hiang, Mr Low Peng Kit, and Dr Wu Chiaw Ching continue to remain objective and independent-minded in Board deliberations. Their vast experience enables them to provide the Board and the various Board Committees on which they serve, with pertinent experience and competence to facilitate sound decision-making and that their length of service does not in any way interfere with their exercise of independent judgment nor hinder their ability to act in the best interest of the Company.

The NC ensures that new directors are aware of their duties and obligations. New directors are given a formal letter explaining his/her duties and obligations as a director.

It is also part of the NC's duties to review and ascertain whether a director can and has been adequately carrying out his or her duties as a director of the Company. All directors are required to declare their other board representations formally. The Board had resolved to limit each director to hold not more than 4 directorships in listed companies including the Company. As at the end of the financial year end, it was confirmed that this restriction had been complied with by all directors. The NC is also satisfied that all directors had discharged their duties adequately for FY2022.

The Board believes in carrying out succession planning on its Top Management team to ensure continuity of leadership. The Chairman, MD and CEO has initiated on-going informal succession programme to prepare a team of future leaders for the Group's long-term sustainability. The potential successors to key positions are identified and development plans are instituted for them. The Chairman, MD and CEO constantly updates the NC and RC and informs them that the succession plan is on track. All the members participated in the meeting and discussion.

Provision 4.5

The NC ensures that new directors are aware of their duties and obligations. The NC also decides if a director is able to and has been adequately carrying out his or her duties as a director of the company. The company discloses in its annual report the listed company directorships and principal commitments of each director, and where a director holds a significant number of such directorships and commitments, it provides the NC's and Board's reasoned assessment of the ability of the director to diligently discharge his or her duties.

Directors' Time Commitments

The key information regarding the Directors of the Company, including their present, the past three years directorship, other major appointments and principal and other commitments in other listed companies are as follows:

Name of Director	Yap Mui Kee (Managing Director)
Shareholding in the Company (as at 9 March 2023)	8,560,032 Shares (as set out on page 170 of this report)
Board Committees Served	None
Date of first appointment as Director	02 January 1988
Date of last re-election as Director	29 April 2021
Length of services as Director	35 years (as at 31 December 2022)
Present Directorships in other listed companies	None
Past Directorships in other listed companies (within the last 3 years)	None
Other Principal Commitment	None

Name of Director	Tan Kim Sing (Executive Director)
Shareholding in the Company (as at 9 March 2023)	9,671,205 Shares (as set out on page 170 of this report) Tan Kim Sing is deemed to be interested in the 16,250 shares held by his spouse, Mdm Ng Siew Yeng
Board Committees Served	None
Date of first appointment as Director	29 August 1980
Date of last re-election as Director	29 April 2023
Length of services as Director	42 years 4 months (as at 31 December 2022)
Present Directorships in other listed companies	None
Past Directorships in other listed companies (within the last 3 years)	None
Other Principal Commitment	None

Name of Director	Billy Neo Kian Wee (Executive Director)
Shareholding in the Company (as at 9 March 2023)	856,000 Shares Billy Neo Kian Wee, one of the beneficiaries to his deceased father's will, is deemed to be interested in 4,839,260 shares of the Estate of Neo Koon Boo.
Board Committees Served	None
Date of first appointment as Director	24 February 2017
Date of last re-election as Director	29 April 2020 (Recommended by Nominating Committee for re-election under Regulation 103 of the Company's Constitution at the forthcoming Annual General Meeting to be scheduled on 28 April 2023)
Length of services as Director	5 years 10 months (as at 31 December 2022)
Present Directorships in other listed companies	None
Past Directorships in other listed companies (within the last 3 years)	None
Other Principal Commitment	None

Name of Director	Tan Kok Hiang (Non-Executive, Lead Independent Director)
Shareholding in the Company (as at 9 March 2023)	10,000 Shares
Board Committees Served	Tan Kok Hiang is a Chairman of Audit and Risk Committee and Remuneration Committee and Member of Nominating Committee
Date of first appointment as Director	01 July 1999
Date of last re-election as Director	29 April 2021
Length of services as Director	23 years 6 months (as at 31 December 2022)
Present Directorships in other listed companies	Enviro-Hub Holdings Ltd (Non-Executive Independent Director) Transit-Mixed Concrete Ltd (Non-Executive Chairman Independent Director) ICP Limited (Formerly known as Goldtron Limited) (Non-Executive Chairman Independent Director)
Past Directorships in other listed companies (within the last 3 years)	None
Other Principal Commitment	None

Name of Director	Low Peng Kit (Non-Executive, Independent Director)
Shareholding in the Company (as at 9 March 2023)	3,750 Shares
Board Committees Served	Low Peng Kit is a Chairman of Nominating Committee, Member of Audit and Risk Committee and Remuneration Committee
Date of first appointment as Director	01 July 1999
Date of last re-election as Director	29 April 2021 (Recommended by Nominating Committee for re-election under Regulation 103 of the Company's Constitution at the forthcoming Annual General Meeting to be scheduled on 28 April 2023)
Present Directorships in other listed companies	None
Length of services as Director	23 years 6 month (as at 31 December 2022)
Past Directorships in other listed companies (within the last 3 years)	None
Other Principal Commitment	Treasurer for International Institute of Mediator Singapore Ltd (iiM)

Name of Director	Wu Chiaw Ching (Non-Executive, Independent Director)
Shareholding in the Company (as at 9 March 2023)	None
Board Committees Served	Wu Chiaw Ching is a Member of Audit Committee, Remuneration Committee, and Nominating Committee
Date of first appointment as Director	12 March 2007
Date of last re-election as Director	29 April 2022
Length of services as Director	15 years 10 months (as at 31 December 2022)
Present Directorships in other listed companies	Goodland Group Limited (Non-Executive Independent Director) GDS Global Limited (Non-Executive Lead Independent Director)
Past Directorships in other listed companies (within the last 3 years)	China Fashion Holdings Limited (Non-Executive Independent Director) Natural Cool Holdings Limited (Non-Executive Independent Director) Gaylin Holdings Limited (Non-Executive Independent Director)
Other Principal Commitment	Partner of Wu Chiaw Ching & Company

Name of Director	Li Suet Man (Non-Executive, Independent Director)	
Shareholding in the Company (as at 9 March 2023)	None	
Board Committees Served	Li Suet Man is a Member of Audit Committee, Remuneration Committee, and Nominating Committee	
Date of first appointment as Director	1 November 2019	
Date of last re-election as Director	Recommended by Nominating Committee for re-election under Regulation 103 of the Company's Constitution the forthcoming Annual General Meeting to be schedul on 28 April 2023	
Past Directorships in other listed companies (within the last 3 years)	None	
Length of services as Director	3 years 2 month (as at 31 December 2022)	
Other Principal Commitment	Alternate Director and CEO, Feoso Oil (Singapore) Pte Ltd	
	Alternate Director, Feoso (Singapore) Pte Ltd	
	Alternate Director, Feoso Investment (Singapore) Pte Ltd	
	Non-Executive Director, The Trading Room Enterprise Pte Ltd	
	Non-Executive Director, Club Chinois Pte Ltd	
	Non-Executive Director, Chinois Pte Ltd	
	Non-Executive Director, Fiyala Pte Ltd	
	Non-Executive Director, Synectix Pte Ltd	
	Non-Executive Director, Longrunn Pte Ltd	
	Non-Executive Director, Far East Oil Terminal One Sdn Bhd	

Name of Alternate Director	Sally Yap Mei Yen (Alternate Director to Yap Mui Kee and Corporate Secretary)
Shareholding in the Company (as at 9 March 2023)	88,800 Shares
Board Committees Served	Corporate Secretary to the Audit and Risk Committee, Nominating Committee, and Remuneration Committee
Date of first appointment as Director	20 July 1998
Date of last re-election as Director	29 April 2021 (same as the appointor above)
Present Directorships in other listed companies	None
Length of services as Director	24 years 5 months (as at 31 December 2022)
Past Directorships in other listed companies (within the last 3 years)	None
Other Principal Commitment	None

Presently, one of the Executive Directors and all Non-Executive Independent Directors of the Company hold other board representations in companies that are not within the Group. The NC has reviewed and is satisfied that such multiple board representations of the Directors would not hinder their abilities to carry out their duties as directors of the Company.

The NC has adopted internal guidelines that address the competing time commitments faced when Directors serve on multiple boards to ensure that Directors give sufficient time and attention to each company's affairs. Further, the NC and the Board are of the view that such multiple board representations of the Directors benefit the Group, as the Directors bring with them their experience and knowledge obtained from such board representations in other companies. The current policy of the Company provides that the maximum number of listed company board appointments for Executive Directors or key management personnel shall not be more than four (4) listed companies.

The NC also ensures that the Board possesses the core competencies required by the Code. The NC adopted the Code's definition of what constitutes an Independent Director.

The NC had met the above terms of reference and is of the view that:-

- all the Directors of the NC are Non-Executive and Independent Directors and can exercise objective judgement (a) on corporate affairs of the Group independently from Management;
- there is no individual or small group of individuals on the Board who dominate the Board's decision-making (b) process, and the Board is of the view that there is an adequate process for the appointment of new Directors.
- (C) the Board possesses core competencies required for the effective conduct of the affairs and operations of the Group; and
- the current size of the Board is adequate for the Group. (d)

Appointment of Alternate Directors

Ms Sally Yap is the Corporate Secretary of the Company and its local subsidiaries. She is also appointed by Ms Yap Mui Kee, the Managing Director of the Company, to act as the Alternate Director since 20 July 1998. Ms Sally Yap, being part of the management and professionally qualified as a Chartered Accountant, Chartered Secretary, Chartered Governance Professional, and Data Protection Officer, are familiar with the Company's affairs. She has contributed substantially in giving feedback to the Board and at the Company's Board meetings. The NC, considering the above, felt that Ms Sally Yap is appropriately qualified and capable of discharging the duties and responsibilities of a Director. As an Alternate Director, she also bears the same duties and responsibilities as a director.

BOARD PERFORMANCE

PRINCIPLE 5:

There should be a formal annual assessment of the effectiveness of the Board as a whole and its board committees and the contribution by each Director to the effectiveness of the Board.

Provision 5.1

The NC recommends for the Board's approval the objective performance criteria and process for the evaluation of the effectiveness of the Board as a whole, and of each board committee separately, as well as the contribution by the Chairman and each individual director to the Board.

Provision 5.2

The company discloses in its annual report how the assessments of the Board, its board committees and each director have been conducted, including the identity of any external facilitator and its connection, if any, with the company or any of its directors.

Board Performance

In assessing the effectiveness of the Board, the contribution of individual directors plays an important role. In reviewing the re-election and re-appointment of any director, a formal process is established to evaluate the directors' performance annually. Assessment of each director's contribution to the Board includes his or her attendance and participation, time and effort devoted to the Company's business and affairs. The NC has conducted a Board Performance Evaluation exercise to assess the effectiveness of the Board for FY2022 and the result shown the effectiveness of the Board as a whole and its Board Committees. The contribution of each director to the effectiveness of the Board is consistently good.

In addition, the NC and the Board also ensure that the appointed directors possess core competencies like business experience, accounting, audit, tax, finance, legal and knowledge of the industry.

New directors will be appointed by way of a board resolution or board meeting after the NC approves their appointment. Such new directors must submit themselves for re-election at the next AGM as provided under Regulation 107 of the Company's Constitution.

Performance Criteria for Board Evaluation

NC has established an appraisal process to assess the performance and effectiveness of the Board. The assessment process comprises three parts:

- Part 1: The Board Self-Assessment on the qualitative of the functioning of the board
- Part 2: Individual Directors Self-Assessment
- Part 3: Individual Directors will also do a Peer Assessment on Directors

The NC and the Board have endorsed the performance criteria of the three parts of the assessments. The completed qualitative assessment questionnaires are submitted to the NC for discussion. The results and conclusion are then presented to the Board by the NC together with the action plan are then drawn up to address any areas for improvement.

The review parameters for evaluating each Director include, among others, the following:-

- (a) Attendance at board/committee meetings and related activities
- Adequacy of preparation for the board meeting (b)
- Contribution to strategic business decision, finance and accounting, risk management, legal, regulatory and HR management
- (d) Contribution in own specialist relevant area
- (e) Generation of constructive debate
- Maintenance of independence (f)
- Disclosure of related party transactions (g)

No external facilitator has been engaged in the Board assessment process.

The NC is of the view that despite multiple board representations in certain instances, each Director is capable of carrying out his or her duties as a Director of the Company.

The Board is of the view that the performance of the Company's share price alone is not a good indication of the performance of the Company or the performance of the Board as a whole. Instead, the Board find the Group's revenue and profit before tax to be a better performance indicator to assess the performance of the Board.

Each member of the NC shall abstain from voting on any resolution and making any recommendation and/or participating in respect of matters in which he has an interest.

II. **REMUNERATION MATTERS**

PROCEDURES FOR DEVELOPING REMUNERATION POLICIES

PRINCIPLE 6:

The Board has a formal and transparent procedure for developing policies on director and executive remuneration, and for fixing the remuneration packages of individual directors and key management personnel. No director is involved in deciding his or her own remuneration.

Provisions 6.1

The Board establishes a Remuneration Committee ("RC") to review and make recommendations to the Board on:

- (a) a framework of remuneration for the Board and key management personnel; and
- (b) the specific remuneration packages for each director as well as for the key management personnel.

Provisions 6.2

The RC comprises at least three directors. All members of the RC are non-executive directors, the majority of whom, including the RC Chairman, are independent.

Provisions 6.3

The RC considers all aspects of remuneration, including termination terms, to ensure they are fair.

RC Composition and Role

Matters concerning the remuneration of the Board, key management personnel and employees related to the substantial shareholders, the CEO and/or Directors (if any) are handled by the RC whose primary functions include the development of formal and transparent policies on remuneration matters in the Company.

Remuneration Committee and Terms of Reference

The RC comprises the following four Directors, all of whom are non-executive and independent:

Mr Tan Kok Hiang, Chairman (Non-Executive Lead Independent Director) Mr Low Peng Kit (Non-Executive Independent Director) Dr Wu Chiaw Ching (Non-Executive Independent Director) Mr Li Suet Man (Non-Executive Independent Director)

The Chairman of the RC, Mr Tan Kok Hiang, is experienced in capital markets functions, corporate finance, asset management, financial investments, and accounting and is also knowledgeable in the field of executive compensation. During FY2022, the RC held two scheduled meetings, which Mr Tan Kok Hiang, Mr Low Peng Kit, Dr Wu Chiaw Ching and Mr Li Suet Man attended.

The RC has adopted specific written terms of reference. The key terms of reference of the RC include:-

- to review the remuneration packages and terms of employment of each Executive Director, divisional or subsidiary (1) companies' Directors and each employee who is related to the Executive Director and controlling shareholder of the Group.
- to review the total remuneration of the Executive Directors, divisional or subsidiary companies' Directors and (2)employees who are related to the Executive Directors and controlling shareholders of the Group.
- to ensure that the remuneration package of employees related to the Executive Directors and controlling (3)shareholders of the Group are in line with the Group's staff remuneration guidelines and commensurate with their respective job scopes and level of responsibilities.
- (4)to ensure the remuneration of at least the top five executives (in term of aggregate remuneration and not being Directors) are formulated.
- to ensure no Director or member of the RC shall be involved in deciding his own remuneration, except for (5)providing information and documents requested by the RC to assist it in its deliberations.
- (6)to recommend to the Board a framework of remuneration, and the specific remuneration packages for each Director and the CEO (or Executive of equivalent rank if the CEO is not a Director). The RC's recommendations should be submitted for endorsement by the entire Board. The RC should cover all aspects of remuneration, including but not limited to Director's fees, salaries, allowances, bonuses, options, and benefits in kind. RC will also review the remuneration of senior management.
- Making recommendations to the Board on the Group's framework of executive remuneration; (7)
- (8)Reviewing and providing a recommendation to the Board on the adequacy and form of compensation of the Directors and key executives of the Group to ensure that the compensation is realistically commensurate with the responsibilities and performance of the Director and/or key executive and the Group;
- Reviewing and recommending to the Board the terms of renewal for those Executive Directors whose current (9)employment contracts with the Group has or is due to expire;
- Reviewing the fees for Non-Executive Directors before proposing such fees to the Board for approval, taking into (10)account factors such as the effort and time spent by and the responsibilities of such Non-Executive Directors;
- Reviewing and recommending to the Board the talent management and remuneration framework for the Company, including staff development and succession planning; and
- (12)Reviewing and recommending to the Board the engagement of stakeholders with respect to remuneration matters.

As part of its review, the RC ensures that the Directors and key management personnel are adequately but not excessively remunerated. The RC also ensures that the Executive Directors' and key management personnel remuneration are structured to link remuneration to corporate and individual performance and align with the interest of shareholders to promote the long-term success of the Company, taking into account the risk policies of the Company, be symmetric with risk outcomes and be sensitive to the time horizon of risks.

Provision 6.4

The company discloses the engagement of any remuneration consultants and their independence in the company's annual report

The RC has access to the professional advice of external experts in the area of remuneration, where required. The Company engaged no remuneration consultants in FY2022.

LEVEL AND MIX OF REMUNERATION

PRINCIPLE 7:

The level and structure of remuneration of the Board and key management personnel are appropriate and proportionate to the sustained performance and value creation of the company, taking into account the strategic objectives of the company.

The Board has considered and approved the RC's proposal regarding the Non-Executive Directors' fees for FY2022. The RC and the Board are of the view that the remuneration of the Directors is appropriate and not excessive considering the effort and time spent and the responsibilities of the Directors.

Provision 7.1

A significant and appropriate proportion of executive directors' and key management personnel's remuneration is structured so as to link rewards to corporate and individual performance. Performancerelated remuneration is aligned with the interests of shareholders and other stakeholders and promotes the long-term success of the company.

Remuneration of Executive Directors and KMPs

The Company's Executive Director and key management personnel remuneration structure comprises both fixed and variable components. The variable component is linked to the Group/Company's performance and the individual personnel's performance. Such performance-related remuneration is designed to align with the interests of shareholders and other stakeholders and promote the Group's long-term success.

Provision 7.2

The remuneration of non-executive directors is appropriate to the level of contribution, taking into account factors such as effort, time spent, and responsibilities.

Remuneration of Non-Executive Directors

The Board recommended a fixed fee for each Independent Director's effort, time spent and responsibilities. The Chairman of the Board and the Lead Independent Director and the Chairman of the Audit and Risk Committee and Remuneration Committee are remunerated with a slightly higher director's fee as their level of responsibility is higher. The directors' fees are subject to shareholders' approval at the AGM on 28th April 2023. They do not have any service contracts with the Company.

Contractual Provisions Protecting the Company's Interests

The Company does not have any contractual provisions in the employment contracts with the Executive Director and key management personnel pursuant to which the Company may reclaim the variable components of remuneration from the Executive Director and key management personnel in exceptional circumstances, such as any misstatement of financial results, or misconduct resulting in a financial loss to the Company and the Group. Notwithstanding the preceding, the Executive Director owes a fiduciary duty to the Company. The Company should be able to avail itself of the relevant remedies at law against the Executive Director in the event of such breach of fiduciary duties.

Provision 7.3

Remuneration is appropriate to attract, retain and motivate the directors to provide good stewardship of the company and key management personnel to successfully manage the company for the long term.

To attract, retain and motivate Directors and employees to provide good stewardship of the Company, the RC establishes appropriate remuneration packages for the Company's directors and key management personnel. Such remuneration packages are based on an established framework and are reviewed periodically to ensure that they remain relevant.

During the year, the RC considered and approved the Executive Director's remuneration package, including salary, bonus and benefits-in-kind. The RC also reviewed the key management personnel's performance and considered the Executive Director's recommendation for bonuses and remuneration for the key management personnel.

DISCLOSURE ON REMUNERATION

PRINCIPLE 8:

The company is transparent on its remuneration policies, level and mix of remuneration, the procedure for setting remuneration, and the relationships between remuneration, performance and value creation.

Provisions 8.1

The company discloses in its annual report the policy and criteria for setting remuneration, as well as names, amounts and breakdown of remuneration of:

- (a) each individual director and the CEO; and
- (b) at least the top five key management personnel (who are not directors or the CEO) in bands no wider than \$\$250,000 and in aggregate the total remuneration paid to these key management personnel

Remuneration Report

Details on the remuneration of Directors and key management personnel for FY2022 are presented in the following table. The remuneration for the Executive Directors is based on his/her employment contract with the Company.

The RC comprises four Non-Executive Independent Directors, the Chairman of the RC is Mr Tan Kok Hiang, Mr Low Peng Kit, Dr Wu Chiaw Ching and Mr Li Suet Man are the members. The Chairman of the RC, Mr Tan Kok Hiang, is experienced in capital markets functions, corporate finance, asset management, financial investments, and accounting and is also knowledgeable in executive compensation.

The RC has adopted specific written terms of reference. The key terms of reference of the RC include:-

- (1) to review the remuneration packages and terms of employment of each Executive Director, divisional or subsidiary companies' Directors and each employee related to the Executive Director and controlling shareholder of the Group.
- (2) to review the total remuneration of the Executive Directors, divisional or subsidiary companies' Directors and employees who are related to the Executive Directors and controlling shareholders of the Group.
- (3) to ensure that the remuneration package of employees related to the Executive Directors and controlling shareholders of the Group are in line with the Group's staff remuneration guidelines and commensurate with their respective job scopes and level of responsibilities.
- (4) to ensure the remuneration of at least the top five executives (in term of aggregate remuneration and not being Directors) are formulated.

- to ensure no Director or member of the RC shall be involved in deciding his own remuneration, except for (5)providing information and documents requested by the RC to assist it in its deliberations.
- to recommend to the Board a framework of remuneration, and the specific remuneration packages for each (6)Director and the CEO (or Executive of equivalent rank if the CEO is not a Director). The RC's recommendations should be submitted for endorsement by the entire Board. The RC should cover all aspects of remuneration, including but not limited to Director's fees, salaries, allowances, bonuses, options, and benefits in kind. RC will also review the remuneration of senior management.

As part of its review, the RC ensures that the Directors and key management personnel are adequately but not excessively remunerated. As far as possible, the RC ensures that the Executive Directors' and key management personnel remuneration are structured to link remuneration to corporate and individual performance and align with the interest of shareholders to promote the long-term success of the Company, taking into account the risk policies of the Company, be symmetric with risk outcomes and be sensitive to the time horizon of risks.

The Managing Director has a three-year renewable service agreement with removal clauses or early termination clauses. The RC would review the Company's obligations arising in the event of termination of the executive directors' service agreements, to ensure that such service agreements contain fair and reasonable termination clauses that are not overly generous.

The Company's Constitution governs the terms of the directors' appointment. There are safeguards in place to ensure that no one individual director represents a considerable concentration of power. The RC has full authority to engage any external professional adviser on remuneration matters if the need arises. No director is involved in the determination of his own remuneration.

Each of the remunerations of the Executive Directors is governed by the separate service agreement entered into with the Company, which took effect on 20th May 2022 for the Managing Director, Ms Yap Mui Kee and the Executive Director, Mr Tan Kim Sing and on 24th February 2023 for the Executive Director, Mr Billy Neo Kian Wee. These will continue for three (3) years unless otherwise terminated by either party giving not less than six (6) months notice or an amount equal to six (6) months' salary in lieu of notice. Each of the Service Agreements may be terminated by the Company by summary notice upon the occurrence of certain events, such as misconduct or a breach of the Executive Directors' obligations. According to the respective service agreements, the Executive Directors are paid the remuneration include, a fixed salary and a variable performance bonus.

The terms in determining their remuneration are set out in their respective service agreements with the Company, subject to the approval of the Remuneration Committee ("RC") and the Board. None of the Executive Director voted in the approval of his or her service agreement, approved by the RC and the Board.

As set out in the table next page, Provision 8.1(a), the performance-related elements of remuneration formed a small proportion of the Managing Director and the two other Executive Directors total remuneration package. Variable bonuses made up 15% each of the total remuneration of the Executive Directors, Ms Yap Mui Kee, Mr Tan Kim Sing, and Billy Neo Kian Wee in FY2022. The performance-based component was align with the Executive Directors' interests with that of the Shareholders, to bring a direct relationship between their remuneration and their performance in creating value for the Company.

Other than fixed salary and bonus payment, the three Executive Directors were also paid directors' fees, which made up between 11% to 15% of their total remuneration package. The total amount of fees payable to the directors was disclosed in Note 24 in the notes to the Financial Statements of AR 2022 on page 71 of AR 2022. The amount of fees paid to each director was determined by their contribution and other factors such as frequency of meetings held, and duties or responsibilities assumed, such as lead independent directors or chairpersons of various Board committees. Other than directors' fees, the Non-Executive Independent Directors of the Company do not receive salary, bonus and other benefits.

The RC will consider using the contractual provision to allow the Company to reclaim incentive components of remuneration from Executive Directors and key management personnel in exceptional circumstances of misstatement of financial results or misconduct resulting in a financial loss to the Company.

Report to Shareholders on Remuneration and Disclosure of Directors' Remuneration

Due to the sensitive and confidential nature of the remuneration packages of the Executive Directors, which are critical to the businesses of the Group, the Company did not provide the exact remuneration received by each of the Executive Director, to protect the Group's interest and ensure the Company's competitive advantage in retaining them. However, the three Executive Directors' total remuneration was disclosed in Note 24 in the notes to the Financial Statements of AR 2022 on page 72 of AR 2022. Therefore, the aggregate remuneration of the three Executive Directors on page 72 of AR 2022 and the disclosure in the table below and next page of this report provided sufficient transparency on their remuneration packages, notwithstanding the deviation on disclosure of the exact amount of the remuneration of the Director required under Provision 8.1(a).

The Company believes the disclosures adopted by the Company in AR 2022 are consistent with Principle 8 of the Code of Corporate Governance, which requires transparency on the company's remuneration policies, level and mix of remuneration, the procedure for setting remuneration, and the relationships between remuneration, performance and value creation.

Due to the confidentiality reason and to protect the Group's interest, Provision 8.1(a) is partially complied with. Appended herein below are a breakdown showing the level and mix of each Director's remuneration and the Managing Director in bands of S\$250,000 for FY 2022:-

	FY2022		FY2021		
Name & Designation	Above S\$250,000 and below \$500,000	%	Above S\$250,000 and below S\$500,000	%	
	Salary	67	Salary	62	
Yap Mui Kee	Fee*	14	Fee	13	
(Managing Director)	Bonus	15	Bonus	20	
	Other Benefits	4	Other Benefits	5	
	Salary	65	Salary	60	
Tan Kim Sing	Fee*	15	Fee	15	
(Executive Director)	Bonus	15	Bonus	20	
	Other Benefits	5	Other Benefits	5	
	Salary	69	Salary	68	
Billy Neo Kian Wee	Fee*	11	Fee	11	
(Executive Director)	Bonus	15	Bonus	16	
	Other Benefits	5	Other Benefits	5	

	FY2022		FY2021	
Name & Designation	Below S\$250,000	%	Below S\$250,000	%
	Salary	-	Salary	-
Tan Kok Hiang	Fee*	100	Fee	100
(Non-Executive Lead Independent Director)	Bonus	-	Bonus	-
	Other Benefits	_	Other Benefits	_
	Salary	-	Salary	_
Low Peng Kit	Fee*	100	Fee	100
(Non-Executive Independent Director)	Bonus	-	Bonus	_
	Other Benefits	-	Other Benefits	_
	Salary	-	Salary	_
Wu Chiaw Ching	Fee*	100	Fee	100
(Non-Executive Independent Director)	Bonus	_	Bonus	_
	Other Benefits	_	Other Benefits	_
	Salary	-	Salary	_
Li Suet Man	Fee*	100	Fee	100
(Non-Executive Independent Director)	Bonus	_	Bonus	_
	Other Benefits	_	Other Benefits	_
	Salary	83	Salary	83
Sally Yap Mei Yen	Fee*	-	Fee	_
(Alternate Director## to Yap Mui Kee and Corporate Secretary@@)	Bonus	17	Bonus	17
	Other Benefits	_	Other Benefits	_

- Fees are subject to the approval of the Shareholders at the AGM for FY2022
- According to Regulation 108 of the Company's Constitution states that an Alternate Director so appointed shall be entitled to receive from the Company such proportion (if any) of the remuneration otherwise payable to her appointor as such appointor may by writing to the Company from time to time direct, but save as aforesaid, the Alternate Director shall not in respect of such appointment be entitled to receive any remuneration from the Company. Any fee paid to an Alternate Director shall be deducted from the remuneration otherwise payable by her appointor.
- Remunerated under the capacity of a Corporate Secretary and belonged to the level and mix of remuneration of the top key executives as shown on page 118.

Remuneration of Key Management Personnel

Due to confidentiality reasons and to protect the Group's interest, Provision 8.1(b) of the Code partially complied with. As for the Key Management Personnel (who are not Directors or the CEO) their total remuneration for FY2022 was set out on page 72 of this Annual Report. As disclosed, their remuneration was determined by the RC, having regard to their performance and market trends. Appended below is a breakdown showing the level and mix of each key management personnel (who are not Director or the CEO) in bands of \$\$250,000 for FY2022:-

Name 9 Basingstian	FY2022		FY2021	
Name & Designation	Below	%	Below S\$250,000	%
Vincent Tan Khar Kheng	Salary	83	Salary	77
(Administration and Financial	Bonus	17	Bonus	23
Controller)	Other Benefits	_	Other Benefits	_
	Salary	95	Salary	94
William Yap Yew Weng (Senior Sales Manager)	Bonus	5	Bonus	6
(come: caree manager)	Other Benefits	_	Other Benefits	_
	Salary	86	Salary	85
Derek Neo Kah Seng^^^ (Recycling Plant Manager)	Bonus	14	Bonus	15
(i.e., e.m.g : i.e., e.m.a.iager)	Other Benefits	-	Other Benefits	_

Uncle of Billy Neo Kian Wee (Executive Director, Substantial Shareholder)

As for the Key Management Personnel (who are not directors or the Managing Director), their total remuneration for FY2022 was set out on page 72 of AR2022. As disclosed, their remuneration was determined by the RC, having regard to their performance and market trends.

Remuneration of immediate family members and Executive Directors, the CEO, or Substantial Shareholders

Due to confidentiality reasons and to protect the Group's interest, **Provision 8.2** of the Code is partially complied with. As for the remuneration of immediate family members of a Director, the CEO, or the substantial shareholders, their total remuneration for FY2022 was set out on page 72 of this Annual Report. The remuneration paid to employees who are immediate family members of a Director, the CEO, or the substantial shareholders whose remuneration exceeds S\$100,000 in FY2022 is as follows:-

Nama 9 Dasimatian	FY2022		FY2021		
Name & Designation	Relationship	Below S\$250,000	%	Below S\$250,000	%
	Sister of Yap Mui	Salary	81	Salary	78
Yap Mei Lan (Senior Sales Manager)	Kee, (Managing Director, Substantial	Bonus	19	Bonus	22
(Soliior Salos Mariagor)	Shareholder)	Other Benefits	_	Other Benefits	-
Yeo Wen Torng	Spouse of Yap Mui	Salary	84	Salary	84
(ECR-RFID Project	Kee, (Managing Director, Substantial	Bonus	16	Bonus	16
Manager)	Shareholder)	Other Benefits	_	Other Benefits	-
Tay Kee Soon	Cousin of Billy Neo	Salary	83	Salary	85
(Assistant Factory Manager of Siri Belukar	Kian Wee (Executive Director, Substantial	Bonus	17	Bonus	15
Packaging Sdn Bhd) Shareholder)	1	Other Benefits	_	Other Benefits	-
	Daughter of Tan	Salary	88	Salary	84
Tan Hwei Hsia (Accounts Manager)	Kim Sing (Executive Director, Substantial	Bonus	12	Bonus	16
(toocarto mariagor)	Shareholder)	Other Benefits	_	Other Benefits	_
	Cousin of Yap Mui	Salary	88	Salary	85
Yap Chun Chun (Assistant Sales Manager)	Kee (Managing Director, Substantial	Bonus	12	Bonus	15
(toolotant Galoo Managor)	Shareholder)	Other Benefits	_	Other Benefits	_
	Cousin of Yap Mui	Salary	85	Salary	83
Yap Lai Eng (Assistant Sales Manager)	Kee (Managing Director, Substantial Shareholder)	Bonus	15	Bonus	17
(included in a lagor)		Other Benefits	_	Other Benefits	_

Provision 8.3

The company discloses in its annual report all forms of remuneration and other payments and benefits, paid by the company and its subsidiaries to directors and key management personnel of the company. It also discloses details of employee share schemes.

Remuneration of Directors

The table on pages 116 to 117 shows the breakdown of the remuneration and fees of the Directors for FY2022. Shareholders' approval will be sought at the Annual General Meeting for payment of such fees.

The Company had not disclosed the exact remuneration paid to each Director including the Executive Director due to the sensitive and confidential nature of such remuneration matters and to ensure the Company's competitive advantage in the retaining such personnel.

The Company does not have an employee share scheme.

ACCOUNTABILITY AND AUDIT III.

RISK MANAGEMENT AND INTERNAL CONTROLS

PRINCIPLE 9:

The Board is responsible for the governance of risk and ensures that Management maintains a sound system of risk management and internal controls, to safeguard the interests of the company and its shareholders.

Provision 9.1

The Board determines the nature and extent of the significant risks which the company is willing to take in achieving its strategic objectives and value creation. The Board sets up a Board Risk Committee to specifically address this, if appropriate.

Nature and Extent of Risk

The Board recognises the importance of maintaining sound systems of risk management and internal controls to safeguard shareholders' interests and the Group's assets. The ARC oversees and ensures that such systems have been appropriately implemented and are monitored.

A summary of the Group's risk management and internal controls system is appended below.

Risk Management

The Group adopts a comprehensive and systematic approach towards Risk Management to help identify, measure, prioritise and respond to the risks challenging its objectives, initiatives, and day-to-day operating activities.

As part of the Group's approach towards risk management, the Group has conducted on an annual basis a Risk Assessment exercise where the key risks of the Group have been identified and evaluated. Also, the Group evaluates its risk exposure based on the likelihood and impact of each risk identified.

The Group recognises risk management as a collective effort beginning with the individual subsidiaries and business units, followed by the operating segments and ultimately Management and the Board, working as a team.

Internal Controls

A system of internal controls has been implemented to enhance the Group's internal control function in finance, operations, compliance, and information technology. The internal control measures aim to ensure that the Group's assets are safeguarded, proper accounting records are maintained, and that financial information used within the business and reporting is reliable.

Audit and Risk Committee

The Board, Audit and Risk Committee, and the management assume the responsibility of the risk management function. Management regularly reviews the Group's business and operational activities to identify areas of significant risks and appropriate measures to control and mitigate these risks. Management reviews all significant policies and procedures and highlights all significant matters to the Board and the ARC.

Provision 9.2

The Board requires and discloses in the company's annual report that it has received assurance from:

- the CEO and the Chief Financial Officer ("CFO") that the financial records have been properly maintained and the financial statements give a true and fair view of the company's operations and finances; and
- the CEO and other key management personnel who are responsible, regarding the adequacy and effectiveness of the company's risk management and internal control systems.

Board's Comment on Adequacy and Effectiveness of Risk Management and Internal Controls

Risk Management is an essential part of the Group's business planning and monitoring process, and incorporated into its business cycle. The Group engages a professional audit firm, D'Ark Services Pte Ltd to conduct internal audit ("IA") reviews based on the ARC's approved plan. The Company has established an effective IA function that is adequately resourced and independent of the activities it audits. The IA team reviews the effectiveness of the Group's financial, operational, compliance and information technology controls.

The Audit and Risk Committee ("ARC") approves the hiring, removal, evaluation and compensation of the internal auditors. For FY2022 the internal audit function of the Company was outsourced to D'Ark Services Pte Ltd. The internal auditors report directly to the Chairman of the ARC and have full access to the documents, records, properties, and personnel of the Company and the Group.

The ARC is satisfied with the internal audit services provided by Ms Helen Sim, Engagement Director and her engagement team of D'Ark Services Pte Ltd ("D'Ark"). The internal auditors have adequate resources to perform its function effectively and is staffed by suitably qualified and experienced professionals with the relevant experience.

Ms Helen Sim, the Engagement Director is a fellow Singapore Chartered Accountant (practising); and is also a member of the Institute of the Internal Auditors of Singapore. She was a former member of the Local Executive Committee of the Singapore ACCA Branch from FY2007 to FY2010 (as honorary secretary in FY2010 and honorary treasurer in FY2009) and a former committee member of the Public Accounting Practice Committee of the then ICPAS.

She is currently a member of the ACRA Complaints and Disciplinary Committee and a member of the Compliant panel to the Singapore Medical Council.

Ms Sim has worked in both local and international accounting firms and was a Practice Review Manager with the local regulatory authority prior to starting her practice, D'Ark Associates in May 2007. Helen was previously involved as a seminar trainer for the Continuing Professional Education seminars organised by the ICPAS and ACCA, AcClarity International Pte Ltd and Wolters Kluwer in auditing and EP200 related topics.

She has the experience to manage and took charge of a portfolio of clients comprising listed companies multinationals and local enterprises. Helen diversified portfolio ranging from internal audit assignments, and fraud related investigative work, reviewing clients' business risk management processes, internal control structure, identifying business and related risks.

In addition to managing a portfolio of clients, she had been involved in the Technical Department of one of the international accounting firm, supported the Technical help desk and also in the setting up of the Intranet of that Firm. She was also involved in pioneering the implementation of the business process audit methodology and the development of the case studies for training and the drafting of the audit programme templates for the firm.

She is supported by an assistant manager who is university graduate and with 9 years audit experience and a senior manager with more than 20 years of audit experience.

The ARC is satisfied that the Engagement Director and the engagement team of D'Ark have the relevant experience and are well qualified to undertake the internal audit function of the Company.

The Board is satisfied that the Company has worked closely with the internal and external auditors of the Group to implement the recommended measures and procedures and has strived to achieve high standards in risk management and internal controls.

Based on the framework of risk management and internal controls established and maintained by the Group, the work performed by the internal auditors, as well as the statutory audit review undertaken by the external auditors, the Board with the concurrence of the ARC, is of the opinion that the internal controls, including financial, operational, compliance and information technology controls and risk management systems that the Group has put in place are adequate and effective as at 31 December 2022 to address the risks that the Group considers relevant and material to its operations.

However, to meet the Group's business environment's changing needs, continuous improvements will be required as the Group grows its business. The Board, has received assurance from the Managing Director, the Financial Controller and KMPs that:

- the financial records of the Group have been adequately maintained, and the financial statements for FY2022 give a true and fair view of the Group's operations and finances; and
- the Group's risk management and internal control systems are adequate and effective.

Assurance from the CEO, CFO and KMPs

For the financial year under review:-

- Written assurance was received from the Managing Director, CEO and the Financial Controller ("FC") have (i) assured the Board on the integrity of the Group's financial statements on 24 February 2023 that the financial records have been properly maintained and financial statements give a true and fair view of the Company's operations and finances; and
- Written assurance was received from the CEO and the KMPs that the Group's risk management and internal controls systems were adequate and effective in addressing the financial, operational, compliance and information technology risks in the context of the current scope of the Group's business operations. Based on the Group's framework of management controls in place, the internal control policies and procedures established and maintained by the Group, as well as the reviews performed by the external and internal auditors, the Board, with the concurrence of the ARC, is of the opinion that the risk management and internal control systems of the Group, addressing the financial, operational, compliance and information technology risks are adequate and effective as at 31 December 2022 to address the risks that the Group considers relevant and material to its operations. Management will continue to review and strengthen the Group's control environment and devote resources and expertise towards improving its internal policies and procedures to maintain a high level of governance and internal controls.

The Board notes that the system of internal controls provides reasonable but not absolute assurance that the Group will not be affected by any event that could be reasonably foreseen as it strives to achieve its business objectives. In this regard, the Board also notes that no system can provide absolute assurance against the occurrence of material errors, poor judgment in decision-making, human error, fraud or other irregularities.

The Board believes that, in the absence of any evidence to the contrary, the system of internal controls maintained by the management throughout the financial year under review up to the date of this report, provides reasonable, but not absolute, assurance against material financial misstatements or losses, and include the safeguarding of assets, the maintenance of proper accounting records, the reliability of financial information, compliance with appropriate legislation, and the identification and containment of business risks. With the concurrence of the ARC, the Board is satisfied that the internal audit is adequately resourced and has the appropriate standing within the Group. The internal controls are adequate in addressing financial, operational, compliance and information technology risks in the Company.

Given the latest guidance from the Exchange regarding Rule 720(1) of the SGX-ST Listing Manual, the Company has procured a signed undertaking from all its directors and executive officers based on the latest revised form of Appendix 7.7 of the SGX ST Listing Manual.

AUDIT AND RISK COMMITTEE

PRINCIPI F 10.

The Board has an Audit and Risk Committee ("ARC") which discharges its duties objectively.

Provision 10.1

The duties of the ARC include:

- (a) reviewing the significant financial reporting issues and judgements so as to ensure the integrity of the financial statements of the company and any announcements relating to the company's financial performance;
- (b) reviewing at least annually the adequacy and effectiveness of the company's internal controls and risk management systems;
- reviewing the assurance from the CEO and the CFO on the financial records and financial statements; (c)
- (d) making recommendations to the Board on: (i) the proposals to the shareholders on the appointment and removal of external auditors; and (ii) the remuneration and terms of engagement of the external auditors:
- reviewing the adequacy, effectiveness, independence, scope and results of the external audit and the company's internal audit function; and
- (f) reviewing the policy and arrangements for concerns about possible improprieties in financial reporting or other matters to be safely raised, independently investigated and appropriately followed up on. The company publicly discloses, and clearly communicates to employees, the existence of a whistle-blowing policy and procedures for raising such concerns.

Roles, Responsibilities and Authorities of the Audit and Risk Committee ("ARC")

The Board established the Audit Committee on 3 August 1999. On 27 February 2023, it consolidated the Audit Committee and the risk management of the Group and renamed it the Audit and Risk Committee ("ARC")

The ARC comprises four members, including the Chairman of the ARC, who are independent and Non-Executive Directors. The Chairman of the ARC is Mr Tan Kok Hiang. Dr Wu Chiaw Ching, Mr Low Peng Kit and Mr Li Suet Man are members. The ARC has adopted written terms of reference. The members of the ARC have many years of experience, including direct and relevant experience in the areas of accounting and finance. The Board considers the current members of the ARC appropriately qualified to discharge their responsibilities. In FY2022, the ARC met twice. Details of the members' attendance at ARC meetings in FY2022 are provided on page 94 of this Report.

The ARC has adopted specific written terms of reference. The key terms of reference of the ARC include:-

- to review with the external auditors:
 - the audit plan, including the nature and scope of the audit before the audit commences
 - their evaluation of the system of internal accounting controls
 - their audit report
 - their management letter and Management's response
- to ensure co-ordination where more than one audit firm is involved

- c) to review the half-year and annual financial statements before submission to the Board for approval, focusing in particular, on:
 - i) changes in accounting policies and practices
 - ii) major risk areas
 - iii) significant adjustments resulting from the audit
 - iv) the going concern statement
 - v) compliance with accounting standards
 - vi) compliance with the stock exchange and statutory/regulatory requirements.
- d) to discuss problems and concerns, if any, arising from the interim and final audits, and any matters that the internal and external auditors may wish to discuss (in the absence of Management where necessary).
- e) to review the assistance given by Management to the auditors.
- f) to review the internal audit programme and ensure co-ordination between the internal and external auditors and Management and ensure the integrity of the financial statements and any formal announcements relating to the Company's financial performance.
- g) to review the scope and results of the internal audit procedures.
- h) to review the significant financial reporting issues, judgements to ensure the integrity of the financial statements and any formal announcements relating to the Company's financial performance.
- i) to review and discuss with the external auditors, any suspected fraud or irregularity, or suspected infringement of any Singapore law, rules or regulations, which has or is likely to have a material impact on the Company's operating results or financial position, and Management's response.
- j) to report to the Board its findings from time to time on matters arising and requiring Committee's attention.
- k) to review the Interested Person Transactions.
- I) to undertake such other reviews and projects as may be requested by the Board.
- m) to undertake such other functions and duties as required by statute or the Listing Manual, and by such amendments made thereto from time to time.
- n) to make recommendations to the Board on the appointment, re-appointment, and removal of the external auditor, and approving the remuneration and terms of engagement of the external auditor.
- o) to ensure arrangements are in place for staff to raise concerns in confidence, and an independent investigation of such matters and appropriate follow-up action.

The ARC has explicit authority to investigate any matters within its terms of reference, full access to and co-operation by the management and full discretion to invite any Director or executive officers to attend its meetings.

The internal audit function for the Group for the FY 2022 was outsourced to D'Ark Services Pte Ltd. The internal auditors report directly to the ARC and assist the ARC in monitoring and assessing the effectiveness of the Group's material internal controls, operational and compliance controls and risk management. The internal auditor also assists the Group's management in identifying operational and business risks and provides recommendations to address these risks. The ARC approves the internal audit plan and the results of the audit findings are submitted to the ARC for its review and deliberation in its meeting. The internal and external auditors conducted an annual review in accordance with their audit plans, on the effectiveness of the Company's material internal controls. Any material non-compliance or failures in internal controls and recommendations for improvements were reported to the ARC. The ARC, together with the Board has also reviewed the effectiveness of management's actions on the recommendations made by the internal and external auditors in this respect. The Board and the ARC are of the view that the internal audit is adequately resourced and has the appropriate standing within the Group.

The ARC meets with the external auditors and internal auditors, in each case without the presence of the management, at least twice to review the overall scope and results of external and internal audits. The ARC met with the auditors without the presence of management on 25 February 2022 and 12 August 2022. The ARC has reasonable resources to enable it to discharge its function properly.

Audit and Risk Committee Confirmation

Independence of External Auditors and the Listing Rule 1207(6) (a) and (b)

The Audit and Risk Committee has reviewed the aggregate amount of fees paid to the external auditors. All audit and non-audit services provided by the auditors are shown in Notes to the Financial Statements - 31 December 2022, Note 18, page 67 of the Annual Report. For non-audit fees paid to the external auditors of the Company, based on the annual review conducted by the ARC on the volume of non-audit services provided by the external auditors to satisfy the ARC that the nature and extent of such services will not prejudice the independence of the external auditors, the ARC is satisfied with the external auditors' confirmation of their independence.

The ARC has recommended to the Board that BDO LLP be nominated for re-appointment as external auditors at the forthcoming AGM of the Company.

The Company is in compliance with Rule 712 and Rule 715 (1) of the SGX-ST Listing Manual on the appointment of the same auditing firm in Singapore to audit its account and its Singapore-incorporated subsidiaries and Rule 716(1) on the appointment of different auditing firms for its foreign-incorporated subsidiaries.

Whistleblowing Policy and Procedure

To encourage proper work ethic and facilitate radicating of any internal improprieties, unethical acts, malpractices, fraudulent acts, corruption and/or criminal activities in the Group, the ARC has implemented a Whistleblowing Policy. The policy provides a mechanism by which concerns about plausible improprieties in, including but not limited to, matters of financial reporting, dishonest practice, suspected fraud, bribery, and corruption, may be raised.

The Whistleblowing procedures for all employees to raise concerns in confidence about possible serious corporate improprieties in matters of financial reporting or other matters. The procedures contain submission, assessment, and investigation of incidents, retention of records and protection of whistleblowers. To ensure independent investigation of such matters and for appropriate follow-up action, all reports are to be sent to Mr Tan Kok Hiang, Non-Executive and Lead Independent Director and Chairman of the ARC and RC. Details of the whistleblowing procedures and arrangements have been 'm made available to all employees. The copy of the mentioned procedures is also available on the Company's intranet. There were no reported incidents pertaining to whistleblowing for FY2022.

The Company's whistleblowing policy allows employees to raise concerns and also offers reassurance that as far as is reasonably practicable, employees will be protected from intimidation, retaliation, or adverse employment consequences for whistleblowing reports made in good faith.

The ARC addresses issues and/or concerns raised and arranges for investigation and/or follow-up of appropriate action. The ARC reports to the Board any issues and/or concerns received, at the ensuing Board meeting. Should the ARC receive reports relating to serious offences, and/or criminal activities in the Group, they and the Board have access to the appropriate external advice where necessary. Where appropriate or required, a report shall be made to the relevant governmental authorities for further investigation/action.

The Group takes concerns raised in respect of the integrity and honesty of its employees very seriously. The whistleblowing policy and whistleblowing communication channel have been disseminated to all staff via email and is also posted on the Company's intranet for staff reference. Staff is encouraged to report any behaviour or action that is reasonably suspicious or against any rules/regulations/accounting standards applicable to the Group (including the Group's internal policies). The whistleblowers may also approach the Corporate Secretary directly in confidence, and his/her identity will be protected from intimidation, retaliation, or adverse employment consequences as far as reasonably practicable.

The Company treats all information received confidentially and where requested, as far as reasonably practicable, protects all whistleblowers' identity and the interests. The Group views concerns expressed anonymously as potentially less credible, but the ARC and/or the Board (where appropriate) nonetheless reserves the right to consider such concerns at their discretion.

All newly recruited employees are briefed on the existence of the Whistleblowing Policy during the Group's induction programme.

The whistleblowing policy is reviewed by the ARC from time to time to assess the effectiveness of the processes in place and to ensure that the said policy is updated to take into account any related changes in legal and regulatory requirements. The last review was on 12 August 2022.

Provision 10.2

The ARC comprises at least three directors, all of whom are non-executive and the majority of whom, including the ARC Chairman, are independent. At least two members, including the ARC Chairman, have recent and relevant accounting or related financial management expertise or experience.

ARC Composition and Role

The ARC comprises the following four Directors, all of whom are non-executive and independent:

Mr Tan Kok Hiang, Chairman (Non-Executive Lead Independent Director) Dr Wu Chiaw Ching (Non-Executive Independent Director) Mr Low Peng Kit (Non-Executive Independent Director) Mr Li Suet Man (Non-Executive Independent Director)

During FY2022 the ARC held two scheduled meetings, which all members attended.

The expertise of ARC Members

The ARC members bring with them invaluable professional expertise in the accounting and financial management domains.

The Chairman of the ARC, Mr Tan Kok Hiang, is experienced in capital markets functions, corporate finance, assets management, financial investment, accounting and is knowledgeable in executive compensation. The other members of the ARC have many years of experience in business management, education, healthcare, and financial services. The Board is satisfied that the members of the ARC have recent and relevant accounting or related financial management expertise and experience to discharge the functions of the ARC.

Provision 10.3

The ARC does not comprise former partners or directors of the company's existing auditing firm or auditing corporation: (a) within a period of two years commencing on the date of their ceasing to be a partner of the auditing firm or director of the auditing corporation; and in any case, (b) for as long as they have any financial interest in the auditing firm or auditing corporation.

Cooling off Period for Partner or Directors of the Company's Auditing Firm

No former partner or director of the Company's existing auditing firm or auditing corporation is a member of the ARC.

Each member of the ARC abstained from voting on any transactions and make any recommendation and/or participate in discussing matters in which he is interested

Review of interested person transactions

The ARC has reviewed interested person transactions of the Group for FY2022 and reported its findings to the Board. Please refer to page 87 of the annual report for further details on the interested person transactions of the Group for FY2022.

The ARC reviews all interested person transactions entered into by the Group. Directors who are interested in the Group's transactions recuse themselves from the deliberation and approval process in both the ARC and Board unless the Board is of the opinion that his or her presence and participation is necessary to enhance the efficacy of such discussion. On a biannually basis, the ARC also reviewed the Company's financial results announcements before their submission to the Board for approval.

The ARC has explicit authority to investigate whistleblowing complaints. All whistleblower complaints are reviewed by the ARC and/or the Board pursuant to the Company's Whistleblowing Policy to ensure an independent and thorough investigation and adequate follow-up.

The ARC had reviewed the external auditors' audit plan for FY2022 and agreed with the auditors' proposed significant areas of focus and assumptions that impact the financial statements. In its review of the financial statements of the Group for FY2022, the external auditors had discussed with Management the accounting principles that were applied and their judgment of items that could affect the integrity of the financial statements and also considered the clarity of key disclosures in the financial statements. The ARC also reviewed and addressed, amongst other matters, the key audit matters as reported by the external auditors for FY2022. The key audit matters can be found on pages 19 to 21 of this Annual Report.

Management reported to and discussed with the ARC the changes to the accounting standards and accounting issues which directly impact the financial statements. Directors had also been invited to attend relevant seminars on changes to accounting standards and issues by leading accounting firms.

ARC to Keep Abreast of Changes to Accounting Standards

In addition to the activities undertaken to fulfil its responsibilities, the ARC is kept up to date by Management, external and internal auditors on changes to accounting standards, SGX-ST rules and other codes and regulations which can impact on the Group's business and financial statements.

The ARC oversees the Group's relationship with its external auditors. It reviews the selection of the external auditors and recommends to the Board the appointment, re-appointment and removal of the external auditors, the remuneration and terms of engagement of the external auditors. The annual re-appointment of the external auditors are subject to shareholders' approval at each AGM.

The ARC has reviewed the independence and objectivity of the external auditors through discussions with the external auditors and an annual review of the nature, extent and charges of non-audit services provided by the external auditors.

Provision 10.4

The primary reporting line of the internal audit function is to the ARC, which also decides on the appointment, termination and remuneration of the head of the internal audit function. The internal audit function has unfettered access to all the company's documents, records, properties and personnel, including the ARC, and has appropriate standing within the company.

Internal Auditors

The company has established an effective internal audit function that is adequately resourced and independent of the activities it audits.

The ARC approves the hiring, removal, evaluation, and compensation of the internal auditors. For FY2022 the Company's internal audit function was outsourced to D'Ark Services Pte Ltd. The internal auditor reports primarily to the Chairman of the ARC and has full access to the documents, records, properties, and personnel of the Company and the Group.

The Board recognises the importance of maintaining a system of internal control processes to safeguard Shareholders' investments and the Group's business and assets. The Board notes that no system of internal control system could provide absolute assurance against the occurrence of material errors, poor judgment in decision- making, human error, losses, fraud, or other irregularities. The annual conduct of audits by the internal auditors assesses the effectiveness of the Group's internal control procedures. It provides reasonable assurance to the ARC and the management that the Group's risk management, controls, and governance processes are adequate and effective.

The ARC is satisfied that the internal audit function has adequate resources to perform its function effectively and is staffed by suitably qualified and experienced professionals with the relevant experience.

The internal audit work carried out in FY2022 was guided by the International Standards for the Professional Practice of Internal Auditing (IIA Standards) laid down by the International Professional Practices Framework issued by the Institute of Internal Auditors.

On an annual basis, the ARC reviews the internal audit program of the Group to align it to the changing needs and risk profile of the Group's activities.

During the year, the Board of Directors and the Audit and Risk Committee have reviewed the Group's internal controls adequacy, including financial, operational, compliance, management information system controls, and risk management

The ARC reviews the Group's internal audit function's adequacy to ensure that internal audits are conducted effectively and that Management provides the necessary co-operation to enable the IA to perform its function. The ARC also reviews the IA's reports and remedial actions implemented by Management. Based on the reviews conducted, the Board of Directors, with the concurrence of Audit and Risk Committee, is of the opinion that the system of internal controls in place is adequate in meeting the current scope of the Group's business operations.

Provision 10.5

The ARC meets with the external auditors, and with the internal auditors, in each case without the presence of Management, at least annually

Meeting with External and Internal Auditors

During FY2022, the Group's internal and external auditors were invited to attend the ARC meetings and make presentations as appropriate. The ARC meets with the Group's internal and external auditors without the presence of Management twice on 25 February 2022 and 12 August 2022

SHAREHOLDER RIGHTS AND ENGAGEMENT

SHAREHOLDER RIGHTS AND CONDUCT OF GENERAL MEETING

PRINCIPLE 11:

The company treats all shareholders fairly and equitably in order to enable them to exercise shareholders' rights and have the opportunity to communicate their views on matters affecting the company. The company gives shareholders a balanced and understandable assessment of its performance, position and prospects.

All Shareholders receive the annual report and the notice of AGM (the "Notice of AGM"). The Notice of AGM is also published in the newspapers and posted via SGXNET.

All registered shareholders are invited to participate in the AGM and are given the right to vote on resolutions at general meetings. Every matter requiring shareholders' approval is proposed as a separate resolution. Each item of special business included in the notice of the meeting is accompanied, where appropriate, by an explaining the proposed resolution. The proxy form is sent with the notice of AGM to all shareholders.

Provision 11.1

The company provides shareholders with the opportunity to participate effectively in and vote at general meetings of shareholders and informs them of the rules governing general meetings of shareholders.

Sufficient Information to Shareholders

The Company has provided sufficient and regular information to its shareholders. In this respect, the Board adopts a comprehensive policy to provide clear, timely and fair disclosure of information about the Company's business developments and financial performance that may have a material financial impact on the price or value of its shares.

The Constitution of the Company allows members of the Company to appoint not more than two proxies to attend and vote on their behalf. As the authentication of shareholder's identity information and other related security issue remain a concern, the Company has decided, for the time being, not to implement voting in absentia by mail, email or fax.

All Directors, in particular, the Chairperson of the Audit, Remuneration, Nominating Committees are in attendance at the Company's AGM to address shareholders' questions relating to the work of these Committees.

The management, Corporate Secretary, the external auditors, BDO LLP and legal advisors (if necessary) are also invited to attend the general meeting. The procedures of general meetings provide shareholders with the opportunity to ask questions relating to each resolution tabled for approval and open communication are encouraged by the shareholders with the Director on their views on matters relating to the Company and its operations

Shareholders are informed of general meetings through notices sent to them and published in the newspaper, and he Company's announcements via SGXNet. All resolutions tabled at general meetings are put to the vote by poll voting.

Shareholders are also informed of the rules and voting procedures governing such meetings.

To facilitate shareholders' effective participation at general meetings, the Company holds its general meetings at a location that is accessible to shareholders. Shareholders of the Company receive the notices of all shareholders' meetings. The annual report and relevant circulars are made available to shareholders on the Company's website at http://www.lht.com.sg.

The Company fully supports the Code's principle to encourage shareholders to participate in the guestion-and-answer session during the general meetings. The Company's Constitution allows the appointment of not more than two proxies by shareholders to attend the AGM and vote on his/her behalf. Shareholders who hold shares through nominees are allowed to attend the general meetings as proxies without being constrained by the two-proxy requirement.

Provision 11.2

The company tables separate resolutions at general meetings of shareholders on each substantially separate issue unless the issues are interdependent and linked so as to form one significant proposal. Where the resolutions are "bundled", the company explains the reasons and material implications in the notice of meeting

Conduct of General Meeting

At the general meeting, the Board ensures that separate resolutions are proposed for approval on each distinct agenda item at General Meetings to the extent possible, or if not, the appropriate reasons there for. Shareholders can vote either in person or through proxies.

The Company's Constitution allows all shareholders (who are not relevant intermediaries as set out in the Companies Act) to appoint up to two proxies to attend general meetings and vote on their behalf. The Companies Act allows relevant intermediaries such as the Central Provident Fund (CPF) agent bank nominees to appoint multiple proxies, and empower CPF and SRS investors to attend and vote at the Company's general meetings as their CPF and SRS agent banks' proxies.

Provision 11.3

All directors attend general meetings of shareholders, and the external auditors are also present to address shareholders' queries about the conduct of audit and the preparation and content of the auditors' report. Directors' attendance at such meetings held during the financial year is disclosed in the company's annual report

Interaction with shareholders

The Directors attend all General Meetings of the Company to address issues raised by shareholders. The Company's external auditors are also present to address any relevant queries from shareholders on the conduct of the audit and the preparation and contents of the auditors' report. Appropriate key management, the Corporate Secretary and the Financial Controller are also present at the general meetings to respond, if necessary, to operational questions from shareholders.

Directors' attendance at the General Meeting can be found on page 94 of this report.

Provision 11.4

The company's Constitution (or other constitutive documents) allow for absentia voting at general meetings of shareholders.

Shareholders' Participation

The Constitution of the Company allows members of the Company to appoint not more than two proxies to attend and vote on their behalf. As the authentication of shareholder's identity information and other related security issue remain a concern, the Company has decided, for the time being, not to implement voting in absentia by mail, email, or fax.

Provision 11.5

The company publishes minutes of general meetings of shareholders on its corporate website as soon as practicable. The minutes record substantial and relevant comments or queries from shareholders relating to the agenda of the general meeting, and responses from the Board and Management.

Minutes of General Meeting

The minutes of the general meetings are prepared by the Corporate Secretary, which include mainly comments or queries from shareholders and responses from the Board members and the Company's management. These minutes are available to shareholders upon their written request. The minutes of general meetings, are also available to shareholders at the Company's registered office of the Company at 27 Sungei Kadut Street 1, Singapore 729335 during normal business hours upon written request and are published on the Company's website www.lht.com.sg.

Provision 11.6 Dividend Policy

The company has a dividend policy and communicates it to shareholders.

Dividend Policy

The Group has a dividend policy in place that guide the form, frequency, and amount of dividends to be declared each year. The policy required the Board to take into consideration the Group's profit growth, cash position, positive cash flow generated from operations, projected capital requirements for business growth and other factors as the Board may deem appropriate when submitting their dividend proposal.

The declarations and/or payment of future dividends are subject to the Board's continuing determination that such declaration and/or payment would be in the best interests of the Group and shareholders, and comply with all applicable laws and regulations.

The Company has proposed a final dividend (tax-exempt one-tier) of S\$0.05 Singapore cents per ordinary share for the financial year ended 31 December 2022, payment of which is subject to shareholders' approval at the forthcoming AGM on 28th April 2023.

ENGAGEMENT WITH SHAREHOLDERS

PRINCIPLE 12:

The company communicates regularly with its shareholders and facilitates the participation of shareholders during general meetings and other dialogues to allow shareholders to communicate their views on various matters affecting the company.

Provisions 12.1

The company provides avenues for communication between the Board and all shareholders, and discloses in its annual report the steps taken to solicit and understand the views of shareholders.

Provisions 12.2

The company has in place an investor relations policy which allows for an ongoing exchange of views so as to actively engage and promote regular, effective and fair communication with shareholders.

Provisions 12.3

The company's investor relations policy sets out the mechanism through which shareholders may contact the company with questions and through which the company may respond to such questions.

Timely Information to Shareholders

The Company updates its shareholders and the investor community through the timely release of announcements to the SGX-ST via SGXNET. The Group's financial results are released within 45 days from the end of each half-year and within 60 days from the financial year-end. Annual Report is available to the shareholders at least 14 days before each AGM by normal post and on the Company's website.

Soliciting and Understanding Views of Shareholders

To promote a better understanding of shareholders' views, the Board actively encourages shareholders to participate in the question-and-answer session during the Company's general meetings. These meetings provide excellent opportunities for the Company to obtain shareholders' views and understand the shareholders concerns.

All resolutions at AGMs are put to the vote by poll to allow greater transparency and equitable participation by shareholders. An independent scrutineer will also be appointed by the Company to ensure the procedures of the polling process are adhered to and to supervise the counting of votes during the Company's general meetings.

Investor Relations Policy

The Company has adopted an investor relations policy to formalise the principles and practices that the Company applies to provide current and prospective investors with the information necessary to make well-informed investment decisions.

The Company has a team of investor relations officers consists of the Managing Director, Financial Controller and Corporate Secretary who focus on facilitating the communications with all stakeholders, shareholders, regulators, analyst and press, etc to keep them informed of the corporate activities, including changes in the Company or its business which would be likely to affect the price or value of its shares materially.

The Company's Investor Relations Policy is published on the Company's website under the investor relations module. It sets out the mechanism through which shareholders may contact the Company when they have any queries. The Group's corporate governance culture and awareness promote fair and equitable treatment to all shareholders. All shareholders enjoy specific rights under the Companies Act and the Constitution of the Company and are required to be treated fairly and equitably.

The Group respects the equal information rights of all shareholders and is committed to the practice of fair, transparent, and timely disclosure.

Shareholders can participate effectively and vote at Company's general meetings of the Company and will be informed of the rules, and voting procedures at the general meetings.

The Board is mindful of the obligation to provide timely and fair disclosure of material information following the Corporate Disclosure Policy of the SGX-ST.

The Board welcomes the Shareholders' views on matters affecting the Company, whether at Shareholders' meetings or on an ad hoc basis. At AGMs, shareholders are allowed to air their views and to ask the Directors and Management questions regarding the Group's operations.

Besides telephone calls from the shareholders, they can also send e-mail to the Company's Investor Relations at ir@lht.com.sg for any investor relations' issues. The Board and the Audit and Risk Committee are of the view that there are adequate communication channels for the Shareholders to contact the Company for queries or to contribute their views.

Regular Dialogue with Shareholders

General meetings have been and are still the principal forum for dialogue with shareholders. The Company also communicates with its shareholders regularly. All Shareholders receive the annual report and the notice of AGM/EGM (the "Notice of AGM/EGM"). The Notice of AGM/EGM is advertised in the newspapers and published via SGXNET.

All registered shareholders are invited to participate and given the right to vote on resolutions at general meetings. Every matter requiring shareholders' approval is proposed as a separate resolution. Each item of special business included in the notice of the meeting is accompanied, where appropriate, by explaining the proposed resolution. The proxy form is sent with the notice of AGM/EGM to all shareholders.

All Directors, particularly, the Chairperson of the Audit, Remuneration, Nominating Committees are in attendance at the Company's AGM/EGM to address shareholders' questions relating to the work of these Committees.

The management, Corporate Secretary, external auditors, BDO LLP and legal advisors (if necessary) are also invited to attend the general meeting. The procedures of general meetings provide shareholders with the opportunity to ask questions relating to each resolution tabled for approval and open communication are encouraged by the shareholders with the Director on their views on matters relating to the Company and its operations.

Under the Company's Constitution, a poll may be demanded by the Chairman of the general meeting or by at least two (2) members or any member present in person or by proxy representing not less than one-tenth of the total voting rights of all members having the rights to vote at the meeting. For greater transparency, the Company has conducted poll voting for all the resolutions passed at the last AGM and EGM. The Company will continue to put all resolutions to vote by way of the poll for any forthcoming general meetings. The detailed voting results, including the total number of votes cast for or against each resolution tabled and the respective percentages, will be announced to SGX-ST via SGXNet on the same day after the conclusion of the meetings.

As the authentication of shareholder identity information and other related security issues remain a concern, the Group has decided, for the time being, not to implement voting in absentia by mail, email, or fax.

Shareholder Right and Engagement

The Company's corporate website also contains the latest and past annual reports, half-year and full-year results and announcements.

Shareholders may send their queries and concerns regarding the Company to the Company's investor relations email

MANAGING STAKEHOLDERS RELATIONSHIP

ENGAGEMENT WITH STAKEHOLDERS

PRINCIPLE 13:

The Board adopts an inclusive approach by considering and balancing the needs and interests of material stakeholders, as part of its overall responsibility to ensure that the best interests of the company are served.

Provisions 13.1

The company has arrangements in place to identify and engage with its material stakeholder groups and to manage its relationships with such groups.

The company discloses its strategy and key areas of focus in its Annual Report concerning the management of stakeholder relationships during the reporting period in FY2022 according to the sustainability framework, which outlines its sustainability efforts. The Group reported its sustainability performance with the guideline of SGX Sustainability Report regarding the Global Reporting Initiative (GRI) reporting framework and has aligned its climate-related disclosures with the Task Force on Climated-related Financial Disclosure (TCFD) in the four areas of governance, strategy, risk management, and matrix and targets. LHT's sustainability report on pages 137 to 169 has undertaken a process to determine the environmental, social and governance (ESG) issues which are essential to these stakeholders. These issues form the materiality matrix upon which targets, performance and progress are reviewed and endorsed by the board annually.

Provisions 13.2

The company discloses in its annual report its strategy and key areas of focus in relation to the management of stakeholder relationships during the reporting period.

Relationship with Stakeholders

The Board adopts an inclusive approach by considering and balancing the needs and interests of material stakeholders, as part of its overall responsibility to secure the Company's long-term future. The Company's efforts on sustainability are focused on creating sustainable value for our key stakeholders, including staffs, shareholders customers, vendors, regulators and communities. The Company has mapped out the key management of the respective stakeholder relationships. Please refer to the Sustainability Report on page 143 of this Annual Report for further details.

Provision 13.3

The company maintains a current corporate website to communicate and engage with stakeholders.

Communications with stakeholders

The Company's contact information is reflected on the website, www.lht.com.sg, to enable stakeholders to contact the Company if required.

OTHER CORPORATE GOVERNANCE MATTERS

Dealings in Securities

Listing Manual Rule 1207 (19)

In compliance with Rule 1207(19) of the Listing Manual of the SGX-ST on the best practices in respect of dealing in securities, the Company has in place an internal policy in relation to dealings in the Company's securities by its officers. The Company has informed its Directors and Officers of the Group not to deal in the Company's shares when they are in possession of any unpublished material or price-sensitive information and during the period commencing at least one month before the announcement of the Company's financial results until after the announcement of such financial results. The Directors and Officers of the Group are expected to observe the insider trading laws at all times when dealing in securities, even when dealing in securities within the permitted trading period, and are strongly discouraged to deal in the Company's securities on short-term consideration.





Being part of the Sustainable Effort



Contents

138	About This Report
139	Board Statement
140	2022 Key Sustainability Highlights
141	Awards & Memberships
142	Approach to Sustainability
142	Sustainability Committee
142	Sustainability Commitment
143	Stakeholder Engagement
144	Materiality Assessment
145	Economic Performance
146	Procurement Practices
146	Anti-Corruption
147	Operating Business with Integrity
147	Operating Business Ethically
148	Whistleblowing
149	Environmental Performance
150	Material
152	Waste Management
153	Energy
154	Carbon Emission
155	Impact of Climate Change in Singapore
156	Protecting the Environment through Strict Compliance
158	Social Performance
159	Occupational Health & Safety
159	People & Employment
160	Training And Education
161	Diversity & Equal Opportunity in the Workforce
162	Employee Wellness & Benefits
162	Local Communities
163	Product Quality and Safety
165	Customer Privacy
167	GPI Content Index

ABOUT THIS REPORT

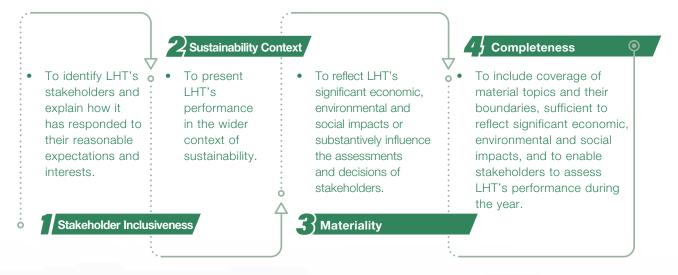
LHT Holdings Limited ("LHT" or the "Group" or the "Company") is pleased to present its sixth annual sustainability report. With this report, LHT aims to disclose its sustainability performance for the financial year ended on 31 December 2022.

We report in line with the internationally recognized standard for sustainability reporting - Global Reporting Initiative ("GRI") Standards. This report is also set out on a "comply and explain" basis following Rule 711B and Practice Note 7.6 of the Singapore Exchange Securities Trading Limited (SGX-ST) Listing Manual on Continuing Listing Obligations.

This report aims to provide LHT's stakeholders with an overview of its key Environmental, Social, and Governance ("ESG") related initiatives. The scope of this report covers LHT's operations from 1 January 2022 to 31 December 2022 in Singapore, unless otherwise stated. This report has not been externally assured.

Starting next year, this report will undergo internal audit review to assess the adequacy and effectiveness of the governance structure, internal controls and risk management systems relating to sustainability management. The internal audit review shall be conducted following risk-based internal audit plan as approved by the Audit and Risk Committee and in accordance with the International Standards for the Professional Practice of Internal Auditing issued by The Institute of Internal Auditors. The addition of this internal audit review is a reflection of our commitment to transparency and accountability, and we believe it will enhance the credibility of the information presented in this report.

This report's quality of the content was defined by the principles of accuracy, balance, clarity, comparability, reliability, and timeliness. Furthermore, the content was established by the following four GRI Standard reporting principles:



GRI Reporting Principles

CONTACT US

For questions or to deliver feedback about this report, please contact:

LHT Holdings Limited 27 Sungei Kadut Street 1 Singapore 729335

Tel.: (65) 6269 7890

Fax: (65) 6367 4907 or (65) 6269 1706

E-mail: sr@lht.com.sg

BOARD STATEMENT

Dear Stakeholders,

We are pleased to be approaching the publication of our sixth annual sustainability report. As the Board of Directors (the "Board") of LHT, we believe that building a successful and sustainable business goes beyond the financials, and it involves managing the ESG factors across all of our business operations.

We understand how vital it is to instill a sustainability-focused culture throughout all of our various business functions. We will continue to embed essence of sustainability in charting our Group's sustainability strategies.

Globally, numerous businesses continue to be impacted by the Covid-19 pandemic. In response to changes in business operations due to the Covid-19 pandemic, we have adjusted the relevant business targets in the coming year to continue to ensure our employees and business partners' safety. With committed leadership, we seek to establish a safe workplace to adapt to these uncertain times.

Sustainability is constantly evolving. We are looking forward to inculcating good reporting habits to enhance our sustainability reporting and generate positive economic, environmental, and social returns for our stakeholders. We will continue to frequently engage our key stakeholders to understand their key concerns in advancing sustainability agendas for better economic, environmental, and social impact. We will continue to collaborate closely with our business partners and stakeholders to ensure that the material ESG topics are monitored and managed appropriately.

"LHT believes that a strong commitment by our leadership is key to growing a sustainable business"

-Our commitment-



2022 KEY SUSTAINABILITY HIGHLIGHTS



4,568

total laminated veneer lumber purchased as a sustainable alternative to using traditional wood sources

total collected horticulture and industrial wood waste for recycling 13,166





12,020

total woodchips produced from horticulture and industrial wood waste for Technical Wood and as well as biomass fuel

total training manhours on fire safety, workplace health and safety topics 554.4





1.16

rate of serious injury cases for every 100,000 manhours worked

rate of fatality cases for every 100,000 manhours worked

0



2022 Key Sustainability Highlights

AWARDS & MEMBERSHIPS

Memberships

- Singapore Green Building Council ("SGBC")
- Waste Management & Recycling Association of Singapore ("WMRAS")
- Singapore Timber Association
- Singapore Manufacturing Federation ("SMF")
- Singapore Business Federation ("SBF")

Association	Awards
	2020
Dun & Bradstreet	Business Eminence Awards 2020
Al Acquisition International	Business Excellence Awards 2020 – Leader in Multi- Purpose Pallet Packaging Manufacturer 2020 – Asia
The Leaders Globe	The 10 Most Renowned Brands to watch in 2020
World Packaging Organisation	WordStar 2020 Award for Packing Excellence – RFID Green Pallet for Green Packaging
	2021
Brands for Good	2021-2022 Honouree Award Winner In recognition of businesses for doing good and embodying social responsibility in business and operations
Malaysia International	Materials Award - LHT Gpac
Business Awards 2021	Technology (M) Sdn Bhd In recognition of outstanding

initiatives of international

firms in Malaysia

Association	Awards
	2022
CSR Works	Asia's Best Sustainability Awards – SME Category (Bronze)
Singapore Business Review	SBR National Business Awards 2022 – Manufacturing – Efficient Consumer Response (ECR) RFID Pallets Management System
D&B (Dun & Bradstreet)	D&B Business Eminence Awards 2022
Singapore Business Review	SBR Made In Singapore Awards 2022 - Packaging Category

APPROACH TO SUSTAINABILITY



LHT's Sustainability Committee

Sustainability Commitment

LHT is determined to create a more sustainable workplace. Strong governance is key in running the business ethically and sustainably. Thus, LHT's Board oversees significant ESG factors into LHT's firm-wide strategic goals and policies. The Board also places a high value on the management and monitoring of ESG factors to ensure successful integration.

The Monetary Authority of Singapore issued the Code of Corporate Governance 2018 (the "Code") on 6th August 2018. The Company has complied with the code except where otherwise explained. LHT's business operations run in full compliance with local, international law, and regulations. LHT upholds the highest integrity in being transparent and ensures fair grievance procedures. The Code of Conduct outlines all employees' and supply chain's responsibility in practicing ethical business conduct. Whistleblowing policies are in place to support employees by providing a proper platform to express his or her concerns fearlessly about any potential malpractice within the organisation, in a responsible and effective manner.

A whistleblowing policy was implemented to encourage employees to report suspected or actual occurrence(s) of illegal, unethical, or inappropriate events (behaviors or practices) without retribution. These guidelines and policies are reviewed regularly to support LHT's ability to conduct its business responsibly.

LHT has implemented sustainable and responsible practices throughout its business model to enhance the ESG factors incorporated into its sustainable strategy. LHT's products and services comply with current environmental and safety standards, as well as customers' expectations. Throughout its operations, LHT aims to maintain fair labour standards. The success of this initiative contributed to ensuring LHT continues to uphold the highest standards by providing high-quality products and reliable delivery services to satisfied customers.

Sustainability and responsible practices	 Implemented in business models to enhance ESG factors incorporated into sustainable strategies
Products and services	Meet current environmental and safety standardsMeet demands of customers
Labour practices	Good labour practices throughout operations

LHT's Sustainability Practices

STAKEHOLDER ENGAGEMENT

Stakeholders are the key group on which LHT business has a substantial influence over, interest in, and impact on the interest of the Group. LHT's key stakeholders include employees, customers, suppliers and service providers, investors and shareholders, the government, and regulators.

LHT actively engages its stakeholders in ensuring the development and success of its sustainability journey. The Group has recognised its suppliers, investors, clients, etc., as its primary stakeholders.

LHT engages its stakeholders through range communication channels - formal and informal, throughout the year. The aim is to simultaneously inform LHT's stakeholders of the Company's sustainability initiatives, accurately measure their expectations or note and build rapport as LHT formulates a corporate sustainability strategy.

These communications provide a better understanding of LHT's key stakeholders' sustainability concerns. This initiative has led to the development of mutually beneficial relationships and improved positions, allowing LHT to better anticipate and respond to economic and environmental concerns, reinforcing its sustainability efforts.

LHT values its relationships with clients and the wider community where it operates as these relationships have seen the Group through challenging times. LHT is certain that its stakeholder engagement efforts will have a long-term positive influence on its economic success. Key stakeholders are carefully selected based on their ability to influence LHT's performance and provide practical solutions for integrating sustainability into its operations. The table below shows how LHT engages with its stakeholders to develop shared values.

Stakeholder Group	Modes of Engagement	Value Creation
Employees	 Employee appraisals Informal one-to-one sessions Managers' and seniors' open-door policy 	LHT aims to engage its employees consistently through formal and informal channels to genuinely understand their thoughts and concerns. As employees are the force driving LHT's operations, engagement will support operational efficiency and overall business excellence.
Customers	 Hotline Email queries Customer visits Face-to-face meetings Telephone follow-ups Annual review and feedback sessions 	LHT aims to establish long-lasting relationships with its customers and are invested in ensuring they are provided the highest quality products and services. Additionally, reviews and feedback are gathered to ensure LHT continuously improves its operations to meet the rising expectations of its customers.
Suppliers and Service Providers	 Face-to-face meetings Annual review and feedback sessions Email queries Supplier audits Telephone follow-ups 	LHT aims to form cooperative and lasting relationships with its value chain partners. This is achieved by working closely with them while ensuring they have adhered to regulations to protect the integrity and continuity of the partnership.
Investors/ Shareholders	 Group Annual Report Annual General Meeting Extraordinary General Meeting Group Results Announcement Informal discussion 	LHT aims to maximise investors' and shareholders' returns and increase the levels of transparency through financial and sustainability reporting supported with timely and active communication.
Government and Regulators	 Face-to-face meetings Regular inspections/visits by various agencies Monthly/yearly reporting Regular audits 	LHT aims to achieve full compliance and seeks to raise the standards of its sustainability practices through regular inspections, audits and frequent reporting.

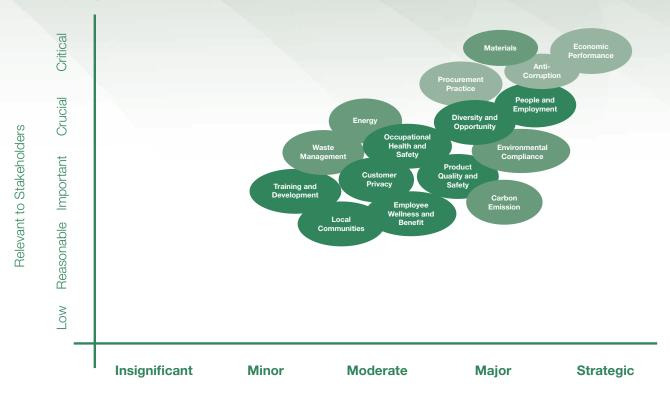
MATERIALITY ASSESSMENT

In 2022, LHT conducted a materiality assessment to review the relevancy of the existing ESG topics against current business operations with the help of an external consultant. Several rounds of discussions were conducted between management and various stakeholder groups.

All these ESG topics reported in the previous year remained relevant and to be disclosed. The table below describes the list of ESG topics for this year:

Material Topics Identified	GRI Index	GRI Sub-Topics	Impact within/outside the organisation
Economic Performance	GRI 201-1	Direct economic value generated and distributed	Within the organisation
Procurement Practices	GRI 204-1	Proportion of spending on local suppliers	Within the organisation
Anti-corruption	GRI 205-3	Confirmed incidents of corruption and actions taken	Within the organisation
Materials	GRI 301-1	Materials used by weight or volume	Within the organisation
Energy	GRI 302-1	Energy consumption within the organisation	Within the organisation
Carbon Emission	GRI 305-1	Direct (Scope 1) GHG emissions	Within the organisation
	GRI 305-2	Indirect (Scope 2) GHG emissions	Within and outside the organisation
Waste Management	GRI 306-2	Waste by type and disposal method	Within the organisation
Environmental Compliance	GRI 307-1	Non-compliance with environmental laws and regulations	Within the organisation
People and Employment	GRI 401-1	New employee hires and employee turnover	Within the organisation
Employee Wellness and Benefit	GRI 401-2	Benefits provided to full-time employees that are not provided to temporary or part-time employees	Within the organisation
Occupational Health and Safety	GRI 403-2	Types of injury and rates of injury, occupational diseases, lost days, and absenteeism, and number of work-related fatalities	Within the organisation
Training and Education	GRI 404-1	Average hours of training per year per employee	Within the organisation
Diversity and Equal Opportunity	GRI 405-1	Diversity of governance bodies and employees	Within the organisation
Local Communities	GRI 413-1	Operations with local community engagement, impact assessments, and development programs	Within and outside the organisation
Product Quality and Safety	GRI 416-1	Assessment of the health and safety impacts of product and service categories	Within and outside the organisation
Customer Privacy	GRI 418-1	Substantiated complaints concerning breaches of customer privacy and losses of customer data	Within the organisation

Thereafter, the identified sustainability matters were prioritized according to its importance to stakeholder and to the business as depicted in the chart below.



Relevant to Business

ECONOMIC PERFORMANCE

LHT aspires to be the leading and largest manufacturer of high-quality wooden pallets, boxes, cases, and crates in its industry. With that in mind, LHT aims to grow its customer base to maintain the economic sustainability landscape.

LHT has been proactively trying to expand the business globally. Our products and services are highly sought after by customers who see good value in our products and services. LHT is also committed to offering its customers world-class, high-quality, and environmentally friendly packaging solutions, complemented by exceptional service. The Group aims to exceed its customers' expectations with quality products and reliable delivery services. By adopting good corporate governance and practices, LHT believes that it will achieve long-term sustainable growth and increased shareholder value.

For details of the financial results, please refer to the following sections in LHT's Annual Report 2022:

- Operating and Financial Review (pages 11 to 13)
- Financial Summary (pages 14 to 15)
- Financial Statements (pages 17 to 86)

PROCUREMENT PRACTICES

LHT strives to achieve sustainable procurement practices as we believe in making sound financial decisions for a sustainable future. We will play our part in advocating a business model that embraces sustainability. We aim to constantly search and acquire, whenever financially and operationally feasible and prudent, the latest technology in packaging. With increasing stakeholders' focus on environmental and social protection, compliance and ethical supply chain management is necessary in LHT. At LHT, we strive to ensure all our supply chain operations are in line with our overall sustainability management and ISO practices.

Our supply chains are largely based overseas, and our largest purchases are from China, Vietnam and Malaysia. In LHT, we source for horticulture and woodwaste as our key material in producing Technical Wood.



Sustainability practices are the core value of LHT's corporate culture. These values are incorporated into extensive self-regulating practices which also integrates with good supply chain management. With increased stakeholders' focus on environmental and social protection, compliance and ethical supply chain management is crucial. At LHT, supply chain covers partnerships with suppliers, service providers, and customers. LHT strives to ensure all its supply chain operations are in line with its overall sustainability management.

ANTI-CORRUPTION

LHT has put in place anti-bribery and anti-corruption policy with the intention to assist LHT employees in conducting our business legally, ethically and with integrity. As stated in the policy, all LHT employees must comply with the Prevention of Corruption Act, Chapter 241 of Singapore ("Prevention of Corruption Act").

The anti-bribery and anti-corruption policy applies to all individuals working at all levels and grades whether permanent, fixed term or temporary.

 $oldsymbol{O}$ corruption or bribery cases

LHT adopts a comprehensive and systemic approach towards risk management to identify, measure, prioritise and respond to the risks challenging its objectives, initiatives, and day to day operating activities. As part of LHT's approach towards risk management, LHT shall conduct risk assessment exercises to identify and evaluate key risks within the group. LHT will also evaluates its risks exposure based on the likelihood and impact on risk identified.

OPERATING BUSINESS WITH INTEGRITY

A range of corporate policies has been developed within LHT to support the Board and management and ensure that the Company conducts business activities ethically and with integrity.



Internal Policies

- **Internal Policies**
- Whistleblowing Policy



External Policies

- Retirement and Re-Employment Policy which is in line with Singapore's Ministry of Manpower (MOM) retirement and re-employment regulations.
- Best Practices on Securities Transaction which states that the Company and its officers are prohibited from dealing in the Company's securities during the "black-out" window period.

LHT's group policies

OPERATING BUSINESS ETHICALLY

O reported incidents of corruption in 2022, and LHT aims to maintain zero incidents of corruption in the coming years.

Integrity and accountability are core values to LHT business and its people. LHT views corruption as a significant risk to its business as well as its reputation. LHT has zero tolerance to corruptions of any form including fraud and bribery.

To affirm LHT's commitment to anti-corruption, LHT ensures all its employees are fully aware of the risks and impact of corruption on its businesses. Anti-corruption measures are incorporated in LHT's business ethics guidelines and Code of Conduct, which are communicated to all stakeholders.

LHT's Whistleblowing Policy serves as a guideline on how LHT manages any suspicion of corruption received from whistle-blowers and escalated to the Chairman's attention and investigated upon. LHT has carried out and practiced socially responsible business practices across its operations, aligned with stakeholders' interests.

WHISTLEBLOWING

LHT has put in place a whistleblowing policy to assist the Whistleblowing Committee in assessing and investigating reported incidents effectively and efficiently. This policy is built upon existing anti-corruption framework and policies to monitor and detect any bribery, fraud, or any malpractice activities.

0 whistleblowing cases was reported in 2022

The Whistleblowing procedures for all employees to raise concerns in confidence and anonymity about possible corporate improprieties in matters related to financial reporting or other matters shall be in writing in full detail. The procedures contained submission, assessment, investigation of incidents retention of records and protection of Whistleblowers. To ensure independent investigations of such matters, all reports are to be sent to Mr Tan Kok Hiang, Non-executive and Lead Independent Director and Chairman of the Audit and Risk Committee. A copy of the mentioned procedures is available on the Company's Intranet.

LHT staff members can reach out to the Whistleblowing Committee or directly to the Chairman of Audit and Risk Committee via E-mail or in writing sealed in an envelope and marked "Confidential".

Whistleblowing E-mail:

- 1. WhistleBlowing@lht.com.sg (to Whistleblowing Committee)
- 2. ChairmanAC@Iht.com.sg (to Chairman of Audit and Risk Committee)

Address:

LHT Holdings Ltd 27 Sungei Kadut Street 1 Singapore 729335

All employees will be briefed on the existence of the Whistleblowing Policy during their induction programme.

The Committee will treat all information received confidentially and will ensure full confidentiality and anonymity of the Whistleblower, unless compelled by judicial or other legal process/authority.

Targets and Commitments



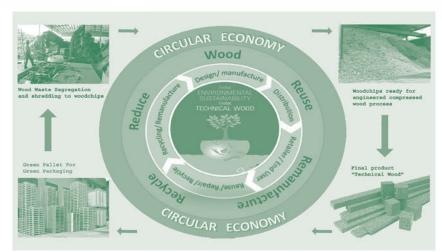
We will continue to aim for 0 corruption cases in 2023.

ENVIRONMENTAL PERFORMANCE

"Green Pallet for Green Packaging"

As the leading pallet manufacturer in Singapore, LHT strives to address climate change by minimising the environmental impact of our products and business operations. We manufacture pallets that will result in a lower carbon emission as compared to standard wood pallets.

The circular business model has remained as the key driver in innovating better products and services. LHT uses both renewable and recyclable materials as an alternative to wood for wood-like products.



LHT's circular business model

As National Environmental Agency licensed wood waste collection centre, LHT is able to convert wood waste into usable green products such as fire-rated doors, flooring stripes and Innovative Process Product Conversion lines of pallets and crates.

LHT is committed to ensuring all its business operations are focused on reducing carbon emissions through its Reduce, Reuse, and Recycle (3R) programme, throughout the business value chain.

MATERIAL

Use of Laminated Veneer Lumber ("LVL") as Raw Material

LHT takes the negative impact of deforestation on the environment and climate change seriously by minimizing unwanted consequences on the Group's business activities. Singapore does not have an abundance of natural resources which reinforces the idea of recycling and reusing available materials. Hence, LHT is committed to reducing deforestation and land degradation activities by using LVL as a raw material in its wooden pallets and cases.

LVL is a high-strength engineered timber formed by bonding multiple thin wood veneers layer by layer using adhesives. It has an excellent size-to-strength and weight-to-strength ratio, making it versatile for any kind of applications.

The use of LVL can reduce waste, increase efficiencies, and provide a cost-effective, sustainable alternative to traditional wood sources such as raw timber while still delivering high structural reliability and strength.



Benefits of using LVL

LHT's objective is to reduce waste and increase efficiency by using more LVL in its products. In 2023, LHT will continue to invest in its research department to improve on its existing products.



Graphs of collected wood waste, woodchips produced, % of LVL, and rental pallets

	2021	2022	2023
Target	To use LVL as raw materials in at least 20% of raw materials purchased for pallets produced.	To use LVL as raw materials in at least 60% of raw materials purchased for pallets produced.	To use LVL as raw materials in at least 50% of raw materials purchased for pallets produced.
Performance	Average of 71% of LVL over raw materials purchased for pallets produced.	Average of 59% of LVL over raw materials purchased for pallets produced.	

WASTE MANAGEMENT

Managing horticultural waste, industrial wood waste and woodchips

Horticulture wood waste are collected following forest clearings for urban development projects and roadside trees and shrub pruning. Industrial wood wastes are collected from other firms which dispose of packaging material such as pallets and crates after unloading their goods. These wastes can be disposed of by dumping, incinerating, or recycling.

In a land-scarce environment such as Singapore, wood waste is burnt at incineration plants as dumping is not viable. Although effective, the process requires fuel and emits high quantities of carbon dioxide, causing air pollution and increasing our carbon footprint.

In 2021, Singapore has lost 201 hectares of tree cover due to urbanisation, which is equivalent to 97.2 kilotonnes of carbon dioxide (CO₂) emissions.

To prevent further damage to the environment and ecosystem, LHT makes an effort to collect and recycle horticulture and industrial wood waste into woodchips for internal Technical Wood® production and biomass fuel for power generation. This minimizes pollution and eliminates any hazardous waste.

Collection and recycling of the horticulture and industrial wood waste

In 2022, LHT has collected 13,166 tonnes of wood waste. We will keep our target at 12,000 tonnes for the following year.

	2021	2022	2023
Target	To collect 7,000 tonnes of horticulture and industrial wood waste	To collect 12,000 tonnes of horticulture and industrial wood waste	To collect 12,000 tonnes of horticulture and industrial wood waste
Performance	Collected total of 12,691 tonnes of horticulture and industrial wood waste	Collected total of 13,166 tonnes of horticulture and wood waste	

Production of Woodchips

LHT processes horticulture and wood waste into woodchips for internal Technical Wood® production and biomass fuel for power generation.

In 2022, LHT produced 12,020 tonnes of woodchips. The target for the following year will remain at 12,000 tonnes.

	2021	2022	2023
Target	To produce 7,000 tonnes of woodchips	To produce 12,000 tonnes of woodchips	To produce 12,000 tonnes of woodchips
Performance	Collected total of 12,774 tonnes of woodchips	Collected total of 12,020 tonnes of woodchips	

Reusing pallets as rental pallets

LHT has a division that rents out pallets, i.e., recycling pallets so that pallets are not used for single-use and then discarded. By reusing these resources, LHT supports the initiative to minimize consumption and wastage of natural resources and reduce the negative environmental impact.

In 2022, an average of 86% of available pallets were rented out to customers, exceeding the target of 70%. In 2023, LHT aims to maintain its target of 70%.

	2021	2022	2023
Target	To rent out at least 70% of pallets available for rent	To rent out at least 70% of pallets available for rent	To rent out at least 70% of pallets available for rent
Performance	93% of available pallets are rented out	86% of available pallets are rented out	

ENERGY

Electricity forms a bulk of the overall energy consumption in running industrial-related activities. In addition, it is reported in by the National Environment Agency in Singapore, the industrial sector is the largest energy-consuming sector in the tiny island and thus, there is significant potential for energy savings through better and sustained energy management.

Further in 2021, the amount of electricity consumed in industrial-related activities in Singapore amounted to approximately 22,292.7 million kilowatt hours. The industrial-related consumption of electricity made up the largest share of the electricity consumption in Singapore in that year.

We at LHT understands that better energy management leads to improvement in energy efficiency, which minimises energy wastages and cuts energy costs. It is essential to closely monitor the trend and focus on electricity reduction initiatives that can significantly improve energy efficiency.

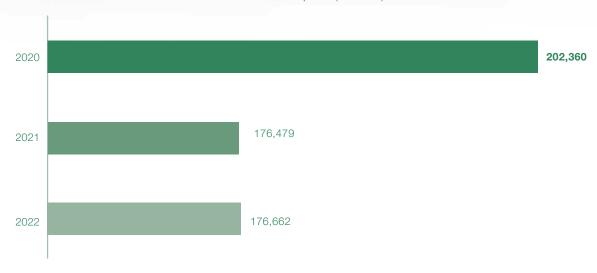
As of 2022, and as part of our efforts in reduction of our electricity consumption, we are pleased the company had consumed a total of 2,433,531 kilowatts of electricity, a fair reduction in comparison to 2021.





	2021	2022	2023
Target	No target was set previously in 2021	No target was set previously in 2022	To consume less than 2,600,000 kilowatts
Performance	2,612,661 kilowatts of electricity were consumed	2,433,531 kilowatts of electricity were consumed	

Diesel Consumption (in Litres)



In LHT, diesel is mainly used for forklifts, certain machineries, delivery lorries and trucks. LHT attempts to keep diesel consumption whenever possible to a minimum as we value the importance of keeping our environment clean and green.

	2021	2022	2023
Target	No target was set previously in 2021	No target was set previously in 2022	To consume less than 176,000 litres
Performance	176,479 litres of diesel were consumed	176,662 litres of diesel were consumed	

CARBON EMISSION

Climate change is a global challenge that requires a global response. Despite the unique challenges and constraints faced as a dense built-up city-state with no hinterland and limited resources, LHT are committed to doing our part in the global fight against climate change.

We will cultivate a culture within the organisation to educate our people on the importance of lowering our carbon footprint and be apart of a positive movement to reduce carbon footprint.

IMPACT OF CLIMATE CHANGE IN SINGAPORE

Singapore is not spared from the impact of climate change. From 1980 to 2020, the annual mean temperature has increased from 26.9°C to 28.0°C. The mean sea level in the Straits of Singapore has also increased at the rate of 1.2mm to 1.7mm per year in the period 1975 to 2009. Rainfall has also become more intense over the years. Annual rainfalls total for Singapore has increased at an average rate of 67mm per decade from 1980 to 2019.

LHT has pledged to incorporate sustainability as part of our business plan and strategy. We are aware of the alarming figures and we will do our part in keeping carbon emissions to a minimum to preserve our environment.

We have adopted the Greenhouse Gas ("GHG") Protocol which establishes comprehensive standards and frameworks for companies to measure GHG emissions. This protocol will be aligned with GRI Standards and best practice approach to ensure that the GHG Protocol are effective in producing a credible accounting approach for businesses to monitor and plan efficiently.


The following Scope 1 (direct) and Scope 2 (indirect) carbon emissions are determined to be relevant to LHT.

- Scope 1: This Scope will include any mobile combustion, such as diesel and petrol. The United States Environmental Protection Agency ("EPA") emission factor will be used to derive calculations for this scope. The emission factor for Scope 1 will be 10.222 kgCO₂e/unit.
- Scope 2: Electricity purchased from the local utility will be disclosed under Scope 2. A location-based calculation approach and an average emission factor based in US, Canada, Australia, and China will be adopted to derive CO₂e results. The emission factor for Scope 2 will be 0.017265 CO₂e/kWh.

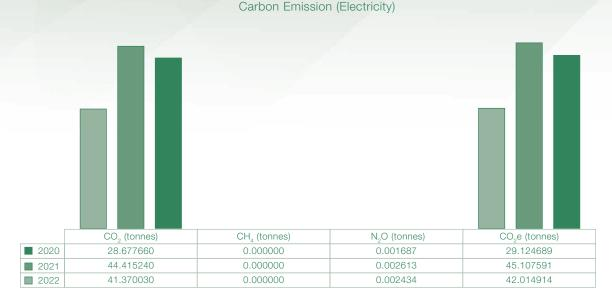
For Scope 3 carbon emission, as this covers the entire upstream and downstream supply chain from suppliers to customers, more time is needed to evaluate what meaningful data to collect, the availability and completeness of such data, and also the feasibility of collecting such data consistently from such external sources in a timely manner.

The following formula will be used to determine the CO₂e of each Scope:

Emissions_{GHG, fuel} = Fuel Consumption_{fuel} * Emission Factor_{GHG, fuel} Carbon Emission (Diesel)



In 2022, LHT has produced 42 tonnes of CO₂e from electricity. This is lower than the preceding year, by 6.9%. LHT will continue to closely monitor our carbon emissions and explore alternative methods that produces lesser or eliminates any carbon emissions.



PROTECTING THE ENVIRONMENT THROUGH STRICT COMPLIANCE

The Group pledges to conduct responsible business operations and reduce environmental impact in compliance with ISO14000 since 2001. The Group's policies and business practices are also monitored and reviewed regularly to align with ISO9001 and Bizsafe certifications.

The Group takes measures to reduce usage and reuse resources to protect the environment from any form of pollution. To support these measures, LHT recycles used wooden industrial packaging materials for woodchip production.

LHT's Environment, Health, and Safety (EHS) policy underlines its commitment to ethical and responsible green business operations by adopting a sustainable workplace culture.

EHS performance metrics are set for all departments in LHT. Targets are reviewed yearly based on market and climate demands. Inputs from key stakeholders are also adopted in ensuring best-in class sustainable business practices.

LHT's ISO14001 and Fire, Health and Safety Committees are tasked to ensure safety and environmental compliance and sustainability improvements are strategically implemented across the business operations.

The Committees are committed to initiating and proposing new ideas, leading enhancements, and monitoring various aspects of LHT's safety and sustainability programs.

Looking forward, LHT will continue to refine its approach to adapt to the ever-changing business environment and global focus on sustainability.

In 2022, LHT received one minor fine from NEA for non-compliance with rules and regulations regarding emission of air impurities exceeding allowable limits, and another minor fine from MOM with respect to safety. LHT aims to maintain 0 significant fines through continuous monitoring and adherence to rules and regulations in the coming years.

	2021	2022	2023
Target	To achieve zero fines for non-compliance of environmental rules and regulation, as well as anti-competitive behaviour and health and safety rules and regulations	To achieve zero fines for non-compliance of environmental rules and regulation, as well as anti-competitive behaviour and health and safety rules and regulations	To achieve zero fines for non-compliance of environmental rules and regulation, as well as anti-competitive behaviour and health and safety rules and regulations
Performance	No significant fines related to non-compliance	2 minor fines related to non-compliance	

Target and performance of environmental non-compliance cases

SOCIAL PERFORMANCE

LHT's employees are the cornerstone of its business operations. LHT believes in providing a respectful, rewarding, and safe business environment for all its employees. At the end of 2022, LHT has a strong workforce of 109 employees in Singapore. LHT respects and strongly believes in the diversity and equal opportunities for all its employees and protects its employees from all forms of discrimination. LHT is committed to upholding this principle from recruitment to remuneration processes.

LHT places significant importance on safeguarding its people's health and safety. Being a responsible company, LHT conducts its business operations with a high standard of safety and health protection for all its employees. LHT is committed to tracking the number of work-related injuries very closely for remedial actions to be taken to address and reduce any accidents.

Learning & Development and performance. LHT prides itself on its long-serving workforce.

As of 31 December 2022,

Recognition

LHT's ISO committees constantly evaluate Safe and improve its quality Workplace management systems ensuring that safety and health measures are reinforced by the implementation of Occupational Health and Safety (OHS) policy, these reviews and competitiveness.

Impartiality

LHT's approach in addressing social aspects within the organisation

OCCUPATIONAL HEALTH & SAFETY

Safeguarding employees' health and safety.

We here at LHT, are continuously committed to doing everything within its abilities to ensure that the health and safety practices are met at all times. This applies to all employees and others within our premises to safeguard their welfare and guard the Group against any legal liabilities that may fall upon us, due to the lack of safety. Therefore, LHT ensures that total compliance to the health and safety of all individual's is an integral approach to managing the wellbeing of all at the workplace. Because safety and health are generally interrelated, a healthy workforce and environment is a safe and productive workforce.

LHT continues to set and maintain goals not to exceed the injury rate of 2.00 for every 100,000 hours of manhours worked. For this purpose, LHT monitors closely all occupational health and safety issues.

In addition, LHT continues to actively engage and listens to employees' safety concerns and suggestions. This would culminate into LHT regularly conducting safety training and checks. This allows LHT to enforce and monitor all relevant health and safety rules. LHT's employees are also trained to be safety conscious and to identify potential workplace hazards.

On that note, LHT is pleased to report as per the previous reporting year, it has successfully maintained zero occupational fatalities.

LHT aspires to continue its efforts to prioritise workplace safety and achieve minimal injuries and incidents in years to come. LHT will continue to review and enhance its policies, focusing on Occupational Health and Safety to reduce and minimise injuries in the workplace.

LHT strongly emphasises the importance of fire safety and prevention in the wood industry to provide an uninterrupted flow of products and services for its customers.

	2021	2022	2023
Target	To not exceed the injury rate of 2.00 for every 100,000 manhours worked	To not exceed the injury rate of 2.00 for every 100,000 manhours worked	To not exceed the injury rate of 2.00 for every 100,000 manhours worked
Performance	Injury rate of 1.60 for every 100,000 manhours worked	Injury rate of 1.16 for every 100,000 manhours worked	

PEOPLE & EMPLOYMENT

Employees are LHT's asset.

LHT understands that people are its assets and that any successful and effective implementation of corporate strategy is due in part to the hard work and extraordinary performance of its people, who contribute to the best of their abilities at all times. Therefore, we take the utmost pride in valuing our people as key contributors to the continuing success of LHT and will strive to be the Company where talented and motivated people continue to do great work.

In LHT, we are dedicated to placing ourselves as a holistic employer that focuses on developing the careers of all employees. We understand the importance of ensuring our people are at their best physically and emotionally to nurture far-reaching motivation and drive within each individual.

Equally, LHT has adopted a fair and equitable hiring process to ensure that the right people are hired for the positions based on their expertise regardless of race, gender, age and nationality. Given the need to attract talent, the senior management team would concurrently review these HR policies and remuneration schemes to ensure that our talent is paid in accordance with prevailing market rates.

As we emerge gradually from the Covid-19 pandemic, the Company is mindful of the need to retain valued employees. In this regard, the Company will continue to appreciate the dedication and resilience of our employees and the Company will continue to retain our valued employees through difficult times.



TRAINING AND EDUCATION

Empowering workforce through career enhancement and skill development

LHT strongly believes in our employees' personal development and is committed to nurturing individuals who embodies our values and culture. LHT will continually invest in talent development and training to cover various areas, including work-related skills, personal growth, and leadership skills to increase productivity.

LHT is committed to conducting training for its employees in order to fulfil the expectations and requirements of its ISO accreditation as well as for compliance of the various regulatory bodies. In light of this, we will regularly review the training needs of each and every employee and develop training plans for workplace excellence, including health and safety, governance, and work-related skills. LHT also recognize that by investing in this endeavour, we are setting ourselves and our employees to greater heights and ensuring we work towards building a world-class team with high level capabilities that not only help the business but also support us as a choice and responsible employer.

Equally, as a responsible employer that champions workplace health and safety, LHT continues to hold monthly fire, health and safety meetings for safety-related discussions as well as on-the-job training. Besides safety-related training and briefings, we also provide on-the-job training programs including but not limited to forklift trainings for our production employees.

We at LHT, will continue to assess and provide other necessary knowledge transfer and educational trainings from management level to our engineers, technicians to our production teams to ensure, that our employees are well prepared for any changes in part due to technology or industry changes.

	2021	2022	2023
Target	To provide 100 training manhours on fire safety, workplace health and safety topics	To provide 100 training manhours on fire safety, workplace health and safety topics	To provide 300 training manhours on fire safety, workplace health and safety topics
Performance	142 training manhours on fire safety, workplace health and safety topics	554 training manhours on fire safety, workplace health and safety topics	

DIVERSITY & EQUAL OPPORTUNITY IN THE WORKFORCE

We cultivate a multi-diversified work environment to inculcate social harmony

We, at LHT, aims to eliminate discrimination and continuously promote equal opportunities and a fair working environment for all our employees. LHT's commitment to promoting diversity within the workforce is tangible at all levels of employment. Within an equal balance of both genders, a more comprehensive and integrative work environment is established. Equally, LHT views that a diverse workforce entails different backgrounds, skillsets, knowledge, and abilities that would expand LHT business to broader market segments.

We acknowledge and strive to create a work environment that attracts, retains and engages a diverse group of employees that would help to build organisational resilience and thus allows LHT to widen its talent base.

In LHT, we trust that a diverse workforce promotes and leverages the individual and team's uniqueness for better working experiences. A diverse workforce entails different backgrounds, skillsets, knowledge, and abilities that would expand LHT business to broader market segments. In LHT, we have the right balance of talented young professionals and senior management with diverse industry experience.

The infographic below shows the breakdown of our employees' diversity for the past three (3) years.

	2020	2021	2022	
Employment	125	109	109	
	Gender			
Male	97	83	83	
Female	28	26	26	
	Nationality			
Singapore	62	59	57	
Malaysia	40	32	31	
China	23	17	20	
India	0	1	1	
Age				
Age < 30	12	7	8	
Age 30 – 45	45	39	40	
Age > 45	68	63	61	

In terms of the diversification of our people by gender, we acknowledge that there could still be further improvements. The current ratios are a result of the nature of our industry and functions held e.g., there would be far lesser females in our production floor and warehouses.

As previously mentioned, LHT will continue to improve on expanding the hiring for other ethnicities in the coming years for a more inclusive workforce. With that said, our ultimate goal is to ensure that fair work practices and remuneration are evaluated based on each employee's work performance. Therefore, any form of discrimination is not tolerated within our organisation.

EMPLOYEE WELLNESS & BENEFITS

A well cared employee is paramount to a happy and stable work environment

At LHT, we place heavy emphasis on providing a suite of benefits comparable to or above our competitors, including but not limited to medical dental benefits, childcare leave, meal allowance, transport allowance, travel allowances, and other incentive schemes.

As we believe that every employee are highly valued and part of our organisation, we have made decisions to ensure not only the well-being of the employees but their families, in this instance, we have additional benefits ranging from marriage, maternity, paternity leave for employees who are looking to start a new journey with their significant other to new parents welcoming a new born into their family nucleus, And also compassionate leave, and others.

LHT believes by incorporating and investing into the health and wellness of our valued employees, we would be in the forefront of our industry and lead by example how an organisation should treat all their employees by mirroring how we would like to be treated ourselves.

LOCAL COMMUNITIES

Engaging our local communities through our Reduce, Reuse, and Recycle (3R) programme

LHT is constantly looking to enrich and helping, and giving back to the society through engagements and educational events like hosting of promotional and educational plant tours for foreign and local visitors, which were temporarily halted during the Covid-19 pandemic years.


LHT encourages its employees and all to develop environmentally friendly habits at work and home. These habits include recycling, waste reduction, energy efficiency and more. LHT actively contributes to society by working with various government agencies, corporations, and educational institutions to raise awareness of recycling and encourage the adoption of Reduce, Reuse, and Recycle ("3R") in their institutions. Many of these partners send foreign delegates and study missions to LHT's facilities. LHT then hosts the visitors by conducting briefings and plant tours for them.

Finally, though the Covid-19 Pandemic have since eased, we are mindful that the pandemic may still be a threat as there are still variants which are evolving. We will cautiously monitor the situation and will start to host such educational and promotional tours next year. As such, we target to host 1 promotional and educational tour in 2023.

PRODUCT QUALITY AND SAFETY

LHT's Innovation: Technical Wood

Years of investments in Research and Development has brought forth an innovation in waste wood recycling. As strong advocates of environmental protection, we work towards keeping wood waste wastages to a minimum by improving our resource management as well as optimising the use of waste wood.



The LHT Technical Wood is a brilliant outcome of waste wood recycling innovation. Wood waste is taken from various sources and collected by LHT. It will then be sent to highly efficient automated machines in the process line to be crushed and mechanically shaped into a wide range of specially designed recycled wooden products. Technical Wood is strong due to its high density and is consistent in texture and colour. In addition, LHT Technical Wood is chemical and pest resistant, fire retardant and is low in moisture content. LHT assures that every single product is made with precision and quality.

Major Strengths:

- 100% environment-friendly
- High density
- Less thickness swelling
- Water and fire resistant
- Low moisture content
- Chemical and pest resistant
- Strong nail holding strength
- Range of sizes possible
- Consistent quality
- Reliable supply

Key Performances:

- Technical wood is made of original tropical hard wood fibers that undergo a high-pressure and high temperature steaming process. Hence it shares similar characteristics of natural solid wood but has the added advantage of being pest and fungus-resistant, in accordance with the international standard.
- The property of MUF in the Technical Wood enhances its performance in being fire and water resistant.
- Low moisture content means strengthened stability and hence the further reduction of thickness swelling.
- The quality and supply of Technical Wood is stable and produced based on the required measurement, density, and other specifications. This also helps to reduce wastage and keep production costs low.

Heat Treatment - Conforming to ISPM 15 Standard

In accordance with the ISPM 15 standard set by International Plant Protection Convention ("IPPC"), LHT is fully equipped with heat treatment facilities to control pests in wood materials. ISPM 15 requires all wood packaging materials to be heated to a minimum wood core temperature of 56 degree Celsius for a minimum of 30 minutes to kill wood pests.

Quality Check

The conditions of wood products are visually inspected in the initial stage. Badly infested wood will be rejected and will not undergo heat treatment process.

Heat Treatment Process

Wood Products that passed visual inspection will be put into oven for heat temperature with ambience temperature of oven averaging 70 degree Celsius. Six probes are inserted into the wood core to measure the temperature. A Data Logger is used to log data for AVA audit purpose.

Repeat Heat Treatment Process

Woods that do not attain a wood core temperature of 56 degree Celsius for a minimum of 30 minutes duration will repeat the Heat Treatment Process again.

Cooling Process

On completion of the heat treatment process, woods that have maintained a wood core temperature of 56 degree Celsius for a minimum of 30 minutes duration are left for cooling.

Stenciling IPPC Mark

IPPC Mark and Lot ID Control are stenciled onto pallets. Reports are printed for verification by authorised operator.

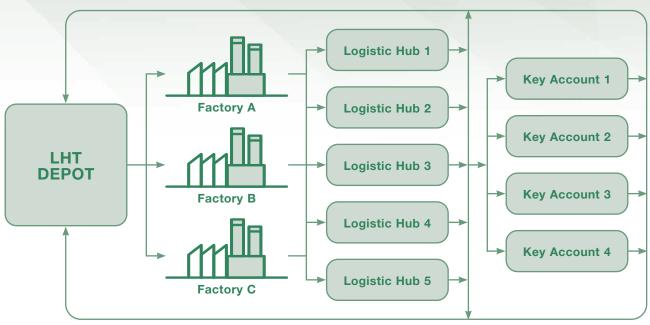


Storage

The final products are stored in proper warehouse to avoid cross contamination.

ECR Pallet Rental Scheme

ECR Rental Process Flow Chart



In 2009, LHT collaborated with A*Star's Research Institute Singapore of Manufacturing ("SIMTech") to develop and introduce a sharing economy model, a Pellet Leasing and Tracking System which allows clients to use a shared pool of pallets managed and maintained by LHT. By targeting the niche of the pallet industry and giving forth a solution, this scheme has brought about economic benefits to both LHT and its clients.

LHT has also implemented the Radio Frequency Identification ("RFID") into their ECR pallet rental scheme. Each pallet will be tagged with RFID for better resource management and efficiency in terms of logistics operation. With RFID in place, the logistics department of LHT will be able to keep track of their pallets on a global scale through a systematic approach to streamline the processes in the facilities.

Clients will no longer need to fork out huge initial investments in buying pallets for their business operations, and only need to incur much lower monthly rentals for the required number of pallets according to their operational needs. This also enables them to scale up and down according to their needs, from time to time, without having to worry about tying up capital in situations where they had incurred large amounts to purchase pallets upfront and realized later, they had large quantities of underutilized pallets. This also allows them to optimize their operational costs according to seasonal consumption patterns.

CUSTOMER PRIVACY

Safekeeping of information is vital to ensure customer assurance and trust

We at LHT, fully understands that safeguarding of any data and customer information remains our top priority. We have our Data Protection and Security Policy in place to ensure our infrastructure and policies are in place to minimise potential breach of information of not only our customers but of our employees as well. As LHT runs on a Business to – Business ("B2B") model, our customers are typically businesses and organisations.

We are also pleased to receive zero cases of substantiated concerns of breaches of customer privacy reported in 2022.

Ensuring Personal Data and Privacy Protection

In addition, LHT cares for personal data privacy by ensuring all personal data are protected through its Personal Data Protection Policy which guides its employees to continuously be aware and to facilitate compliance with personal data protection laws and regulations.

LHT is periodically reviewing and updating its policies with the latest regulatory requirements from the Personal Data Protection Commission ("PDPC"). In line with the PDPA implementation, LHT has provided basic training to its employees on the requirements, standards and industry practices in accordance with PDPC issued guidelines.

During the year, LHT employees were provided various personal data protection training relating to their different job function, including an e-learning course whereby a test was conducted at the end of the session.

No.	Training Attended	No. of Pax	No. of Hours
1	Audit & Risk Assessment Session 1	1	1.25
2	Audit & Risk Assessment Session 2	13	1.25
3	Audit & Risk Assessment Session 3	2	1.25
4	Audit & Risk Assessment Session 4	5	1.25
5	DPO Lesson 1	33	2
6	DPO Lesson 2	33	2
7	DPO Lesson 3	33	2
8	DPO Lesson 4	33	2
9	Enterprise Singapore Grant Application Prep 1	DPO, HR and Account Managers	1.25
10	Enterprise Singapore Grant Application Prep 2	DPO, HR and Account Managers	1.25
11	PDPA Junior Staff Seminar	13	2
12	Newsletter on PFPC reported cases	DPO, HR and Admin Managers	2
13	PDPC e-learning assessment	20	0.75
14	Cybersecurity Awareness training	38	1

In 2022, there are zero cases of substantiated complaints concerning breaches or losses of personal data. In 2023, LHT will continue to enhance its governance processes to safeguard personal data.

O record of substantiated complaints concerning breaches of customer privacy and losses of customer data in 2022

Targets and Commitments



0 case of major breaches

GRI CONTENT INDEX

Statement of use	LHT has reported the information cited in this GRI content index for the period 1 January 2022 to 31 December 2022 with reference to the GRI Standards.
GRI 1 used	GRI 1: Foundation 2021

GRI STANDARDS GRI 2: GENERAL D	TOPIC DISCLOSURE	SECTION REFERENCES & REMARKS
THE ORGANISATIO	ON AND ITS REPORTING PRINCIPLES	
2-1	Organisational details	2022 Annual Report: Corporate Profile
2-2	Entities included in the organisation's sustainability reporting	2022 Annual Report: Corporate Profile
2-3	Reporting period, frequency and contact point	2022 Annual Report: Corporate Profile
2-4	Restatements of information	Not applicable
2-5	External assurance	Not applicable
ACTIVITIES AND W	ORKERS	
2-6	Activities, value chain and other business relationships	2022 Annual Report: Corporate Profile
2-7	Employees	2022 Sustainability Report: Social
2-8	Workers who are not employees	2022 Sustainability Report: Social
GOVERNANCE		
2-9	Governance structure and composition	2022 Annual Report: Corporate Profile
2-10	Nomination and selection of the highest governance body	2022 Annual Report: Corporate Profile
2-11	Chair of the highest governance body	2022 Annual Report: Corporate Profile
2-12	Role of the highest governance body in overseeing the management of impacts	2022 Annual Report: Corporate Governance
2-13	Delegation of responsibility for managing impacts	2022 Annual Report: Corporate Governance
2-14	Role of the highest governance body in sustainability reporting	2022 Annual Report: Sustainability Commitment
2-15	Conflicts of interest	2022 Annual Report: Corporate Governance
2-16	Communication of critical concerns	2022 Sustainability Report: Whistleblowing
2-17	Collective knowledge of the highest governance body	2022 Annual Report: Corporate Governance
2-18	Evaluation of the performance of the highest governance body	2022 Annual Report: Corporate Governance
2-19	Remuneration policies	2022 Annual Report: Corporate Governance
2-20	Process to determine remuneration	2022 Annual Report: Corporate Governance
2-21	Annual total compensation ratio	2022 Annual Report: Corporate Governance

GRI STANDARDS STRATEGY, POLIC	TOPIC DISCLOSURE	SECTION REFERENCES & REMARKS
2-22	Statement on sustainable development strategy	2022 Sustainability Report: Sustainability Commitment
2-23	Policy commitments	2022 Sustainability Report: Sustainability Commitment
2-24	Embedding policy commitments	2022 Sustainability Report: Sustainability Commitment
2-25	Processes to remediate negative impacts	2022 Sustainability Report: Sustainability Commitment
		2022 Sustainability Report: Stakeholder Engagement
2-26	Mechanisms for seeking advice and raising concerns	2022 Sustainability Report: Sustainability Commitment
		2022 Sustainability Report: Stakeholder Engagement
2-27	Compliance with laws and regulations	2022 Sustainability Report: Anti-corruption
2-28	Membership associations	2022 Sustainability Report: Awards and Memberships
STAKEHOLDER EN	NGAGEMENT	
2-29	Approach to stakeholder engagement	2022 Sustainability Report: Stakeholder Engagement
2-30	Collective bargaining agreements	Building Construction and Timber Industries Employees' Union
GRI 3: MATERIAL	TOPICS	
3-1	Process to determine material topics	2022 Sustainability Report: Stakeholder Engagement
3-2	List of material topics	2022 Sustainability Report: Material Topics Identified
3-3	Management of material topics	2022 Sustainability Report
ECONOMIC GRI 201: ECONOM	IIC PERFORMANCE	
201-1	Direct economic value generated and distributed	2022 Annual Report: Operating and Financial Review
		2022 Sustainability Report: Economic Performance
GRI 204: PROCUR	EMENT PRACTICES	
204-1	Proportion on spending on local suppliers	2022 Sustainability Report: Procurement Practices

GRI STANDARDS	TOPIC DISCLOSURE	SECTION REFERENCES & REMARKS
GRI 205: ANTI-COR	RUPTION	
205-1	Confirmed incidents of corruption and actions taken	2022 Sustainability Report: Anti-Corruption
ENVIRONMENTAL		
GRI 301: MATERIAL	.s	
301-1	Materials used by weight or volume	2022 Sustainability Report: Materials
GRI 302: Energy		
302-1	Energy Consumption within the organisation	2022 Sustainability Report: Materials
GRI 305: Emissions		
305-1	Direct (Scope 1) GHG Emissions	2022 Sustainability Report: Materials
305-2	Energy indirect (Scope 2) GHG Emissions	2022 Sustainability Report: Materials
GRI 306: WASTE		
306-1	Waste by type and disposal method	2022 Sustainability Report: Effluents and Waste
SOCIAL		
GRI 403: OCCUPAT	IONAL HEALTH AND SAFETY	
403-1	Types of injury and rates of injury, occupational diseases, lost days and absenteeism and number of work-related fatalities	2022 Sustainability Report: Occupational Health and Safety
GRI 404: TRAINING	AND EDUCATION	
404-1	Average hours of training per year per employee	2022 Sustainability Report: Training and Education
GRI 405: DIVERSITY	AND EQUAL OPPORTUNITY	
405-1	Diversity of governance bodies and employees	2022 Sustainability Report: Diversity and Equal Opportunity
GRI 413: LOCAL CO	MMUNITIES	
413-1	Operations with local community engagement, impact assessments, and development programs	2022 Sustainability Report: Local Communities
GRI 418: CUSTOME	R PRIVACY	
418-1	Substantiated complaints concerning breaches of customer privacy and losses of customer data	2022 Sustainability Report: Customer Privacy

Statistics of Shareholdings

As at 9 March 2023

SHAREHOLDERS' INFORMATION AS AT 9 MARCH 2023

Issued and fully paid-up capital \$24,620,615 53,244,997 shares No. of shares : Ordinary shares Class of shares Voting rights : One vote per share

Treasury Shares and Subsidiary Holdings : Nil

SUBSTANTIAL SHAREHOLDERS

as recorded in the Register of Substantial Shareholders

Name of Substantial Shareholders	Number of Shares Direct Interest	%	Deemed Interest	%
Estate of Neo Koon Boo, deceased	12,098,147	22.72	_	_
Tan Kim Sing	9,671,205	18.16	*16,250	0.03
Yap Mui Kee	8,560,032	16.08	_	_
Teo Beng Choo	5,097,625	9.57	_	_
Billy Neo Kian Wee	856,000	1.61	**4,839,260	9.09

⁽a) * 16,250 shares held by spouse of Mr. Tan Kim Sing, Mdm Ng Siew Yeng.

DISTRIBUTION OF SHAREHOLDINGS

Size of Shareholding		olding	Number of Shareholders	%	Number of Shares	%
1	_	99	71	1.75	3,506	0.01
100	_	1,000	2,904	71.51	925,432	1.74
1,001	_	10,000	915	22.53	2,774,550	5.21
10,001	_	1,000,000	165	4.06	11,332,153	21.28
1,000,001		and above	6	0.15	38,209,356	71.76
			4,061	100.00	53,244,997	100.00

⁽b) ** Billy Neo Kian Wee, one of the beneficiaries to his deceased father's will, has deemed interest in 4,839,260 shares of the Estate of Neo Koon Boo.

Statistics of Shareholdings

As at 9 March 2023

TWENTY LARGEST SHAREHOLDERS

No.	Name of Shareholders	Number of Shares	%
1.	Estate of Neo Koon Boo, deceased	12,098,147	22.72
2.	Tan Kim Sing	9,671,205	18.16
3.	Yap Mui Kee	8,560,032	16.08
4.	Teo Beng Choo	5,097,625	9.57
5.	DBS Nominees Pte Ltd	1,533,650	2.88
6.	Raffles Nominees (Pte) Limited	1,248,697	2.35
7.	Jonathan Chadwick	1,000,000	1.88
8.	Billy Neo Kian Wee (Billy Liang Jianwei)	856,000	1.61
9.	Yeo Boon Chan	775,540	1.46
10.	Morph Investments Ltd	645,000	1.21
11.	Lim Kwee Poh	416,500	0.78
12.	Phillip Securities Pte Ltd	399,390	0.74
13.	Teo Ting Yue	350,000	0.66
14.	Seah Chong Teck	293,250	0.55
15.	Neo Kah Seng	259,750	0.49
16.	Leong Hwei Min	250,000	0.47
17.	Ng Boon Guat	250,000	0.47
18.	Lai Weng Kay	218,000	0.41
19.	Chan Jin Ming	180,000	0.34
20.	Eng Koon Hock	169,200	0.32
	Total	44,271,986	83.15

Free Float

Based on information available to the Company as at 9 March 2023, approximately 29.17% of the issued ordinary shares of the Company were held in the hands of public. Accordingly, the Company has complied with Rule 723 of the Listing Manual of the Singapore Exchange Securities Trading Limited.

NOTICE IS HEREBY GIVEN that the Annual General Meeting of LHT Holdings Limited ("the Company") will be held at 27 Sungei Kadut Street 1, Singapore 729335 on Friday, 28 April 2023 at 3.30 p.m. for the following purposes:

AS ORDINARY BUSINESS

- To receive and adopt the Directors' Statement and the Audited Financial Statements of the Company for the 1. financial year ended 31 December 2022 together with the Auditors' Report thereon. (Resolution 1)
- To re-elect Mr Billy Neo Kian Wee who is retiring pursuant to Regulation 103 of the Company's Constitution. 2. [See Explanatory Note (i)] (Resolution 2)
- To re-elect Mr Low Peng Kit who is retiring pursuant to Regulation 103 of the Company's Constitution. [See Explanatory Note (ii)] (Resolution 3)
- 4. To re-elect Mr Li Suet Man who is retiring pursuant to Regulation 103 of the Company's Constitution. [See Explanatory Note (iii)] (Resolution 4)
- To declare a first and final one-tier tax exempt dividend of S\$0.05 per ordinary share for the financial year 5. ended 31 December 2022 (2021: S\$0.03). (Resolution 5)
- 6. To approve the payment of Directors' fees of \$\$196,000 for the year ended 31 December 2022 (2021: S\$182,000) (Resolution 6)
- 7. To re-appoint Messrs BDO LLP as the Company's Auditors and to authorise the Directors to fix their remuneration. (Resolution 7)
- To transact any other ordinary business which may properly be transacted at an Annual General Meeting.

AS SPECIAL BUSINESS

To consider and if thought fit, to pass the following resolution as Ordinary Resolution, with or without any modifications:

9. Authority to allot and issue shares

"That pursuant to Section 161 of the Companies Act 1967 (the "Act"), the Constitution and the listing rules of the Singapore Exchange Securities Trading Limited ("SGX-ST"), authority be and is hereby given to the directors of the Company to:

- allot and issue shares in the capital of the Company (the "Shares") (whether by way of rights, (a) bonus or otherwise); and/or
 - make or grant offers, agreements, or options (collectively, "Instruments") that might or would require Shares to be issued, including but not limited to the creation and issue of warrants, debentures or other instruments convertible into Shares,

at any time and upon such terms and conditions and for such purposes and to such persons as the directors may in their absolute discretion deem fit; and

- (notwithstanding the authority conferred by this Resolution may have ceased to be in force):
 - issue additional instruments as adjustments in accordance with the terms and conditions of the (i) Instruments made or granted by the directors while this Resolution was in force; and
 - issue Shares in pursuance of any Instruments made or granted by the directors while this (ii) Resolution was in force or such additional Instruments in (b)(i) above,

provided that:

- the aggregate number of Shares to be issued pursuant to this Resolution (including Shares to be issued in pursuance of Instruments made or granted pursuant to this Resolution) does not exceed fifty per cent (50%) of the total number of issued Shares (excluding treasury shares and subsidiary holdings, if any) at the time of the passing of this Resolution (as calculated in accordance with sub-paragraph (2) below), of which the aggregate number of Shares issued other than on a pro rata basis to existing shareholders (including Shares to be issued in pursuance of Instruments made or granted pursuant to this Resolution) does not exceed twenty per cent (20%) of the Company's total number of issued Shares (excluding treasury shares and subsidiary holdings, if any) (as calculated in accordance with sub-paragraph (2) below); and
- (subject to such manner of calculation as may be prescribed by the SGX-ST) for the purpose of (2)determining the aggregate number of Shares that may be issued under sub-paragraph (1) above, the total number of issued Shares (excluding treasury shares and subsidiary holdings, if any) shall be calculated based on the total number of issued Shares (excluding treasury shares and subsidiary holdings, if any) at the time of the passing of this Resolution, after adjusting for:
 - new Shares arising from the conversion or exercise of convertible securities; (a)
 - (b) new Shares arising from exercising share options or vesting of share awards, provided the options or awards were granted in compliance with Part VIII of Chapter 8 of the SGX-ST Listing Manual; and
 - any subsequent bonus issue, consolidation or subdivision of Shares;

Adjustments in accordance with sub-paragraph (2)(a) or sub-paragraph (2)(b) above are only to be made in respect of new shares arising from convertible securities, share options or share awards which were issued and outstanding or subsisting at the time of the passing of this Resolution.

- (3)in exercising the authority conferred by this Resolution, the Company shall comply with the provisions of the listing rules of the SGX-ST for the time being in force (unless such compliance has been waived by the SGX-ST) and the Constitution for the time being of the Company; and
- (4)(unless revoked or varied by the Company in general meeting) the authority conferred by this Resolution shall continue in force until the conclusion of the next annual general meeting of the Company or the date by which the next annual general meeting of the Company is required by law to be held, whichever is the earlier." [See Explanatory Note (iv)] (Resolution 8)

By Order of the Board

Sally Yap Mei Yen Company Secretary

Singapore, 5 April 2023

EXPLANATORY NOTES:

- Resolution 2 Mr Billy Neo Kian Wee will, upon re-election as a Director of the Company, remain as (i) Executive Director of the Company. He is considered an Executive and Non-Independent Director. Detailed information of Mr Billy Neo Kian Wee can be found under the "Board of Directors" and "Disclosure of Information on Directors Seeking Re-election" sections of the Company's Annual Report.
- Resolution 3 Mr Low Peng Kit will, upon re-election as a Director of the Company, remain as the Chairman of Nominating Committee, a member of the Audit and Risk Committee and Remuneration Committee. He is considered to be Independent pursuant to Rule 704(8) of the Listing Rule of SGX-ST. Mr Low Peng Kit is the Independent Director. There are no relationships (including immediate family relationships) between Mr Low Peng Kit and the other Directors of the Company, the Company, its related corporations, its substantial shareholders or its officers, which may affect his independence. Detailed information of Mr Low Peng Kit can be found under the "Board of Directors" and "Disclosure of Information on Directors Seeking Re-election" sections of the Company's Annual Report.
- Resolution 4 Mr Li Suet Man will, upon re-election as a Director of the Company, remain as Member of (iii) the Audit and Risk Committee, Remuneration Committee and Nominating Committee. He is considered to be Independent pursuant to Rule 704(8) of the Listing Rule of SGX-ST. Mr Li Suet Man is the Independent Director. There are no relationships (including immediate family relationships) between Mr Li Suet Man and the other Directors of the Company, the Company, its related corporations, its substantial shareholders or its officers, which may affect his independence. Detailed information of Mr Li Suet Man can be found under the "Board of Directors" and "Disclosure of information on Directors Seeking Re-election" sections of the Company's Annual Report.
- (iv)Resolution 8 - if passed, will empower the Directors from the date of the above Meeting until the date of the next annual general meeting, to issue shares and convertible securities in the Company. The number of shares and convertible securities that the Directors may allot and issue under this Resolution would not exceed fifty per cent (50%) of the total number of issued shares (excluding treasury shares and subsidiary holdings, if any) of the Company at the time of the passing of this Resolution. For issue of shares and convertible securities (other than on a pro rata basis to all shareholders), the aggregate number of shares and convertible securities to be issued shall not exceed twenty per cent (20%) of the total number of issued shares (excluding treasury shares and subsidiary holdings, if any) of the Company.

NOTES:

- The Annual General Meeting (the "Meeting") will be held, in a wholly physical format, at 27 Sungei Kadut Street 1, Singapore 729335 on Friday, 28 April 2023 at 3.30 p.m., pursuant to the Covid-19 (Temporary Measures) (Alternative Arrangements for Meetings for Companies, Variable Capital Companies, Business Trusts, Unit Trusts and Debenture Holders) Order 2020. There will be no option for shareholders to participate virtually. This Notice of Meeting and the accompanying proxy form will be sent to members by electronic means via publication on the Company's website at https://www.lht.com.sg and the SGX website at https://www.sgx.com/securities/company-announcements. Printed copies of the Annual Report with this Notice of Meeting and the accompanying proxy form will also be sent to members via post.
- A Member (other than a Relevant Intermediary*) entitled to attend and vote at the Meeting is entitled to appoint not more than two (2) proxies to attend and vote in his/her stead. A proxy need not be a Member of the Company.
- A member who is a Relevant Intermediary entitled to attend and vote at the Meeting is entitled to appoint 3. more than two (2) proxies to attend and vote in his/her stead, but each proxy must be appointed to exercise the rights attached to a different share or shares held by such member. Where such member appoints more than two (2) proxies, the number and class of shares to be represented by each proxy must be stated.

An investor who buys shares using Central Provident Fund Investment Scheme ("CPF Investor") and/or Supplementary Retirement Scheme ("SRS Investor") (as may be applicable) may attend and cast his/her vote(s) at the Meeting in person. CPF and SRS Investors who are unable to attend the Meeting but would like to vote, may inform their CPF and/or SRS Approved Nominees to appoint the Chairman of the Meeting to act as their proxy, in which case, the CPF and SRS Investors shall be precluded from attending the Meeting. CPF and SRS investors who wish to appoint the Chairman of the Meeting as proxy to vote on their behalf at the Meeting, should approach their respective CPF Agent Banks or SRS Operators to submit their votes by 5.00 p.m. on 18 April 2023, being seven (7) working days prior to the date of this Meeting.

*"Relevant Intermediary" means:

- a banking corporation licensed under the Banking Act 1970 of Singapore, or a wholly-owned (a) subsidiary of such a banking corporation, whose business includes the provision of nominee services and who holds shares in that capacity;
- a person holding a capital markets services license to provide custodial services for securities under (b) the Securities and Futures Act 2001 of Singapore and who holds shares in that capacity; or
- the Central Provident Fund Board established by the Central Provident Fund Act 1953 of Singapore, in respect of shares purchased under the subsidiary legislation made under that Act providing for the making of investments from the contributions and interest standing to the credit of members of the Central Provident Fund, if the CPF Board holds those shares in the capacity of an intermediary pursuant to or in accordance with that subsidiary legislation.
- If a proxy is to be appointed, the instrument appointing a proxy must be deposited at the Registered Office of the Company at 27 Sungei Kadut Street 1, Singapore 729335 not less than seventy-two (72) hours before the time appointed for holding the Meeting.

NOTICE OF BOOKS CLOSURE AND DIVIDEND PAYMENT DATE

NOTICE IS HEREBY GIVEN that the Share Transfer Books and Register of Members of LHT Holdings Limited (the "Company") will be closed on 18 May 2023, for the preparation of dividend warrants for the first and final one-tier tax exempt dividend of S\$0.05 per ordinary share (the "Proposed Dividend") for the financial year ended 31 December 2022.

Duly completed and registrable transfers received by the Company's Share Registrar, B.A.C.S. Private Limited, at 77 Robinson Road, #06-03, Robinson 77, Singapore 068896 up to 5.00 p.m. on 17 May 2023 will be registered to determine members' entitlements to the Proposed Dividend.

Members whose Securities Accounts with The Central Depository (Pte) Ltd are credited with shares at 5.00 p.m. on 17 May 2023 will be entitled to the Proposed Dividend.

The Proposed Dividend, if approved by the members at the Annual General Meeting to be held on 28 April 2023, will be paid on 31 May 2023.

By Order of the Board

Sally Yap Mei Yen Company Secretary

Singapore, 5 April 2023

PERSONAL DATA PRIVACY

By submitting an instrument appointing a proxy(ies) and/or representative(s) to attend, speak and vote at the Meeting and/or any adjournment thereof, a member of the Company (i) consents to the collection, use and disclosure of the member's personal data by the Company (or its agents or service providers) for the purpose of the processing, administration and analysis by the Company (or its agents or service providers) of proxy(ies) and representatives appointed for the Meeting (including any adjournment thereof) and the preparation and compilation of the attendance lists, minutes and other documents relating to the Meeting (including any adjournment thereof), and in order for the Company (or its agents or service providers) to comply with any applicable laws, listing rules, regulations and/or guidelines (collectively, the "Purposes"), (ii) warrants that where the member discloses the personal data of the member's proxy(ies) and/or representative(s) to the Company (or its agents or service providers), the member has obtained the prior consent of such proxy(ies) and/or representative(s) for the collection, use and disclosure by the Company (or its agents or service providers) of the personal data of such proxy(ies) and/or representative(s) for the Purposes, and (iii) agrees that the member will indemnify the Company in respect of any penalties, liabilities, claims, demands, losses and damages as a result of the member's breach of warranty.

Mr Low Peng Kit, Mr Billy Neo Kian Wee (Billy Liang Jianwei) and Mr Li Suet Man are the Directors seeking re-election at the forthcoming Annual General Meeting of the Company to be convened on 28 April 2023 ("AGM") (collectively, the "Retiring Directors" and each a "Retiring Director").

Pursuant to Rule 720(6) of the Listing Manual of the SGX-ST, the following is the information relating to the Retiring Directors as set out in Appendix 7.4.1 to the Listing Manual of the SGX-ST:

	MR LOW PENG KIT	MR BILLY NEO KIAN WEE (BILLY LIANG JIANWEI)	MR LI SUET MAN
Date of Appointment	1 July 1999	24 February 2017	1 November 2019
Date of last re-appointment	29 April 2020	29 April 2020	29 April 2020
Age	74	49	62
Country of principal residence	Singapore	Singapore	Singapore
The Board's comments on this appointment (including rationale, selection criteria, and the search and nomination process)	The Board of Directors of the Company has considered, among others, the recommendation of the Nominating Committee ("NC") and has reviewed and considered the contribution and performance, attendance, preparedness, participation, candour and suitability of Mr Low Peng Kit for re-appointment as Non-Executive, Independent Director of the Company. The Board have reviewed and concluded that Mr Low Peng Kit possesses the experience, expertise, knowledge and skills to continue contribute towards the core competencies of the Board.	The Board of Directors of the Company has considered, among others, the recommendation of the NC and has reviewed and considered the past contribution and suitability of Mr Billy Neo Kian Wee for re-appointment as Executive Director of the Company. The Board have reviewed and concluded that Mr Billy Neo Kian Wee possesses the experience, expertise, knowledge and skills to continue contribute towards the existing businesses of the Group.	The Board of Directors of the Company has considered, among others, the recommendation of the NC and has reviewed and considered the past contribution and suitability of Mr Li Suet Man for re-appointment as Non-Executive, Independent Director of the Company. The Board have reviewed and concluded that Mr Li Suet Man possesses the experience, expertise, knowledge and skills to continue contribute towards the existing businesses of the Group.
Whether appointment is executive, and if so, the area of responsibility	Non-Executive	Mr Billy Neo Kian Wee is a member of the Board, and the Executive Directors of subsidiary companies including, Kim Hiap Lee Co (Pte) Ltd, LHT Marketing Pte Ltd, LHT Ecotech Resources Pte.Ltd, LHT Ecotech Resources (Tianjin) Co., Ltd. and LHT ECR Packaging (Vietnam) Company Limited.	Non-Executive
Job Title (e.g.) Lead ID, AC Chairman, AC Member etc.)	Non-Executive, Independent Director	Executive Director	Non-Executive, Independent Director
	Chairman of Nominating Committee and Member of Audit and Risk Committee, and Remuneration Committee.		Member of Audit and Risk Committee, Remuneration Committee and Nominating Committee.
Professional qualifications	Diploma in Management Studies	Bachelor of Business (Management) from Royal Melbourne Institute of Technologies Diploma in Management Studies from Singapore Institute of Management	Master of Science and Executive Master of Science in Finance from The Bernard M. Baruch College, City University of New York Member of Beta Gamma Sigma

MR LOW PENG KIT	MR BILLY NEO KIAN WEE (BILLY LIANG JIANWEI)	MR LI SUET MAN
1. June 1983 to Present - Managing Director of Little Red Dot Bakery Pte Ltd 2. January 2012 to Present - Executive Director of One 69 Pte Ltd 3. January 2011 to Present - Executive Director of First Medical Centre Pte Ltd 4. January 2011 to Present - First Medical Centre (Yishun) Pte Ltd 5. August 2018 to Present - Shang Teng Construction Pte Ltd	1. January 2004 to January 2012 - Manager of Overseas Market Development of LHT Holdings Limited 2. January 2012 to Present - General Manager of LHT Ecotech Resources (Tianjin) Co., Ltd 3. February 2017 to Present - Executive Director of LHT Holdings Limited	April 2005 to Present – Chief Executive Officer of Feoso Oil (Singapore) Pte Ltd
Direct Interest: 3,750 Shares	Direct Interest: 856,000 Shares Deemed interest: 4,839,260	Nil
No	Son of Estate of Mr Neo Koon Boon, a substantial shareholder of the Company.	No
No	No	No
Yes	Yes	Yes
Director of SME Winners Pte Ltd from 2013 to 2018	Nil	 CEO, Feoso Oil (Singapore) Pte Ltd Non-Executive Director, The Trading Room Enterprise Pte Ltd Non-Executive Director, Club Chinois Pte Ltd Non-Executive Director, Chinois Pte Ltd Non-Executive Director, Far East Oil Terminal One Sdn Bhd Non-Executive Director, LSO Oceanrina Development (S) Pte Ltd Non-Executive Director,
	1. June 1983 to Present - Managing Director of Little Red Dot Bakery Pte Ltd 2. January 2012 to Present - Executive Director of One 69 Pte Ltd 3. January 2011 to Present - Executive Director of First Medical Centre Pte Ltd 4. January 2011 to Present - First Medical Centre (Yishun) Pte Ltd 5. August 2018 to Present - Shang Teng Construction Pte Ltd Direct Interest: 3,750 Shares No No Yes Director of SME Winners Pte	1. June 1983 to Present - Managing Director of Little Red Dot Bakery Pte Ltd 2. January 2012 to Present - Executive Director of One 69 Pte Ltd 3. January 2011 to Present - Executive Director of First Medical Centre Pte Ltd 4. January 2011 to Present - First Medical Centre (Yishun) Pte Ltd 5. August 2018 to Present - Shang Teng Construction Pte Ltd Direct Interest: 3,750 Shares No Son of Estate of Mr Neo Koon Boon, a substantial shareholder of the Company. No No No No No No No Director of SME Winners Pte Nil

		MR LOW PENG KIT	MR BILLY NEO KIAN WEE (BILLY LIANG JIANWEI)	MR LI SUET MAN
Pre	esent	June 1983 to Present – Managing Director of Little Red Dot Bakery Pte Ltd	Nil	Alternate Directo and CEO, Feoso O (Singapore) Pte Ltd Alternate Director, Feoso
		January 2012 to Present – Executive Director of One 69 Pte Ltd		(Singapore) Pte Ltd 3. Alternate Director, Feosi Investment (Singapore Pte Ltd
		January 2011 to Present – Executive Director of First Medical Centre Pte Ltd		Non-Executive Director The Trading Roor Enterprise Pte Ltd Non-Executive Director
		January 2011 to Present – First Medical Centre (Yishun) Pte Ltd		Club Chinois Pte Ltd 6. Non-Executive Director Chinois Pte Ltd 7. Non-Executive Director
		August 2018 to Present – Shang Teng Construction Pte Ltd		Fiyala Pte Ltd 8. Non-Executive Director Synectix Pte Ltd 9. Non-Executive Director Longrunn Pte Ltd 10. Non-Executive Director Far East Oil Termina One Sdn Bhd
ch	sclose the following matters co ief operating officer, general m I details must be given.			
١٠	Whether at any time during the	No	No	No
1)	last 10 years, an application or petition under any bankruptcy law of any jurisdiction was filed against him or against a partnership of which he was a partner at the time when he was a partner or any time within 2 years from the date he ceased to be a partner?			
	last 10 years, an application or petition under any bankruptcy law of any jurisdiction was filed against him or against a partnership of which he was a partner at the time when he was a partner or any time within 2 years from the date he ceased	No	No	No
	last 10 years, an application or petition under any bankruptcy law of any jurisdiction was filed against him or against a partnership of which he was a partner at the time when he was a partner or any time within 2 years from the date he ceased to be a partner? Whether at any time during the last 10 years, an application or a petition under any law of any jurisdiction was filed against an entity (not being a partnership) of which he was a director or an equivalent person or a key executive, at the time when he was a director or an equivalent person or a key executive of			
	last 10 years, an application or petition under any bankruptcy law of any jurisdiction was filed against him or against a partnership of which he was a partner at the time when he was a partner or any time within 2 years from the date he ceased to be a partner? Whether at any time during the last 10 years, an application or a petition under any law of any jurisdiction was filed against an entity (not being a partnership) of which he was a director or an equivalent person or a key executive, at the time when he was a director or an equivalent person or a key executive of that entity or at any time within 2 years from the date he ceased to be a director or an equivalent person or a key executive of			
	last 10 years, an application or petition under any bankruptcy law of any jurisdiction was filed against him or against a partnership of which he was a partner at the time when he was a partner at the time when he was a partner or any time within 2 years from the date he ceased to be a partner? Whether at any time during the last 10 years, an application or a petition under any law of any jurisdiction was filed against an entity (not being a partnership) of which he was a director or an equivalent person or a key executive, at the time when he was a director or an equivalent person or a key executive of that entity or at any time within 2 years from the date he ceased to be a director or an equivalent			

		MR LOW PENG KIT	MR BILLY NEO KIAN WEE (BILLY LIANG JIANWEI)	MR LI SUET MAN
d)	Whether he has ever been convicted of any offence, in Singapore or elsewhere, involving fraud of dishonesty which is punishable with imprisonment, or has been the subject of any criminal proceedings (including any pending criminal proceedings of which he is aware) for such purpose?	No	No	No
e)	Whether he has ever been convicted of any offence, in Singapore or elsewhere, involving a breach of any law or regulatory requirement that relates to the securities or futures industry in Singapore or elsewhere, or has been the subject of any criminal proceedings (including any pending criminal proceedings of which he is aware) for such breach?	No	No	No
f)	Whether at any time during the last 10 years, judgement has been entered against him in any civil proceedings in Singapore or elsewhere involving a breach of any law of regulatory requirement that relates to the securities or futures industry in Singapore or elsewhere, or a finding of fraud, misrepresentation or dishonesty on his part, or he has been the subject of any civil proceedings (including any pending civil proceedings of which he is aware) involving an allegation of fraud, misrepresentation of dishonesty on his part?	No	No	No
g)	Whether he has ever been convicted in Singapore or elsewhere of any offence in connection with the formation or management of any entity or business trust?	No	No	No
h)	Whether he has ever been disqualified from acting as a director or an equivalent person of any entity (including the trustee of a business trust), or from taking part directly or indirectly in the management of any entity or business trust?	No	No	No

Ī		MR LOW PENG KIT	MR BILLY NEO KIAN WEE (BILLY LIANG JIANWEI)	MR LI SUET MAN
i)	Whether he has ever been the subject of any order, judgment or ruling of any court, tribunal or governmental body, permanently or temporarily enjoining him from engaging in any type of business practice or activity?	No	No	No
j)	Whether he has ever, to his knowledge, been concerned with the management or conduct, in Singapore or elsewhere, of the affairs of:-	No	No	No
	i. any corporation which has been investigated for a breach of any law or regulatory requirement governing corporations in Singapore or elsewhere; or			
	ii. any entity (not being a corporation) which has been investigated for a breach of any law or regulatory requirement governing such entities in Singapore or elsewhere; or			
	iii. any business trust which has been investigated for a breach of any law or regulatory requirement governing business trusts in Singapore or elsewhere; or			
	iv. any entity or business trust which has been investigated for a breach of any law or regulatory requirement that relates to the securities or futures industry in Singapore or elsewhere			
	in connection with any matter occurring or arising during that period when he was so concerned with the entity or business trust?			
k)	Whether he has been the subject of any current or past investigation or disciplinary proceedings, or has been reprimanded or issued any warning, by the Monetary Authority of Singapore or any other regulatory authority, exchange, professional body or government agency, whether in Singapore or elsewhere?	No	No	No



LHT HOLDINGS LIMITED

Company Registration No. 198003094E (Incorporated in the Republic of Singapore)

PROXY FORM

(Please see notes overleaf before completing this Form)

IMPORTANT

- 1. The Annual General Meeting will be held, in a wholly physical format, at 27 Sungei Kadut Street 1, Singapore 729335 on Friday, 28 April 2023 at 3.30 p.m., pursuant to the Covid-19 (Temporary Measures) (Alternative Arrangements for Meetings for Companies, Variable Capital Companies, Business Trusts, Unit Trusts and Debenture Holders) Order 2020. There will be no option for shareholders to participate virtually. This Notice of Meeting and the accompanying proxy form will be sent to members by electronic means via publication on the Company's website at https://www.lht.com.sg and the SGX website at https://www.lht.com.sg and the SGX website at https://www.lht.com.sg and the Notice of Meeting and accompanying with this proxy form will also be sent to members via post.
- 2. A relevant intermediary may appoint more than two (2) proxies to attend the Annual General Meeting and vote (please see Note 3 for the definition of "relevant intermediary")
- 3. For investors who have used their CPF or SRS monies to buy shares in the Company, this Annual Report is forwarded to them at the request of their CPF or SRS Approved Nominees and is sent solely for information only.
- 4. This Proxy Form is not valid for use by CPF or SRS Investors and shall be ineffective for all intents and purposes if used or purported to be used by them. CPF and SRS investors who wish to appoint the Chairman of the Meeting as proxy to vote on their behalf at the Meeting, should approach their respective CPF Agent Banks or SRS Operators to submit their votes by 5.00 p.m. on 18 April 2023, being seven (7) working days prior to the date of this Meeting.

I/We,	We,NRIC/Passport/Co. Registration No						
of	a member/members of LHT HOLDINGS LIN	MITED (the "Company"	horoby appoint:	,	(Address		
Nam		NRIC/Passport Number		Proportion of Shareholdings (%)			
Addr	ess						
land/c	or (delete as appropriate)						
Nam	е	NRIC/Passport Number		Proportion of Shareholdings (%)			
Addr	ess						
hereu discre	direct my/our proxy/proxies to vote for or nder. If no specific direction as to voting is etion, as he/they will on any other matter aris	given, the proxy/proxi sing at the AGM and/o	es may vote or al	ostain from nent thereo	n voting at his/he of.		
No.		Resolutions relating to: doption of Directors' Statement, Auditors' Report and Audited		Agains	t Abstain		
	Financial Statements for the year ended 31						
2	Re-election of Mr Billy Neo Kian Wee as a I	any					
3	Re-election of Mr Low Peng Kit as a Direct						
4	Re-election of Mr Li Suet Man as a Director						
5	Approval of first and final one-tier tax exempt dividend of S\$0.05 per ordinary share						
6	Approval of Directors' fees amounting to S\$196,000						
7	Re-appointment of Messrs BDO LLP as Au						
8	Authority to allot and issue new shares						
Notes provid	s: If you wish to exercise all your vote "For" ded. Alternatively, please indicate the numbe	, "Against" or "Absta er of votes "For", "Aga	in", please indicat inst" or "Abstain"	e with a [• for each re	/] within the box solution.		
Dated	d this day of 2023	3 _					
	Total Number of Sha			No. of Shares			
		(a) Depository Reg	gister			

(b) Register of Members



Affix Postage Stamp

The Company Secretary LHT HOLDINGS LIMITED

27 Sungei Kadut Street 1 Singapore 729335

2nd fold

Notes:

- 1. Please insert the total number of Shares held by you. If you have Shares entered against your name in the Depository Register (as defined in Section 81SF of the Securities and Futures Act 2001 of Singapore), you should insert that number of Shares. If you have Shares registered in your name in the Register of Members, you should insert that number of Shares. If no number is inserted, the instrument appointing a proxy or proxies shall be deemed to relate to all the Shares held by you.
- 2. A Member of the Company (other than a Relevant Intermediary*) entitled to attend and vote at the AGM of the Company is entitled to appoint not more than two proxies to attend and vote in his stead. A proxy need not be a Member of the Company.
- 3. A member who is a Relevant Intermediary entitled to attend and vote at the AGM is entitled to appoint more than two (2) proxies to attend and vote in his/her stead, but each proxy must be appointed to exercise the rights attached to a different share or shares held by such member. Where such member appoints more than two (2) proxies, the number and class of shares to be represented by each proxy must be stated.
 - * "Relevant Intermediary" means:
 - (a) a banking corporation licensed under the Banking Act 1970 of Singapore or a wholly-owned subsidiary of such a banking corporation, whose business includes the provision of nominee services and who holds shares in that capacity;
 - (b) a person holding a capital markets services license to provide custodial services for securities under the Securities and Futures Act 2001 of Singapore and who holds shares in that capacity; or
 - (c) the Central Provident Fund Board established by the Central Provident Fund Act 1953 of Singapore, in respect of shares purchased under the subsidiary legislation made under that Act providing for the making of investments from the contributions and interest standing to the credit of members of the Central Provident Fund, if the CPF Board holds those shares in the capacity of an intermediary pursuant to or in accordance with that subsidiary legislation.
- 4. Where a Member appoints more than one proxy, he shall specify the proportion of his shareholding to be represented by each proxy. If no such proportion or number is specified the first named proxy may be treated as representing 100% of the shareholding and any second named proxy as an alternate to the first named.
- 5. The instrument appointing a proxy or proxies must be deposited at the registered office of the Company at 27 Sungei Kadut Street 1, Singapore 729335 not less than seventy-two (72) hours before the time appointed for the AGM.
- 6. The instrument appointing a proxy or proxies must be under the hand of the appointor or of his/her attorney duly authorised in writing. Where the instrument appointing a proxy or proxies is executed by a corporation, it must be executed either under its common seal or under the hand of its attorney or duly authorised officer, failing which the instrument of proxy may be treated as invalid. The dispensation of the use of common seal pursuant to the Companies Act 1967 of Singapore is applicable at this AGM.
- A corporation which is a Member may by resolution of its directors or other governing body authorise such person as it thinks fit to act as its representative at the AGM, in accordance with Section 179 of the Companies Act 1967 of Singapore.

3rd fold

General:

The Company shall be entitled to reject the instrument appointing a proxy or proxies if it is incomplete, improperly completed, illegible or where the true intentions of the appointor are not ascertainable from the instructions of the appointor specified in the instrument appointing a proxy or proxies. In addition, in the case of shares entered in the Depository Register, the Company may reject any instrument appointing a proxy or proxies lodged or submitted if the member, being the appointor, is not shown to have shares entered against his/her name in the Depository Register as at seventy-two (72) hours before the time appointed for holding the AGM, as certified by The Central Depository (Pte) Limited to the Company.

PERSONAL DATA PRIVACY

By submitting an instrument appointing a proxy(ies) and/or representative(s), the member accepts and agrees to the personal data privacy terms set out in the Notice of AGM dated 5 April 2023.





LHT HOLDINGS LIMITED

(COMPANY REGISTRATION NUMBER: 198003094E)

27 Sungei Kadut Street 1, Singapore 729335

(65) 6269 7890

(65) 6367 4907

http://www.lht.com.sg

http://www.technicalwood.com.sg

http://www.ecrpallet.com

http://www.ippcpallet.com

http://www.greenflo.com

http://www.gpac.com.sg

http://www.woodybiofuel.com



enquiry@lht.com.sg